

Join us for an all-new Friday night experience featuring live music, food, drinks and prizes.



Friday, March 18 @ 7 - 10:30 p.m.

REGISTRATION FOR THIS EVENT IS REQUIRED.
See page 69 for more details.

Discover What's NEW this Year:

- Hinman's Night Out: Dancing in the Dome
- Total Health Connection Pavilion located in the Exhibit Hall
- "Mini-Residencies" with in-depth courses on geriatrics, pediatrics and cone beam anatomy
- Keynote Session Featuring Captain Richard Phillips
- Courses ranging from one hour to three days and everything in between
- More than 20 speakers NEW to Hinman
- S.I.L.V.E.R. course "Strategies to Implement that Lead to a Valuable Enjoyable Retirement"

Did You Know?

The Hinman Dental Meeting is produced by a non-profit society of more than 800 Atlanta dentists called the Hinman Dental Society.

These members volunteer to serve at the Meeting, answering your questions at the Hinman Information Booths, greeting you at the course room door and providing you with badges and tickets at Registration, among other services.

As a result, you, the attendees receive world-class CE served with Southern hospitality. The proceeds of the Meeting provide scholarships for dental, assisting, hygiene and lab tech students who are able to **DISCOVER THE DIFFERENCE**. We look forward to having you with us!



BE FULLY INFORMED:

DOWNLOAD THE 2016 HINMAN MOBILE APP

CE VERIFICATION
COURSE HANDOUTS
SPEAKER INFORMATION
ROOM LOCATIONS
EXHIBITOR LIST & FLOOR PLANS
SHOW SPECIALS
ATLANTA ATTRACTIONS

& more information to come



Thomas P. Hinman Dental Meeting







hinmandental



Hinman Dental Meeting

TABLE OF CONTENTS

Alumni Receptions & Concurrent Meetings	86
Atlanta Attractions	66
Cancellations	. 83, 89
Car Rental	84
Career Connections	77
Continuing Education Credit	83
Course Recordings	3
CPR Re-Certification	33
CRDTS	. 63, 65
DAF Seminars (formerly ADAA Seminars)	. 35, 54
DANB Forum	22
Exhibits Info	. 78-81
Frequently Asked Questions	89
Friday Courses	. 26-51
G.O.L.D	28
Guest Policy	83
Hinman's Big Raffle	6
Hinman's Night Out: Dancing in the Dome	69
Hotel Information	. 84-85
Keynote Session	67
Lab Tech Day	61
Map of Downtown Atlanta	85
MARTA	84
Parking	84
Prizes	. 67, 69
Registration	82
Saturday Courses	. 52-65
Shuttle Buses	84
S.I.L.V.E.R	61
Speaker Bios	. 72-76
Special Events	
Table Clinics	78
Thursday Courses	
Total Health Connection	5

HINMAN OL WELCOME

MINI-RESIDENCY: GERIATRICS

Geriatric patients are on the increase as the baby boomer generation ages and people are living longer. As a practicing dentist, you are treating more and more older patients with their unique set of challenges. This geriatric mini-residency will



give you the tools to be more proficient at treating the older, more challenging dental patient. The residency consists of five courses over a three-day period. On Saturday, three experts in the field of geriatric dentistry, Drs. Huffines, Gibson and Niessen, will hold a panel discussion that will help answer your questions about this growing field. You can take each course separately or if you choose to sign up for the three-day "mini-residency," the fee will be discounted.

So be sure to sign up for the entire residency! These set of skills will definitely help your practice successfully treat the geriatric patient.

Register for Track 600, which includes all four courses Th202, Th203, Fr236, Fr237 and Sa365 - Dentists \$240, All others \$150

Thursday, March 17

8 - 11 a.m. | Dr. Gretchen Gibson

Evidence-Based Prevention for High Risk Adults

12 – 3 p.m. | Dr. Randy F. Huffines

Root Caries: Proven Techniques for Frustrating Situations

See page 13 for more information.

Friday, March 18

9:30 a.m. - 12:30 p.m. | Dr. Gretchen Gibson

Reducing the Stress in Treatment Planning for Seniors

1:30 – 4:30 p.m. | Dr. Randy Huffines

Prosthodontic Pearls

See page 30 for more information.

Saturday, March 19

9 a.m. – 12 p.m.

A Panel Discussion with Drs. Gretchen Gibson, Randy Huffines and Linda Niessen

See page 60 for more information.

MINI-RESIDENCY: CONE BEAM TECHNOLOGY AND ANATOMY

Friday, March 18



Basic Principles of Cone Beam CT: "It's NOT Brain Surgery!" 8:30 - 11:30 a.m.

Cone Beam CT: "More than 50 Shades of Gray!" 1 - 4 p.m.

See page 30 for more information.

Saturday, March 19

Cone Beam Anatomy: Let's Review What You May be Missing 8:30 – 11:30 a.m.

12:30 – 3:30 p.m. (Repeat)

See page 54 for more information.

LAB TECH DAY

Saturday, March 19

8:30 – 10 a.m.



Mr. Thomas Sing

Layers of Creation - The Art Behind the Smile

10 - 11:30 a.m.



Mr. Arian Deutsch

Secrets of Solving Modern Implant Dilemmas -With an Old School Concept

1 - 2:30 p.m.



Mr. Mike Dominguez

The New Normal for Accuracy-Guided Surgery and **Restorative Challenges**

2:30 - 4 p.m.



Mr. Jungo Endo

Implant Restorations with Gingival Porcelain Designed with Nature in Balance

See page 61 for more information.

MINI-RESIDENCY: PEDIATRIC ORAL HEALTHCARE

TWO-DAY COURSE

A Pediatric Oral Health Conference – The Importance of Early Intervention and Interdisciplinary Collaboration

🔊 Drs. Melinda B. Clark, Gregory Psaltis, David Rothman & J.C. Shirley (Conference Moderator)

Friday, March 18

8 a.m. Welcome

8:15 – 9 a.m.

Pediatric Dentistry – Introduction

9 - 9:45 a.m.

Exam, Diagnosis and Treatment Planning for Infants and Children

9:45 - 10 a.m. **Break**

10 - 10:45 a.m.

A Little Prevention Goes a Long Way!

10:45 - 11:30 a.m.

Behavior Guidance in Children

11:30 a.m. – 1 p.m.

Lunch (included in course fee)

1 – 1:45 p.m.

Management of Dental Caries – Options and Treatment Planning

1:45 - 2:30 p.m.

Guidance of the Developing Dentition:Space Maintenance/ Interceptive Orthodontics

2:30 - 2:45 p.m. **Break**

2:45 - 4 p.m.

Diagnosing and Assessing Medical Emergencies in Children

4 - 4:30 p.m.

Wrap-up and Panel Discussion

See page 29 for more information.



Saturday, March 19

8 a.m. Welcome/Introduction

8:15 - 9:45 a.m.

Improving Oral Health for Children – Early Intervention, Risk Assessment and the Role of the Pediatrician in Improving Oral Health

9:45 - 10 a.m. **Break**

10 - 11:30 a.m.

Providing Oral Healthcare for Children with Special Healthcare Needs Using the Physician/ Dentist Team Cases – A Panel Discussion

11:30 – 12:30 p.m. Wrap-up and Panel Discussion

See page 57 for more information.




RECORDINGS

2016 THOMAS P. HINMAN DENTAL MEETING

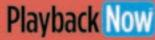
Pre-Order Hinman Recordings with Registration and Save \$200

BONUS! RECEIVE FREE ON-LINE ACCESS TO THE 2015 HINMAN RECORDINGS



Register today to qualify for free access to the 2015 Playback Hinman Season Pass:

- Register for the 2016 Hinman Dental Meeting at www.hinman.org
- Pre-Order the 2016 Playback Hinman Recordings
- Bonus Offer expires on February 18– Register Today!






Every Recorded Session on a USB Flash Drive

HINMAN'S BIG RAFFLE

RAISING MONEY FOR SCHOLARSHIPS & GIVING AWAY GREAT PRIZES



This year, you have an opportunity to give back to your profession like never before at Hinman, and you could win big! Hinman is sponsoring a raffle and all proceeds will be used by the Hinman Trustees to fund dental scholarships. Tickets can be purchased during the registration process (for Georgia residents) or on-site.

The drawing will be held Saturday, March 19 at 11:30 a.m. on-site in front of the registration area. Ticket holders need not be present to win. Please review all terms and conditions on the Hinman website.

Tickets are \$30 for 1 ticket, \$80 for 3 tickets or \$120 for 5 tickets

GREAT PRIZES

Grand Prize . . . Cash prize of 50% of the net proceeds earned from ticket sales

2nd Prize \$2,000 Ritz-Carlton Gift Card 3rd Prize \$1,000 Home Depot Gift Card

Last year's grand prize total was \$5,4061

ABBREVIATED TERMS & CONDITIONS: Participants must be age eighteen (18) or older. Tickets are non-refundable. No portion of the ticket is tax deductible for federal or state income tax purposes. Full terms and conditions can be found at hinman.org/raffle.



Come be part of Hinman's Total Health Connection.

With your overall health in mind, we have created a program that focuses on the health and science of the entire body, emphasizing the relationship between oral and systemic health.

To complete your educational experience at Hinman, look for the Total Health Connection logo which designates the courses that have a dental and systemic health connection!

Visit the Pavilion on the exhibit floor located at the back of the 1700 aisle next to the Table Clinics where you can:

- Earn CE each day
- Enjoy healthy snacks
- Receive a free health screening
- Visit with health-related exhibitors
- Enter to win a \$50 gas card each day

Your Total Health Connection begins at Hinman 2016
DISCOVER the DIFFERENCE



Keynote Session with Captain Richard Phillips	5:30 – 7:30 p.m.
Technical Exhibits:	
+H all Open	9 a.m. – 5 p.m.
•Mes sages to the Military	
Table Clinics	10 a.m. – 1 p.m. &
	0 Fnm

THURSDAY COURSES AND SPEAKER BY SUBJECT

SUBJECT	SPEAKER	PAGE	SUBJECT	SPEAKER	PAGE
Anatomy	Blanton pm	24	OSHA	Kay am	17
Botox/Dermal Filler	Malcmacher am/pm	8-9	Pain Management	Gremillion am	17
Cariology	Caperila/Viola am	15	T dill Maria gornone	Okeson pm	18
Carrology	Novy pm	24		Viola pm	19
Cosmetic/Esthetic Dentistry	Brady pm	10	Pediatric Dentistry	Rothman pm	11
COSTTICUO ESTRICTO DETITISTI Y	Heymann am	14	r calatile bention y	Psaltis pm	23
	Priest am	15	Periodontics	Silverstein am	10
	Christensen pm	17	i chodontics	Donley am/pm	14, 12
	Clark pm	17		Allen pm	14, 12
		17		Braswell pm	18
Double Assisting	Cranham pm		Discussion of a mil	'	
Dental Assisting	DANB am/pm	22	Pharmacology	Huffines am	14
Danteman	Blake pm	24		Crossley am	16
Dentures	Turbyfill am	16		Viola pm	19
	Folse am/pm	20, 11	Photography	Young pm	24
Diagnosis/Treatment Planning		16	Practice Management	Kerr am	13
	Gonzales pm	19		Blair am	16
Digital Dentistry/CAD-CAM	Higginbottom am	16		Englehardt-Nash am/pm	21, 19
	Flucke am	21		Anderson am	21
	Kachalia am	21	Practice Transitions	Jordan am	22
Embezzlement/Fraud	Little am	22	Prosthodontics	Sharifi am/pm	10
Endodontics	Beach am	21		Christensen am	14
Equipment Maintenance	am/pm	10		Turbyfill am	16
Forensic Dentistry	Wood pm	23	Radiology	Graham am	10
Geriatrics	Gibson am	13		Miles pm	23
	Huffines pm	13	Restorative Dentistry	Geissberger pm	11
	Niessen am	15		Brady am	14
Health and Wellness	Donley am	14		McDonald am/pm	15, 11
	Smith am/pm	16, 25		Cranham pm	17
	Davis am	22		Braun pm	25
Hygiene	Raposa am	10	Sleep Medicine	Spencer am/pm	20, 11
70 * *	Donley pm	12	Special Needs	Raposa pm	25
	Graham pm	12	Technology	Phillips am	13
	Murphy pm	19		Flucke am	21
Implant Dentistry	Higginbottom am	16	Temporaries	Kleive pm	12
Infection Control	Molinari/Dewhirst pm	18	TMD/TMJ	Okeson am/pm	15, 18
Insurance	Blair am	16	TIVID/ TIVIS	Gremillion am	17
Laser Dentistry	Cardoza am/pm	15, 12	Total Health Connection	Donley am	14
Laser Dentistry	Braswell pm	13, 12		Christensen am	14
Markating/Social Madia			TOTAL	Huffines am	
Marketing/Social Media	Englehardt-Nash am/pm Anderson am	21, 19	HEALTH		14
		21		Caperilla/Viola am	15
	Phillips pm	24		Niessen am	15
Materials/Techniques	Geissberger pm	11		Bregman am	16
	Brady am	14		Crossley pm	16
	Priest am	15		Smith am	16
	Christensen pm	17		Braswell pm	18
	Heymann pm	18		Dewhirst/Molinari pm	18
Mini-implants	Choi pm	11		Daley am	20
Nutrition	Smith pm	25		Johnson am/pm	20
Occlusion	Cranham am	14		Davis am	22
Oral Pathology	Bregman am	16		Shamardi am	22
	Svirsky am	23		Silverstein pm	24
Oral Surgery	Edwab am/pm	9		Smith pm	25
Orthodontics	Invisalign am/pm	9, 12		Spolarich pm	25
	Warshawsky am/pm	21, 12	Women's Health	Gonzales am	20
	•			Niessen pm	23

Botox and Dermal Filler Training Level I Course

TWO-DAY COURSE

16 HOURS

Dr. Louis Malcmacher

Course Th100 8 a.m – 5 p.m (one hour lunch break)

Continues on Friday from 8 a.m. – 5 p.m.

D H A

Fees:

Dentists: \$2,997 (Any Dentist who registers for this course must pay Dentist fee – will not be considered staff or team member)

Staff/Team: \$790

Additional Charges: Paid during the course

Botox 100 vial: \$575 each (price subject to change)

Xeomin 100 vial: \$460 each (price subject to change)

Juvederm Ultra XC: \$290 each (price subject to change)

Juvederm Ultra Plus XC: \$320 each (price subject to change)



The American Academy of Facial Esthetics (www.facialesthetics.org) will contact attendees prior to the course with pre-course information on choosing a model patient and other pertinent items. Paid attendees may participate in all 16 hours of the course. Attendees who are participating as patients will be

allowed in the patient-treatment session only.

The American Academy of Facial Esthetics is proud to be the only anatomically-based training of non-surgical, minimally invasive, facial injectable program of its kind so that clinicians will feel confident in immediately integrating these services into their practice.

This course is recognized as a board-approved post-doctoral course by the Georgia Board of Dentistry.

(This statement also applies to courses Th000 & Fr000)



COURSE OBJECTIVES:

- Patient assessment and consultation for botulinum toxin (botox/dysport) and dermal fillers
- Indications and contraindications for these techniques
- Anatomy of the head, neck and in-depth instruction in the oral and maxillofacial structures including the neurophysiology, musculature and circulatory system
- Physiology and pharmacology of oral and maxillofacial injectable treatment
- Review of sterile technique as it relates to the use of injectable pharmacologic agents
- Safety and risk issues for botulinum toxin and dermal fillers injectable therapy
- Integrating botulinum neurotoxin and dermal filler therapy into therapeutic and esthetic treatment plans
- Botulinium toxin therapeutic treatment of migraines, TMJ syndrome, facial pain and bruxism cases
- Beautiful lip enhancement
- Volumizing the nasolabial folds, marionette lines, mentalis region and lifting up the corners of the mouth using anatomical landmarks
- Smoothing lip lines and eliminating vertical "smoker's" lines
- Best treatment techniques including anatomical muscle sites, muscle depths, proper preparation and dilution for the best oral and maxillofacial esthetic outcomes
- Knowledge of possible adverse reactions, how to avoid adverse reactions and management and treatment of possible complications
- Patient evaluation for best dentofacial esthetic and therapeutic outcomes
- Live patient hands-on training including diagnosis, treatment planning and proper dosing and delivery of botulinum neurotoxin (Botox, Dysport and Xeomin) and dermal fillers
- Proper fee structures for oral and maxillofacial injectable treatment
- Customizable office forms and informed consent needed to begin treating patients immediately

Botulinum Toxin for Best Therapeutic and Esthetic Outcomes OnDemand Training Module



ONE-DAY COURSE

Dr. Louis Malcmacher

Course Th101 8 a.m. - 5 p.m. (one hour lunch break)

D H A Fees:

Dentists: \$1,797 Staff/Team: \$390

Additional Charges Paid during the course Botox 100 vial: \$575 each (price subject to change) **Xeomin 100 vial: \$460 each** (price subject to change)

The American Academy of Facial Esthetics (www.facialesthetics.org) will contact attendees prior to the course with pre-course information on choosing a model patient and other pertinent items.

COURSE OBJECTIVES:

- Indications and contraindications for these techniques
- Anatomy of the head, neck and in depth instruction in the oral and maxillofacial structures including the neurophysiology, musculature and circulatory system
- Learn the physiology and pharmacology of oral and maxillo-facial injectable treatment

- Review of sterile technique as it relates to the use of injectable pharmacologic agents
- Safety and risk issues for botulinum toxin therapy
- Integrating botulinum neurotoxin into therapeutic and esthetic treatment plans
- Botulinium toxin therapeutic treatment of migraines, TMJ syndrome, facial pain and bruxism cases
- Learn the best treatment techniques including anatomical muscle sites, muscle depths, proper preparation and dilution for the best oral and maxillo-facial esthetic outcomes
- Knowledge of possible adverse reactions, how to avoid adverse reactions and management and treatment of possible complications
- Patient evaluation for best dento-facial esthetic and therapeutic outcomes
- Live patient hands-on training including diagnosis, treatment planning and proper dosing and delivery of botulinum neurotoxin (Xeomin, Dysport, Botox)
- Proper fee structures for oral and maxillo-facial injectable treatment
- All the customizable office forms and informed consent needed to begin treating patients immediately



Dr. Ben Miraglia Course Th102

8 a.m. - 12 p.m.

D H A OS

Dentist: \$1,895 (each dentist can bring up to 4 staff members) Staff/Team: \$49 (fee after comp allotment of 4) use Th102AA

Invisalign Fundamentals

Doctor Session: Designed for dentists, this exciting half-day course provides doctor's with the clinical and operational trainings necessary to treat a broad range of patients with Invisalign. This live course is divided into two separate sessions: one for doctors only and one for team members only. It is highly recommended that all key team members attend the Team Session program, especially, hygienists, assistants and treatment coordinators.

Team Session: Designed specifically for team members, this halfday course will be covering relevant case submission topics and practice hands-on experience. It is highly recommended that all key team members attend this program, especially, hygienists, assistants and treatment coordinators. This course features active and engaging instruction to foster efficient work flow and synergy for integrating Invisalign into the practice. All attendees will receive 4 CE hours.



Dr. Robert R. Edwab Course Th103 8 - 11 a.m. **Course Th104 12 – 3 p.m.** (Repeat)

Repeated on Friday (Fr144)

D

Fee: \$350

Hands-On Oral Surgery Workshop for the General Practitioner

This hands-on course will give participants the chance to broaden their scope of practice by making oral surgery more enjoyable and predictable. Fresh pig mandibles will be used for soft tissue surgery and suturing. Training will include the proper use of cowhorn and ash forceps and rongeurs for extractions, in addition to alveoplasty and root-removal techniques.

SUGGESTED AUDIENCE

DENTISTS D

HYGIENISTS ASSISTANTS STUDENTS

OS OFFICE STAFF



All Attendees







Ms. Karen A. Raposa Course Th105 8:30 – 11:30 a.m.

Repeated on Friday (Fr129)

D H ST Fee: \$145

Advanced Biofilm Management: The Power of Three!

Discover a new state-of-the-art biofilm management protocol that includes a clinically advanced combination of three powerful components: hand scaling, power scaling, and air polishing. This course will include a clinical data review on both supra- and subgingival air polishing and provide an overview of the technological and clinical differences between magnetorestrictive and piezoelectric scalers. An opportunity to use both types of power scaling devices will be provided.

Dr. Lee H. Silverstein Course Th106 8:30 – 11:30 a.m.

D A ST Fee: \$350

GUMS R US: Soft Tissue Grafting with ALLODERM

This is a user friendly, hands-on pig jaw course that will teach the participants when and how to graft using an acellular dermal matrix material, ALLODERM, for soft-tissue grafting. It will demonstrate how to graft to increase the zone of keratinized gingival tissue and how to perform a subepithelial connective tissue graft (SECTG), using ALLODERM. This will be a valuable course for the dental team that wants to learn gum grafting without having to take tissue from the palate.

Dr. Nader Sharifi Course Th107 8:30 a.m. – 3 p.m.

(Lunch break from 12 – 1 p.m.)

D LT ST Fee: \$350



All-On-Four: Converting the Failed Dentition to a Fixed Provisional

Is an immediate denture the only option for a failing dentition? NO! The immediate load of dental implants offer an alternative. In one day, a patient with a failing dentition can be edentulated, receive implants and a fixed bridge – eliminating the need for a denture. This hands-on workshop will teach you how to provide an option for your patients who don't want that denture. Specifically, you will learn how to identify the ideal patient for a conversion prosthesis, understand the immediate denture records appointment and complete a hands-on conversion of a complete denture to a fixed bridge. You will review and understand the All-On-Four concept of fixed bridges and fabricate an All-On-Four patient education model that you can take back to your office.

Preventive Equipment Maintenance
Course Th108 9:30 a.m. – 12:30 p.m.

Course Th109 1:30 – 4:30 p.m. (Repeat)

Repeated on Friday (Fr146 & Fr147) **All Attendees**

Fee: \$80

Service technicians from local dental supply companies will cover basic preventive maintenance and safety requirements for dental office equipment. Participants will learn how to properly maintain air compressors, vacuum systems, autoclaves, cavitrons, prophy jets, handpieces, X-ray processors and digital sensors. The presentation will also address how to change o-rings in a leaking air/water syringe and solve many other maintenance issues that crop up in every dental office.

Ms. Renee C. Graham Course Th110 9:30 a.m. – 12:30 p.m.

Repeated on Friday (Fr152)

D H A ST Fee: \$175

Aiming for Success: Radiographic Techniques

Advances in technology have had a significant impact in the field of dental radiography. This workshop will help you understand the basic principles of intraoral radiography and the modifications to these principles required by new technology. Use these techniques with your current technology, whether that is film or digital, to produce quality diagnostic images on the first exposure.

Dr. Lee Ann Brady Course Th111 12 - 3 p.m.

Repeated on Friday (Fr150)

D A LT ST Fee: \$325

Anterior Preparation Design

Highly skilled professionals like musicians and athletes spend the majority of their life practicing. Most of what we call "practice" is actually performance. When was the last time you picked up a typodont and a handpiece and practiced? The preps you learned in dental school may not be letting you get the best from today's materials. Use this hands-on workshop to practice the latest in anterior preparation design.

SUGGESTED AUDIENCE

Ъ В Н

D DENTISTS

H HYGIENISTS
A ASSISTANTS

ST STUDENTS
OS OFFICE STAFF

LT LABORATORY TECHNICIANS
SP SPOUSES

All Attendees





Dr. Gregory J. Folse Course Th112 12 – 3 p.m.

Repeated on Friday (Fr154)

D LT ST Fee: \$345

Difficult Denture Patients: Real-World Solutions Hands-On Workshop

This participatory course provides hands-on experience with modified impression and border-molding techniques, highly efficient and precise occlusal rim procedures (5-10 minutes chair time) and formulation of patient-specific occlusal schemes. Once applied, these unique treatment techniques will decrease treatment and chair time, decrease adjustment rates and increase denture success in your practice.

Note: Course Th300 is a prerequisite for this course.

Dr. Thomas R. McDonald Course Th113 12 – 3 p.m.

D A LT ST Fee: \$345

Accurate Occlusal Records for Complex Cases

Many clinicians have difficulty achieving an accurate, repeatable starting position for restorative treatment. In this hands-on, wet-gloved course, you will manipulate materials and instruments to create accurate occlusal records and mounted diagnostic casts. Discussion will include a review of TMJ anatomy, occlusal diagnosis and esthetics.

Note: Participants must bring diagnostic casts of their own teeth.

Dr. Marc J. Geissberger Course Th114 12:30 – 3:30 p.m.

D A ST Fee: \$295

Cutting-Edge Techniques and Materials to Maximize Success of Posterior Composite Resin Restorations

This hands-on workshop will provide you with simple and predictable techniques to demystify the successful placement of posterior composite restorations. The use of composite resin material as a direct restorative for posterior restorations has dramatically increased in the marketplace. With self-etching technology emerging as a viable alternative to traditional techniques and the development of new technology to assist you with bulk fill techniques, it is easy to get confused and fall behind. Use this hands-on experience to improve your understanding and use of posterior composites in your daily practice.

Dr. David L. Rothman Course Th115 12:30 - 3:30 p.m.

D A ST Fee: \$325

Pulp Therapy and Restorative Treatment in Primary Teeth

So you've decided to save a primary tooth for space maintenance or esthetics, but you're just not sure how to do it. This hands-on course will review pulpotomies, pulpectomies and the appropriate restoration of the tooth, either with a composite or a stainless-steel crown. Attendees will perform a pulpotomy, place appropriate medication and fit a stainless-steel crown to a typodont tooth.

Dr. Jamison R. Spencer Course Th116 12:30 – 3:30 p.m.

Repeated on Friday (Fr158)

D A LT ST Fee: \$345

Hands-On Dental Sleep Medicine

Dental sleep medicine is an exciting and growing field. This hands-on course is for those who already have a basic understanding of dental sleep medicine principles, or who attend Dr. Spencer's didactic lecture on dental sleep medicine. The pros and cons of various popular FDA-approved appliances will be discussed, along with guidance for selecting the right appliance for the right patient. Bite registration techniques and non-custom oral appliances will be discussed and demonstrated, as well as fabrication of a "morning repositioner."

Note: Course Th302 is recommended prior to attending this course.

Dr. Raymond Choi
Course Th117 1 – 4 p.m.

Repeated on Friday (Fr139 & Fr140)

D LT ST Fee: \$345

Mini Dental Implants for Every General Dentist: Improving Quality of Life for Edentulous Patients

This course is a hands-on introduction to mini dental implants, including indications, contraindications, case selection strategy and clinical protocols. Gain experience in surgical placement of mini implants by placing them in a typodont model. Mini implants can improve general health and quality of life for our edentulous patients. Experience how mini implants can significantly improve the function of loose dentures in a minimally invasive fashion that is often more affordable than other implant treatment options.

Dr. Mark Kleive Course Th118 1 – 4 p.m.

Repeated on Friday (Fr145)

D H A ST Fee: \$195

Exquisite Temporaries Made Simple

Use this hands-on course to experience the advantages of using chemical cure composite resins (bis-acrylates) and the proper technique to fabricate temporaries that closely match the desired final restorations, including shape, surface texture, and polish. The opportunity to improve patient function, practice efficiency, and communication with the laboratory technician exists if we pay attention to modern materials and techniques.



Dr. Neil Warshawsky Course Th119 1 – 4 p.m.

Repeated on Friday (Fr126)

D A ST Fee: \$325

A Practical Approach to Building Clear Aligners for Tooth Movement

Design and build several real patient cases using the Minor Tooth Movement Technique. This hands-on technique is easy to master and implement in your office after completing this course. All tools to be successful will be provided to perform these activities. Bring actual patient cases from your private practice.



Dr. Ben Miraglia Course Th120 1 - 5 p.m.





Fee: \$199

Invisalign Intermediate

Designed for general practitioners interested in treating more difficult Invisalign® cases, the Invisalign Intermediate course builds on the skills learned in the introductory program and introduces advanced Invisalign principles, tips, and techniques. This four-hour course delivers insights from your colleagues to assist you in gaining clinical confidence with Invisalign, help you achieve great clinical results and enhance your overall knowledge of the Invisalign System. During this course you will review the most common cases that move through a typical GP practice each day and focus on how to take advantage of Invisalign's full capabilities to achieve excellent clinical outcomes.

Dr. Anthony R. Cardoza
Course Th121 1:30 - 4:30 p.m.

Repeated on Friday (Fr160)

D H ST Fee: \$325

21st-Century Laser-Assisted Dentistry: A Participatory Workshop

Take your practice to a higher level by integrating new laser technology. This hands-on workshop is for the dentist/dental hygienist and covers several laser applications. Taught by both a certified laser dentist and a laser dental hygienist, this program covers laser applications, safety and physics. You will have the special opportunity to experience hands-on laser use using pig jaws and teeth for both soft-tissue and hard-tissue applications. You will use lasers for cavity preparation, soft-tissue ablation and bone ablation, as well as various hygiene procedures.

Note: Course Th214 is recommended prior to attending this course.



Dr. Timothy Donley
Course Th122 1:30 – 4:30 p.m.

Repeated on Friday (Fr143)

D H ST Fee: \$195

Ultrasonics and the Ultimate Periodontal Debridement Protocol

Based on evidence-based protocols to maximize the chance of resolving patients' periodontal disease, this hands-on training is intended to enable you to develop maximum confidence in your debridement skills. Learn the answers to the key clinical questions. Which device? Which inserts? What settings? Which sites? How to use properly? Leave with the knowledge and skills to achieve a vast improvement in periodontal outcomes for your patients.

Ms. Renee C. Graham Course Th123 2 - 4 p.m.

D H ST Fee: \$85



Form Follows Function: Busting the Myth of Insert Selection

The current scientific literature and evidenced-based strategies will provide you with practical guidelines for selecting proper tips for thorough debridement and biofilm removal. In your own hands you will be able to compare and contrast standard, slim, and modified curved inserts and to select inserts for various deposit removal situations to enhance your clinical outcomes. See how you can differentiate among the various inserts and tips and understand their function. Finally, you will be able to identify proper maintenance and sterilization protocols.

Dr. Wayne Kerr

Course Th200 8:30 - 11:30 a.m.

All Attendees Fee: \$80

Now What?!?!

Have fun resolving 20 clinical and practice-management scenarios in this interactive workshop. Participants will learn from each other as they propose solutions to the real-life issues we face in our practices almost every day. Drawing on more than 38 years of private-practice experience, this course will lead you to analyze common problems and come up with inventive solutions. Come prepared to share your ideas and think outside the box.

Ms. Laci L. Phillips Course Th201 8:30 - 11:30 a.m.

Repeated on Friday (Fr238)

Fee: \$120

All Attendees

Microsoft in Your Office; Turning Data into Practice Profits

Anyone can generate reports, let's generate profits! This interactive class will help you harness the power of your data. Using the Microsoft Office suite of products and data points from your practice management software, discover how to create and use data to make better business decisions for your team and your practice. You will learn key tips for working with Microsoft Excel, Word and Outlook and walk away with sample worksheets for business analytics that you can start using immediately.

REGISTERED ATTENDANCE LECTURES

MINI-RESIDENCY: GERIATRICS



Dr. Gretchen Gibson Course Th202 8 - 11 a.m.

All Attendees

Fee: Dentists \$80, All others \$50

Evidence-Based Prevention for High Risk Adults

Caries risk increases with advancing age. Xerostomia, multiple medical conditions, medications, decreased home care ability and past restorative treatment can all lead to patient presentations that can overwhelm the patient and dental team. Prevention can easily take a back seat to restorative needs instead of being thought of as part of the continuum of care. What is the evidence behind treatment options such as restoration replacement versus repair and various preventive strategies? Explore these issues and identify some of the unanswered questions that pertain specifically to aging and high caries-risk adults.

Dr. Randy F. Huffines
Course Th203 12 – 3 p.m.
All Attendees

Fee: Dentists \$80, All others \$50

Root Caries: Proven Techniques for Frustrating Situations

Rarely mentioned a generation ago, root caries is now a common and often frustrating clinical problem. This course incorporates the latest research into step-by-step clinical techniques that you can use with your most challenging patients. Learn practical tips on selecting restorative materials, exposing subgingival decay, preparation techniques, matrixing, finishing and new preventive strategies. Techniques are clearly explained by the extensive use of clinical images and video clips so that they can immediately be put into practice. In addition to handouts, you will be given free access to online resources that you can use in your practice.

So be sure to sign up for the entire residency! These set of skills will definitely help your practice successfully treat the geriatric patient.

Register for Track600, which includes all four courses Th202, Th203, Fr236 and Fr237 – Dentists \$240, All others \$150

Note: More lectures on Friday (see page 30) and a panel discussion on Saturday (see page 60).

Dr. Lee Ann Brady Course Th204 8 - 11 a.m.

D A ST

Fee: Dentists \$80, All others \$50

Anterior Esthetic Techniques & Materials

Accomplishing exquisite anterior restorative results is a combination of preparation technique and materials selections. Learn an approach to plan margin placement and tooth reduction to accomplish the proposed tooth position, contour and color of the new restoration as well as assuring functional success. Master the challenge of selecting from the many choices of available esthetic restorative materials. Differentiate the esthetic and functional parameters of each material to facilitate your appropriate material selection. Discover an efficient and effective process for streamlining tooth preparation.

Dr. Gordon J. Christensen Course Th205 8 - 11 a.m. **All Attendees**

Fee: Dentists \$80, All others \$50

Chew Better & Look Better with State-of-the-Art Fixed Prosthodontics - 2016

The largest revenue portion of most general practices is fixed prosthodontics. Are you up to date? Learn the latest details about many aspects of fixed prosthodontics, including influencing patients to want the procedures, new diagnostic procedures, new preps; conventional vs. digital impressions, best restorations and today's most adequate cements. Avoid failures, enhance your procedures and increase your productivity and bottom line!

Dr. John C. Cranham Course Th206 8 - 11 a.m. D A ST

Fee: Dentists \$80, All others \$50

Treatment Planning for Worn Dentition

The aging baby boomer population presents with many unique challenges. Unlike their parents, they expect to keep their teeth healthy and functional for their entire lives. They will also be living longer in a world with increased stresses, making occlusal wear and disease one of the greatest threats to their dentitions. These same groups are also spending billions of dollars to stay healthy and look their very best. Use this course to help you design comprehensive treatment plans that will address occlusal, esthetic and biological issues while selecting the correct material that will be essential to your successful restorative practice.



Dr. Timothy Donley

Course Th207 8 - 11 a.m.

All Attendees

Fee: Dentists \$80, All others \$50

Nutrition, Lifestyle and Perio: An Approach That Can Save Lives

Explore the nutritional and lifestyle changes that can make an immediate difference in your patients' (and maybe even your own) oral and overall health. The latest research confirms that nutrition and other host modulation therapies can have significant anti-inflammatory benefits. You will leave with a clear understanding of how to incorporate a realistic nutrition and lifestyle protocol which can improve the health of your patients, your practice and even yourself!

Dr. Harald O. Heymann Course Th208 8 - 11 a.m.

Repeated on Friday (Fr270)

D A ST

Fee: Dentists \$80. All others \$50

Applied Principles and Treatments for Esthetic Success

Patients present with esthetic dilemmas involving tooth sizes, shapes, spacing and missing anterior teeth. What proven principles guide treatment planning for esthetic success? How do you best close interdental spaces and gingival triangles or determine the amounts of restorative additions? What about ortho and other perio considerations? What is the role of crown lengthening in esthetic success? Learn vital applied principles and treatments for esthetic dilemmas.

Dr. Randy F. Huffines Course Th209 8 - 11 a.m. **All Attendees**

Fee: Dentists \$80, All others \$50

Pills, Pastes, Potions and Lotions

Our dental patients are taking more and more medications—just look at the TV ads, especially for the 76 million Baby Boomers. Sorting through all the drug options, interactions and side effects can be a time-consuming black hole for a busy practice. Join this fast-paced comprehensive update on adult dental pharmacotherapy. Learn to choose intelligently among the vast numbers of therapeutic agents available for treating the common oral conditions you encounter in daily dental practice, as well as techniques to avoid potentially dangerous medication interactions. Discover the essential bottom-line information on antibiotics, antivirals, antifungals, analgesics, herbals, probiotics, local anesthetics, sedative-hypnotics, anxiolytics, immunotherapeutics, anticoagulants, thrombolytics, anticaries agents and more.

Dr. Thomas R. McDonald Course Th210 8 - 11 a.m.

D A ST

Fee: Dentists \$80, All others \$50

Choosing an Accurate Starting Point for Restorative Dentistry

In the comprehensive restorative practice, clinicians must consider all functional aspects of the masticatory system in evaluation and treatment. Achieving a precise starting point is essential for proper diagnosis and a stable, comfortable final restoration. In this course, occlusal diagnosis and treatment will be discussed within the context of TMJ stability. Clinical cases will demonstrate the relationship between the TMJ, occlusion and restorative treatment.

Dr. Linda C. Niessen Course Th211 8 - 11 a.m. **All Attendees**

Fee: Dentists \$80, All others \$50

Oral Health for Healthy Older Adults: 60 is the new 40!

The stereotypes about aging are changing rapidly. Today's grandmother is more likely to be wearing braces than dentures. Hear the latest about the oral health needs of an aging population. Review changes associated with aging and their impact on oral health. Learn how to address common chronic diseases in older adults and how they affect oral health. Cases will illustrate how the efforts of the dental team can help our patients to age successfully.

Dr. Jeffrey P. Okeson Course Th212 8 - 11 a.m.

D A ST

Fee: Dentists \$80, All others \$50

The Differential Diagnosis of TMD

Temporomandibular disorders are common in the general population, and therefore the clinician needs to be able to diagnose these conditions properly. However, pain is complex and often confusing. This presentation will present a simple and logical method to separate TMD from other orofacial pain disorders so that you can properly separate those patients who can be helped in the dental office from those who should be referred to other health-care providers. Understanding this concept is the basis for successful patient management.

SUGGESTED AUDIENCE

DENTISTS D **HYGIENISTS ASSISTANTS ST STUDENTS OS OFFICE STAFF**

LABORATORY TECHNICIANS SPOUSES

All Attendees







Mrs. Lillian J. Caperila & 🙌 Dr. Thomas Viola 🕻 Course Th213 8:30 - 11:30 a.m.



All Attendees

Fee: Dentists \$80, All others \$50

4Cs in Solving the Caries Puzzle

This program will guide clinicians in implementing a caries risk assessment with diagnostic and remineralization technologies that are of paramount importance to patients of all ages and risk levels for dental caries. Understand all the factors that influence caries pattern and prevalence based on medical history, lifestyle changes. behaviors and disease factors. Using several case studies, you will be able to identify the best approach for prevention and therapy.

Dr. Anthony R. Cardoza Course Th214 8:30 - 11:30 a.m.

Repeated on Friday (Fr250)

D H ST

Fee: Dentists \$80, All others \$50

21st-Century Laser-Assisted Dentistry

Contrasting the daily challenges faced in conventional delivery of a variety of dental procedures with the solutions offered through laser-assisted dentistry, this course is designed for the dentist/dental hygienist and covers various laser applications. These general applications include cavity preparation, several soft-tissue procedures, endodontic preparation and bony procedures, including crown lengthening and tori reduction. In addition, laser dental hygiene applications will be discussed in detail. See examples of these procedures using both the diode laser and the hard-tissue laser.

Note: This course is recommended prior to attending course Th121.

Dr. George F. Priest Course Th215 8:30 - 11:30 a.m.

Repeated on Friday (Fr272)

D A LT ST

Fee: Dentists \$80, All others \$50

Progressive Veneer Techniques: New Materials and New Practices

Ceramic veneers are conservative options for oral enhancement that can transform a patient's appearance, self-esteem and overall well-being. Examine indications, progressive tooth preparation, retraction, impressions/intraoral scanning, retentive provisional restorations, tooth arrangements for accurate design of smile and facial esthetics and luting materials and techniques. Explore close collaboration with the orthodontist and periodontist. Materials that have evolved and been proven to be effective over long-term use will be recommended, while emphasizing the close association between preparation and prosthetic excellence.



Dr. Jonathan A. Bregman Course Th216 9 a.m. – 12 p.m.

All Attendees

Fee: Dentists \$80, All others \$50

Total Health Focus as the Standard of Care in the 21st Century: The Enhanced Oral Assessment

Learn about the newest research and approaches to educate your patients and incorporate important clinical protocols. Discover the many ways in which yesterday's "exam" has now become an "oral assessment". A total health emphasis includes previously used and current standard oral assessments as well as enhanced oral assessments for oral cancer, periodontal disease through salivary diagnostics and sleep disorders. These three areas are where you need to focus your practice now and into the future to ensure outstanding care for your patients.

Dr. Frank L. Higginbottom Course Th217 9 a.m. – 12 p.m.

D A LT ST

Fee: Dentists \$80, All others \$50

Digital Implant Dentistry: "New Technologies for Implants and Teeth"

Dentists for many years have performed very well using analog techniques. Today, however, we have the option of incorporating digital technology to actually improve how we treat our patients. From digital radiographs, digital record-keeping and cone beam CTs, we have so much more information for diagnosis and treatment planning today. Learn the latest so that you can perform digital planning for implants, digital placement, digital impressions and digitally planned and manufactured CAD/CAM restorations.

Ms. Pamela Smith (Course Th218 9 a.m. – 12 p.m. All Attendees

Fee: Dentists \$80, All others \$50

Building a Healthier You: An Insider's Guide to Living Better Longer

Learn about the most current nutrition and longevity research to help you and your patients stay healthier, feel better and live longer. Know your numbers, know your risks and the reversal strategies for optimal health and wellness. Discover the natural Rx: real-food nutrition, exercise, and the impact of natural treatments such as nutraceuticals, spices, herbs and supplements. Apply this holistic view to connect all body systems (the heart, mind, immune and hormonal systems) and to understand how they interact to keep your body functioning at its best.

Dr. Walter F. Turbyfill Course Th219 9 a.m. – 12 p.m.

Repeated on Saturday (Sa277)

D A LT ST

Fee: Dentists \$80, All others \$50

Predictable Complete Dentures

Complete denture treatment is probably the most unpredictable treatment a dentist can provide for a patient. Dentists are taught to go from try-in to completion; this is insane. The interim provisional denture is delivered with a series of progressive refinements to show the patient how the new denture will perform. While the patient is still wearing the treatment denture, any compromises can be discussed and implant planning can be done if the patient has an interest. Only 2 out of 5 need a post-delivered adjustment. Learn to use the interim provisional denture to make your complete denture practice highly predictable.

Dr. Charles Blair Course Th220 9:30 a.m. – 12:30 p.m.

Repeated on Friday (Fr247)

All Attendees

Fee: Dentists \$80, All others \$50

Top How-To Tips for Structuring the "Ideal" Practice

What is the "ideal" practice? Is it 10 staff members? Is it minimal staff members? What balance of practice monitors yields the most efficient and productive mix? Find out the "secrets" to an efficient, high-grossing practice with a true 40% net. Discover how to optimize practice production and staffing and work "banker's hours." Several thousand practices were analyzed and a "common thread" was identified to maximize your productivity and decrease your stress. Attend this information-packed presentation to change your life!

Dr. Harold L. Crossley Course Th221 9:30 a.m. – 12:30 p.m.

D H A ST

Fee: Dentists \$80, All others \$50

Pharmacological Management of Orofacial Infections

What is the antibiotic of choice in healthy, ambulatory patients who have an orofacial infection? What antibiotics should never be used in patients who are taking calcium channel blockers? What are the most recent recommendations for antibiotic prophylaxis in patients who have an orthopedic prosthesis? Explore both traditional and newer antibiotics, antifungals, and antiviral agents available to treat patients with orofacial infections. Indications and contraindications, the newest SBE and orthopedic prosthesis prophylaxis guidelines will be included in this informative presentation.





Ms. Laney Kay Course Th223 9:30 a.m. – 12:30 p.m.

Repeated on Friday (Fr253) & Saturday (Sa287) **All Attendees**

Fee: Dentists \$80, All others \$50

Blood, Spit and Fears: a Painless OSHA Update

Let's face it, most OSHA training courses are anything but fun. But this class is! It's fun, it's fast, it's informative and it satisfies annual OSHA requirements. We'll cover the newest infection-control guidelines, new disease information, HIPAA highlights and other relevant regulations.

Dr. Edward P. Allen Course Th224 12 – 3 p.m.

Repeated on Saturday (Sa278)

D H A ST

Fee: Dentists \$80, All others \$50

Current Trends in Soft Tissue Grafting

Examine the development of current, minimally invasive surgical techniques for root coverage grafting and review the advantages of the tunnel technique. Current data related to both clinical and patient-based outcome parameters will be shared, using clinical cases to illustrate the application of a patient-friendly, minimally invasive grafting technique for treatment of soft tissue problems around both teeth and implants. Discover the most recent advances in soft tissue grafting and compare the long-term outcome of root coverage grafting with allografts and palatal connective tissue.

Dr. Gordon J. Christensen Course Th225 12 – 3 p.m. All Attendees

Fee: Dentists \$80, All others \$50

Improve Patient Self-Esteem and Mental Health with the Best Techniques in Esthetic Dentistry

Everybody wants to look great! Compare concepts, materials and techniques for esthetically oriented procedures. Included is highly useful, easily implemented information on esthetic zirconia, lithium disilicate, the best new composites, glass ionomer restoratives, resin-modified glass ionomers, new emerging crown materials and conventional vs. digital dentistry. Learn to use the adjunct restorative and non-restorative procedures that enhance better esthetic results. Audience participation and questions are encouraged to help you implement these procedures in your practice.

Dr. David Clark
Course Th226 12 - 3 p.m.

D A ST

Fee: Dentists \$80, All others \$50

Treating Black Triangles & Diastemas with Direct Composite

One third of adults suffer from black triangles. Discover this exciting approach to beautiful, strong and stain-resistant "composite overmolding" that should be part of your modern dental practice. Along with diastemas and post-orthodontic spacing, there is a significant need for long-term composite additions to otherwise healthy teeth. Learn the use of the new clear anatomic and diastema closure matrices (Bioclear Matrix), infinity-edge margins and mirror-smooth simplified polishing techniques. Step-by-step, predictable and minimally invasive alternatives to many esthetic and functional dilemmas with balanced use of flowable and paste composites will be discussed in detail.

Dr. John C. Cranham Course Th227 12 – 3 p.m.

D A ST

Fee: Dentists \$80, All others \$50

Functional Esthetic Excellence

This fast-paced multimedia presentation will give the dental team the latest information on state-of-the-art cosmetic-esthetic procedures. Learning to design functionally correct smiles will be the focus, with a special emphasis on material selection, tooth preparation and adhesive techniques. Come learn the timeless philosophies of the Dawson Academy with state-of-the art materials, technologies and procedures.

Dr. Harald O. Heymann Course Th228 12 - 3 p.m.

D A ST

Fee: Dentists \$80, All others \$50

Proven Solutions for Adhesive and Restorative Success

Want a "bottom-line" approach to adhesive and restorative dentistry? Are "universal" bonding systems really the answer? What are the secrets to consistently successful posterior composites? Discover what works and what doesn't, along with how to prevent problems with posterior composites. Get the facts based on research, not opinion and hype. Learn about preventing recurrent decay and sensitivity, attaining tight contacts, new bulk-fill restoratives, bioactive materials, new light-curing concepts, MMPs, matrixing systems and much more.

Dr. Jeffrey P. Okeson Course Th229 12 - 3 p.m.

Repeated on Friday (Fr253)

D H A LT ST

Fee: Dentists \$80, All others \$50

The Clinical Management of TMD

The management of TMD can be quite challenging. You must use the latest scientific findings to best select the correct treatment options for your patient. The management of both muscle and intracapsular disorders and the use of occlusal appliances will be discussed. This presentation will place special emphasis on the critical issue of knowing when occlusal changes are indicated and when they are not. Update your concepts on this challenging clinical issue.

Ms. Nancy Dewhirst & Dr. John A. Molinari

Course Th230 12:30 - 3:30 p.m.

All Attendees

Fee: Dentists \$80, All others \$50

Hot Topics in Infection Control

Update your understanding of important clinical safety issues. This class blends science with reality, reviewing CDC Guidelines and State regulations for infection control. You will learn updates on how to address hand hygiene, recommended immunizations, personal protective equipment, instrument processing, disinfection and dental water asepsis. Enjoy active learning about the "why" as well as the "what" of infection control practices.



Dr. Laura D. Braswell Course Th231 1 - 4 p.m. **All Attendees**

Fee: Dentists \$80. All others \$50

Periodontal Medicine: The Oral Systemic Connection

Traditional dental education has focused on the role of bacterial plague in the development and treatment of periodontal disease. Recently we have become aware of the damaging effect of inflammation on the body. Inflammation is influenced by many factors. Through an understanding of biofilms and individual susceptibility, we can better arm ourselves with the information and tools to fight oral disease. A quick review of recent literature along with medical case presentations will help highlight the role of the dentist in overall health care. By helping patients explore the etiology of their diseases, we empower them to take ownership of and responsibility for their oral health.



DENTISTS HYGIENISTS ASSISTANTS

STUDENTS OFFICE STAFF **LABORATORY TECHNICIANS**

SPOUSES All Attendees

New Speaker at Hinman



Dr. Theresa S. Gonzales Course Th232 1 – 4 p.m.

D H A ST

Fee: Dentists \$80, All others \$50

Physical Examination of the Head and Neck for Oral Health **Care Providers**

The word "diagnosis" is derived from Greek and literally translates as "through knowledge." Diagnoses do not come about by "blinding flashes of brilliance," but instead are arrived at methodically through systematic and disciplined application of knowledge. Rediscover an organized approach to physical examination of the head and neck. Diagnosis is the key to patient care, and no therapeutic skill can compensate for an inability to assess and evaluate a patient adequately. A system must therefore be developed for both history-taking and clinical examination to minimize the possibility of missing the underlying pathological condition, using clinicopathological correlations to supplement the principles of physical diagnosis.





Ms. Debra L. Engelhardt-Nash Course Th233 1:30 - 4:30 p.m. **All Attendees**

Fee: Dentists \$80. All others \$50

Increase Influence - Increase Impact: Building a Strong Practice

Everyone on the team has a leadership role. Learn the leadership triangle and where you fit as a member of the team. Discover how to use all your human resources more effectively to improve performance and increase practice productivity. Apply internal practice development techniques to build a strong practice. You can effectively establish behaviors that can be measured and monitored to enhance your practice results.

Dr. Mark T. Murphy Course Th234 1:30 - 4:30 p.m. **All Attendees**

Fee: Dentists \$80, All others \$50

Supercharging Hygiene: Improving Patient Retention

Explore the impact of improving patient retention and develop the behavioral and verbal skills to motivate patients not only to keep their repeat care appointments, but also to accept treatment recommendations. Discover key performance and behavioral indicators that support the development of a supercharged dental hygiene retention program for your practice. The hygiene arena is the key catalyst for practice health, maintenance and growth. By retaining more of our existing patients and motivating them towards optimal care, we help them achieve better dental health and create a successful overall practice model.

Dr. Thomas Viola Course Th235 1:30 - 4:30 p.m. **All Attendees**

Fee: Dentists \$80. All others \$50

"I Haven't Got Time For The Pain!" Patient Care **Considerations in Managing Dental Pain with Local Anesthetics and Analgesics**

Management of pain associated with dental procedures is accomplished using local anesthetics and opioid and non-opioid analgesics. Use this overview of the pharmacology and therapeutics of these agents to achieve a better understanding of the pharmacology of local anesthetic agents, vasoconstrictors and analgesics and their appropriate clinical use. Based on these case scenarios, you will learn how to develop pain management plans based upon your patients' needs and medical conditions.

Dr. Gregory J. Folse Course Th300 8 - 11 a.m.

Repeated on Friday (Fr333)

D A LT ST

No Fee

Difficult Denture Patients: Real-World Solutions

Dentures don't have to be so HARD! Performing basic, common procedures uncommonly well will not only make your patients happy, but can cut your clinical time and effort dramatically. Some tough denture patients do require special attention, understanding, and unique treatment approaches for successful patient outcomes. See these clinically based, detailed, modified techniques. Successful? Try 546 patients, 1,037 prostheses and only 123 adjustments.

Note: This course is a prerequisite for course Th112.

Dr. Theresa S. Gonzales Course Th301 8 - 11 a.m. **All Attendees** No Fee

Women's Health: "Nothing They Have Told Me is True"

The good news is that many of the leading threats to women's health can be prevented, despite the myths that abound. Consider the top seven threats to women's health, as compiled from statistics provided by the Centers for Disease Control and Prevention (CDC) and other leading health organizations. Discover how the accumulated lifelong toll of stress-related hormones sharply raises the risk of chronic diseases in adulthood, ranging from heart disease and diabetes to depression and atherosclerosis. The effect of stress on physiology will be discussed at length.

Dr. Jamison R. Spencer Course Th302 8 - 11 a.m.

Repeated on Friday (Fr341)

D H A LT ST **No Fee**

The Dentist's Role in the Evaluation, Diagnosis and **Management of Sleep Apnea**

The diagnosis and treatment of obstructive sleep apnea and snoring have exploded! Dentists are uniquely positioned to be instrumental in the screening, referral, and management of patients with sleep apnea and snoring problems as part of a medical/dental team. Oral appliance therapy has become a first-line therapy for many patients and is often the only viable hope for patients who have given up on CPAP. Acquire the background and tools you need literally to save the lives of your patients with obstructive sleep apnea.

Note: This course is recommended prior to attending course Th116.



孙 Dr. Bart Johnson 🕨



Course Th303 8 a.m. - 3:30 p.m.

(Lunch break from 11 a.m. – 12:30 p.m.)

All Attendees

No Fee



Pitter Patter... an Update of Modern Cardiology for **Dental Professionals**

Modern cardiology amazes us by keeping folks alive today beyond expectation. If your heart aches for a fun and comprehensive review, let's get your blood flowing! Topics include Cardiovascular health and illness including angina, hypertension, heart attack, congestion, DVTs, shunts and stroke. Diagnostics such as EKGs, echos, angiograms and electron tomography will be discussed. Hear the latest about therapeutics such as medications, central lines, vessel surgeries, pacer/defibs, TAVRs, artificial hearts and transplants. Know when it is okay to treat a patient in your dental office, and what modifications are necessary to make sure you are safe, comfortable and confident.



Dr. Ellen Daley



Course Th304 8:30 - 9:30 a.m.

Repeated on Friday (Fr336)

All Attendees No Fee



HPV and Cancer: An Overview of Risk and Prevention

Learn the latest scientific overview of human papillomavirus (HPV) and its related health outcomes, including oropharyngeal cancer. Explore the epidemiology, risk factors and strategies for the primary and secondary prevention of HPV, and its potential outcomes. Furthermore, discover the potential roles for dental professionals to engage and educate our patients on the HPV and oropharyngeal cancer connection.



D н A

DENTISTS HYGIENISTS

ASSISTANTS

STUDENTS OS OFFICE STAFF **LABORATORY TECHNICIANS**

SPOUSES All Attendees









Mr. Steven J. Anderson Course Th305 8:30 – 11:30 a.m.

Repeated on Saturday (Sa368)

All Attendees
No Fee

More New Patients for No More Money

You need to apply the latest developments in low-cost/no-cost marketing and team case acceptance in an age of increasing PPO involvement, consolidation, and total health dentistry. See how the game is changing and what your entire team can do to compete, stay relevant and be the leading practice in your market. Discover how to double your new patient flow at no additional cost, two secret ingredients for repeat and referral patients and the truth about on-line reviews. Bring the entire team for an information-packed and entertaining morning of clinical, marketing and case acceptance secrets that will transform the future of your practice.



Ms. Debra L. Engelhardt-Nash Course Th306 8:30 – 11:30 a.m. All Attendees No Fee

The Five Secrets of Practice Success – and One Secret Ingredient

Successful practices are designed around five critical elements. Identify these five elements and how they impact your practice. Discover the secret ingredient and what to do to increase practice productivity and profitability. Explore the life cycle of your dental practice – from doctor and team roles to practice systems and practice development techniques. Discover specific techniques to improve team effectiveness and boost productivity. Whether you are new to dentistry or have years of experience, this program will give you tools to make a difference in your practice and increase your personal performance.



Dr. Parag Kachalia Course Th307 8:30 – 11:30 a.m.

D H A LT ST

No Fee

Digital Dentistry – Are We There Yet? Current Trends in CAD/CAM Dentistry

Explore the future of digital dentistry by looking at the current world of dental technologies as it relates to the restorative arena with close attention to the current marketplace of digital impression units and chair-side restorative milling systems. Examine in-office CAD/CAM technologies and obtain an overview of lab-based technologies that enable dentists to offer new materials without a large investment. Understand the pros and cons of the major in-office CAD/CAM technologies in the marketplace and the financial impact of investing in CAD/CAM technology.



Dr. Neil Warshawsky

Course Th308 8:30 - 11:30 a.m.

D H A LT ST

No Fee

Every Clear Aligner is the Same-Right? Wrong!

Review the three ways that all clear aligners can move teeth. The course will review the design and implementation of clear aligner therapy. Many clinical examples will be shown throughout the lecture to demonstrate the principles discussed.

Note: This course is a prerequisite for course Th119 or Fr126.

Dr. David A. Beach
Course Th309 9 a.m. – 12 p.m.
D H A ST
No Fee

Hot Topics and Techniques in Endodontics

Learn the latest concepts and advances in endodontic instrumentation and irrigation. See how you can use various irrigants and devices to enhance the potential for canal cleanliness, and compare the most current generations of rotary file systems. This course will share today's most up-to-date information on these key concepts and trends in endodontic therapy and other hot topics.

Dr. John C. Flucke

Course Th310 9 a.m. – 12 p.m.

All Attendees

No Fee

Practice Digital Dentistry in the Operatory of the Future – Today!

Learn the advantages and the design of a digital operatory. See a real-world scenario of a fully integrated digital operatory and how technology can improve patient treatment and increase efficiency. See the design, devices and strategy of bringing all aspects of technology to your fingertips. Spend a fun and interactive half-day with dentistry's "Technology Evangelist".

THURSDAY MARCH 17



Dr. Sam Shamardi



Course Th311 9 a.m. - 12 p.m.

Repeated on Saturday (Sa372)

All Attendees
No Fee

Noise-Induced Hearing Loss in Dentistry: Facts, Concerns and a Novel Solution

Research warns us of the possible severity of hearing loss in the dental environment. Chronic exposure to a high-frequency, high-decibel environment each day causes clinicians to move, often unnoticed, toward long-term permanent hearing issues. A revolutionary and novel technology will be presented to help you prevent permanent damage by protecting everyone in the dental environment from damaging sounds while still enabling natural communication with patients and staff.

Ms. Karen Davis Course Th312 9:30 a.m. – 12:30 p.m. All Attendees
No Fee

America's Sweet Tooth and Its Impact on Oral and Systemic Health

Overconsumption of sugar is linked to elevated triglyceride levels, liver disease, cardiovascular disease, Type II diabetes and even dementia. Sugary drinks, which are the greatest culprit in the growing "sugar obsession", are implicated in increased risk for dental caries and tooth erosion. Learn how to identify hidden sugars on labels and which sugar alternatives to recommend. Discover the good news for today's clinician seeking methods to help reduce decay, remineralize tooth structure and motivate our patients to reclaim their health.

Dr. Henry A. Gremillion Course Th391 9:30 a.m. – 12:30 p.m.

No Fee

Head and Neck Anatomy: Clinical Application

Refresh your knowledge with this detailed anatomical review of the dynamic masticatory system. It will consist of lecture and discussion with specific practical clinical application. Areas of special emphasis include: osteology, the oral cavity, nasal cavity, salivary glands, musculature and the temporomandibular joint.

Note: This course is a prerequisite for course Fr134.

Dr. Pat Little

Course Th313 9:30 a.m. - 12:30 p.m.

Repeated on Friday (Fr348)

Dentists, Dental Students, Dental Spouses only No Fee

The Walletectomy: Embezzlement in the Dental Office

Although the vast majority of dental teams are hardworking, loyal and honest, it only takes one desperate individual to ruin a dental practice financially. Many doctors fail to discover fraud and embezzlement until significant damage has occurred. Although internal controls are important and useful, they have limitations and may not be as effective as the doctor thinks. Discover how to detect fraud and embezzlement by recognizing important warning signs and characteristics of an embezzler. Actual dental embezzlement cases will be used as teaching tools.

Note: Because specific fraud and embezzlement methodologies are openly discussed and demonstrated, attendance is strictly limited to dentists, their spouses and dental students.

DANB Forum

Course Th314 10 – 11 a.m.

Course Th315 1 – 2 p.m. (Repeat)

All Attendees

No Fee



The entire dental team is invited to attend the Dental Assisting National Board, Inc. (DANB) forum. DANB offers certification opportunities for dental assistants at every stage of their careers. DANB will outline how to apply and prepare for the exams, discuss the many benefits of certification, share information about state regulations and the results of its 2014 salary survey. Attendees will learn about how DANB exams can help to ensure compliance with state dental practice acts, as well as learn more about the DALE Foundation, the official DANB affiliate and the e-learning products it offers.

Mr. Joseph D. Jordan Course Th316 10 - 11:30 a.m.

D ST SP No Fee



Trends of Change: The Coming Changes in Dentistry and the New Dentist

The landscape of dentistry is changing. The best way to be successful in a changing climate is to prepare and adapt. Discuss the current and changing trends in dentistry facing the new doctor in the areas of employment and practice ownership and develop a "game plan" to be prepared for the changes that you may face in your professional career.

Dr. John A. Svirsky Course Th317 10 a.m. - 1 p.m. **All Attendees** No Fee

Memoirs of an Oral Pathologist

This course is an update on areas that have probably "rusted" since dental school. Areas to be discussed include unusual clinical presentations, burning mouth syndrome, pigmented lesions and salivary gland diseases. Some interesting cases and new medications to treat oral diseases will show up along the way. This funny, informative, interactive and fast-paced course is suitable for the entire office.

Dr. Dale A. Miles Course Th318 12 - 3 p.m. **All Attendees** No Fee

"Risky Business": Dental X-Rays - Are They Safe? **Are They Necessary?**

Dental team members have patients and parents who think that dental X-rays are dangerous. X-rays can be. Most dental offices use techniques and equipment to minimize risk and ensure patient safety. This program discusses X-ray risk compared to common daily activities and shows you simple technology to reduce patient dose. Hear an update on the national "Image Gently" campaign and how it will impact your office. Learn how to allay your patients' X-ray concerns and market your office as a safe effective X-Ray practice!

Dr. Linda C. Niessen Course Th319 12 - 3 p.m. Repeated on Friday (Fr364)

All Attendees No Fee

Women's Oral Health

If you have a mother, sister, daughter or wife, this course is for you, examining oral health throughout a women's life. From puberty to adolescence through adulthood, hear the latest about oral diseases and systemic conditions and medications affecting girls and women, from the common (pregnancy, heart disease, diabetes, arthritis, osteoporosis) to the uncommon (eating disorders, Sjogren's syndrome, TMD, domestic violence). Discover risk factors, diagnosis, treatment and management of women's oral health issues to apply to your practice.

Dr. Gregory L. Psaltis Course Th320 12 - 3 p.m. **All Attendees** No Fee Getting Past "Uh-Oh," "No" and "Helicopters" (Pediatric Behavior Management)

Pediatric dentistry is unique in that each appointment requires that the dentist must successfully communicate with both children and parents and manage the behavior of both as well as self. In this program, principles of behavior management are discussed and demonstrated in video footage showing actual patients in treatment and how to handle them most effectively. Although dentistry often focuses on the technical aspects of our work, in this specialty, it is only through effective handling of patients that our technical work can be at its best. And the parents? They are the entertainment and promotional program, not the "problem" that most people believe.

Dr. James Wood Course Th321 12:30 - 3:30 p.m. **All Attendees** No Fee

Introduction to Forensic Dentistry-Dental Identification

This fast-paced course will provide a thorough overview of forensic dentistry as it relates to dental identification, analysis of bite marks and injury analysis. Emphasis will be placed on coursework to illustrate the principles of forensic dentistry. The course will also briefly highlight mass disaster management and the valuable role that dentistry plays in identifying victims.



SUGGESTED AUDIENCE

D

DENTISTS HYGIENISTS ASSISTANTS

STUDENTS OS OFFICE STAFF **LABORATORY TECHNICIANS SPOUSES**

All Attendees



New Speaker at Hinman



Ms. Laci L. Phillips Course Th322 1 - 2:30 p.m. **All Attendees** No Fee



Dynamic Branding & Marketing: Bringing Your Story to Life

Have you always wanted to write the story of your life? That is exactly what social marketing is. This course will discuss the three key components to bringing your story to life, branding, marketing and your "Webutation." Branding is who you are; it is the promises that you make to yourself and to your consumers. Marketing is discovering your target audience and implementing how to get the word out. And finally, your life is always changing and so could your "Webutation," that is why monitoring it is essential. It is your story, let's bring it to life!

Dr. Lee H. Silverstein Course Th323 1 - 2:30 p.m. **All Attendees** No Fee



Bisphosphonates and Associated Necrosis of the Jaw: An Update for the Dental Team

When patients disclose that they are taking oral bisphosphonate drugs like Fosamax or have received IV bisphosphonates during chemotherapy, what should the dental team do? Understand what to tell your patients and be informed about your own liability. This presentation will clarify these and many other questions to help your patients receive the best-informed care.



Ms. Jen Blake Course Th324 1 - 3:30 p.m.



No Fee



Be the Best You Can Be

Enjoy this fun, fact-filled, interactive look at dental assisting past and present. What is the buzz about evidence-based dentistry? Is dental health really connected to overall health? Are you communicating with your team and patients? This course is appropriate for the new, seasoned and every dental assistant in between. Learn ways to re-energize yourself and your love for dental assisting.

SUGGESTED AUDIENCE



LABORATORY TECHNICIANS SPOUSES

All Attendees





Dr. Patricia Blanton Course Th325 1 - 4 p.m.

D H A ST No Fee

The Head Has a Body

Review once-familiar anatomical concepts. This course covers the anatomical structures that are continuous between the head and neck and of clinical concern. The fascial layers relative to spread of infection and the anatomy of the airway relative to airway compromise will be covered. This program is designed to provide you with a visual concept of the continuity of anatomical structures between the head and neck with regard to concerns such as spread of infection. Renew your understanding of the anatomical basis of airway obstructon and foreign body enlodgment and learn how to apply this knowledge to avoid and/ or manage such complications.

Dr. Brian Novy Course Th326 1 - 4 p.m. **All Attendees** No Fee

The Mutans Monologues

The human mouth can be a hostile environment to teeth and restorations. Despite the constant changes in our understanding of the caries process, saliva is the one constant that we can count on to provide clues into why patients continue to experience disease. CAMBRA (Caries Management By Risk Assessment) combines modern cariology and patient engagement in a way that takes oral healthcare to a whole new level. Don't be the only office left saying, "Brush better, eat less sweets and use fluoride toothpaste."

Dr. Richard Young Course Th327 1 - 4 p.m.

D H A ST

No Fee

Photography: An Essential Tool for Communication in Dentistry

Digital photography is fast becoming an integral part of many dental practices across the country. This lecture will discuss the art and beauty of simplified dental photography and the equipment you need to make it happen. A simplified portrait system will be presented as well to help you add or perfect this important adjunct to your practice.







The Special Patient with Autism and/or Anxiety: How You Can Help

Review the data and definitions of autism and anxiety disorders and explore the multitude of techniques that can help guide these patients through a successful dental appointment. The Centers for Disease Control and Prevention reports that 1 in every 68 children today is born with autism, and most also struggle with anxiety disorders. Learning about the patient with autism can also be extremely beneficial to your care and treatment for any patient with fear and anxiety.

Ms. Pamela Smith Course Th329 1:30 – 4:30 p.m. All Attendees
No Fee

The Diet Dilemma

Never before have there been so many confusing messages about what constitutes a healthy diet. Sure, you want to eat right, but what's right for you? Cut out the carbohydrates. Load up on carbohydrates. Get enough protein—but not too much! "Good" fats—"bad" fats. Avoid dairy—really? Then there are the specific diets: Paleo, Gluten-Free, Blood Type, Metabolic Typing, Weight Watcher's, Jenny Craig, Dash, Mediterranean, Plant-Based—all promising to be the solution for optimal health and weight. Discuss the science and "truth" behind the headlines and guidance for identifying the best way to eat—for life. Eliminate confusing messages about what constitutes a healthy diet. Find out what's right for you and identify the best way to eat—for life.

Dr. James Braun Course Th330 2 - 3:30 p.m.

Repeated on Saturday (Sa389)

D A ST No Fee

Keep the Tooth, Build it Up and Place a Crown

Are you condemning teeth that should be saved? Often teeth that have undergone endodontic therapy are left decimated and compromised. From the viewpoint of periodontal health and soft-tissue architecture, it is better to keep a good root. However, a foundation must be placed that can eventually support a crown. The preferred approach is to use fiber posts that bond into the canal and dissipate functional load. Not only is longevity improved, but a tooth-shaded foundation enhancing an all-ceramic crown can be established.

Dr. Ann E. Spolarich Course Th331 2 – 5 p.m. All Attendees
No Fee

Osteoporosis: Assessment, Prevention and Pharmacotherapy

Discuss current information about the assessment, treatment and management of patients with osteoporosis. Risk factors, lifestyle changes and pharmacological agents used for prevention and treatment of osteoporosis will be presented. Current research findings about bisphosphonate use and osteonecrosis of the jaw will be examined. Strategies for managing individuals with osteoporosis will be reviewed to help ensure patient safety.





Hinm	an's Night Out: Dancing in the Dome	 ₋ 7 – 10:30 p.m.
	Technical Exhibits:	
	Hall Open	9 a.m. – 6 p.m.
	• Free WiFi & Attendee Lounges to Charge Your De	
	Messages to the Military	
	• Table Clinics	11 a.m. – 2 p.m. &
		2 / 12 122

FRIDAY MARCH 18

FRIDAY COURSES AND SPEAKER BY SUBJECT

SUBJECT	SPEAKER	PAGE	SUBJECT	SPEAKER	PAGE
Anesthesia	Blanton pm	43	Mini-implants	Choi am/pm	34
Anatomy	Gremillion am/pm	33	New Product	Forum am	46
,	Blanton am	40		Graham pm	50
Bleaching	Caperila pm	38	Nutrition	Smith pm	48
Botox/Dermal Filler	Malcmacher am/pm	8, 31	Occlusion	Cranham am	39
Cariology	Novy am/pm	46, 49	Oral Pathology	Svirsky am/pm	41, 48
Case Acceptance	Anderson pm	48		Bregman am/pm	42, 37
Cone Beam Technology	Miles am/pm	30	Oral Surgery	Edwab am	34
Cosmetic/Esthetic Dentistry	Clark am/pm	34	Orthodontics	Warshawsky am/pm	32, 47
	Brady am	35	OSHA	Kay am	41
	Higginbottom pm	36	Pain Management	Okeson pm	47
	Priest am/pm	39, 44	Pediatric Dentistry	CHOA am/pm	29
	Heymann am/pm	44, 45	Periodontics	Allen am/pm	33
	Silverstein pm	44		Donley am/pm	34, 43
CPR	am/pm	33		Shamardi am	42
Dental Assisting	Product Showcase am/pm	35		Silverstein pm	44
Dentures	Turbyfill am	42		Braswell pm	50
	Folse am/pm	45, 36	Pharmacology	Crossley am	46
Diagnosis/Treatment Planning	Bregman am/pm	42, 37		Viola pm	48
Digital Dentistry/CAD-CAM	Kachalia am	35	Photography	Young am/pm	32
	Flucke pm	43	Practice Management	Blair am/pm	40, 42
Embezzlement/Fraud	Little am/pm	45, 47	G	Murphy pm	43
Emergencies in Dental Office	Edwab pm	37		Englehardt-Nash pm	47
Endodontics	Beach am/pm	33		Phillips pm	49
Equipment Maintenance	am/pm	35		Moss pm	49
Forensic Dentistry	Wood am/pm	46, 37	Prosthodontics	Huffines pm	30
Geriatrics	Gibson am	30		Sharifi am/pm	39, 36
3011441100	Huffines pm	30		Turbyfill pm	49
	Niessen am	42	Radiology	Graham am	35
G.O.L.D.	Anderson am	28	Restorative Dentistry	Brady am	35
G.O.L.D. PROGRAM	Christensen pm	28	neocorativo Bontion y	Cranham am/pm	39, 43
GRADUATES OF ** LAST DECADE	Jordan am	28		McDonald am/pm	39, 44
	Kachalia pm	28		Braun am/pm	40, 49
	Kerr am/pm	28		Geissberger pm	40, 47
	Moss am	28	Sleep Medicine	Spencer am/pm	46, 36
Health and Wellness	Smith am/pm	41, 48	Special Needs	Huffines am	40, 30
ricaltir and welliness	Geissberger am	41, 46	Technology	Phillips am	38
Hygiene	Raposa am	32	тестноюду	Flucke am/pm	45, 43
riygierie	Donley am	34	Tomporarios	Kleive am	34
		36	Temporaries TMD/TMJ	Okeson am	41
	Dewhirst pm Caperila am	39	נועון /עועו	Kraus am	47
	Davis am		Total Health Connection		39
Implant Dantietn	Silverstein am	41		Christensen am Huffines am	
Implant Dentistry		32	TOTAL	Viola am	40
Infantian Cambral	Higginbottom am/pm	45, 36	HEALTH		40
Infection Control	Molinari/Dewhirst am	32		Smith am	41
la a una a a	Molinari pm	48		Spolarich/Gurenlian am/pm	41, 43
Insurance	Blair am	40		Johnson am	42
Lab Tech Collaboration	Murphy am	43		Donley pm	43
Lanca Danilla	Fohey pm	47		Daley am	45
Laser Dentistry	Braswell am/pm	35, 50		Davis pm	48
	Cardoza am/pm	40, 37		Molinari pm	48
Marketing/Social Media	Cranham am	39		Smith pm	48
Materials/Techniques	Heymann pm	44		Crossley pm	49
	Priest pm	44	Women's Health	Niessen pm	50



G.O.L.D. 2.0 - Graduates of the Last Decade 2005 - 2015

G.O.L.D. PROGRAM

Course Fr500 | Fee: Dentists \$40, Dental Students No Fee

The New Dentist's Guide to Successful Practice Ownership

Dentists who have graduated in the last ten years face extraordinary challenges. Economic pressures, student debt, the lure of corporate dentistry and increased competition make the path to a successful independent practice much more difficult. Learn how to get on a path for success!



FRIDAY MARCH 18

PROGRAM AGENDA

8 – 8:30 a.m. Introduction & Welcome to G.O.L.D. 2.0

Ten Truths! Dr. Wayne Kerr

8:30 – 9:30 a.m. Success in Practice

Mr. Steve Anderson

9:30 – 10:30 a.m. Entrepreneurship

Mr. Wes Moss

10:30 – 10:45 a.m. BREAK

10:45 – 11:45 a.m. Practice Ownership...Starting off Right

Mr. Joseph Jordan

11:45 a.m. – 1 p.m. MENTORING LUNCH

1 – 2:30 p.m. Dentistry 101

Dr. Gordon Christensen

2:30 – 2:45 p.m. BREAK

2:45 – 3:45 p.m. 10 Things...

Dr. Parag Kachalia

3:45 – 4:30 p.m. Formulas for Success! & Wrap-Up Discussion

Dr. Wayne Kerr

4:30 – 5:30 p.m. NETWORKING RECEPTION





A Pediatric Oral Health Conference -The Importance of Early Intervention and Interdisciplinary Collaboration

Children's

TWO-DAY COURSE



Course Fr501 All Attendees Fee: \$130





Dr. David Rothman Dr. J.C. Shirley, Conference Moderator

FRIDAY, MARCH 18

8 a.m. Welcome

8:15 - 9 a.m. **Pediatric Dentistry – Introduction**

9 - 9:45 a.m. **Exam, Diagnosis and Treatment Planning for**

Infants and Children

9:45 - 10 a.m. **BREAK**

10 - 10:45 a.m. A Little Prevention Goes a Long Way!

10:45 - 11:30 a.m. **Behavior Guidance in Children**

Lunch (included in course fee) 11:30 a.m. - 1 p.m.

1 - 1:45 p.m. **Management of Dental Caries - Options and Treatment Planning**

Guidance of the Developing Dentition:Space Maintenance/Interceptive Orthodontics 1:45 - 2:30 p.m.

2:30 - 2:45 p.m. **BREAK**

2:45 - 4 p.m. **Diagnosing and Assessing Medical Emergencies in Children**

4 - 4:30 p.m. **Wrap-up and Panel Discussion**

SATURDAY, MARCH 19

Welcome/Introduction 8 a.m.

Improving Oral Health for Children - Early Intervention. 8:15 - 9:45 a.m.

Risk Assessment and the Role of the Pediatrician in

Improving Oral Health

9:45 - 10 a.m. BREAK

10 - 11:30 a.m. **Providing Oral Healthcare for Children with Special**

Healthcare Needs Using the Physician/Dentist Team

Cases - A Panel Discussion

11:30 - 12:30 p.m. Wrap-up and Panel Discussion







THREE-DAY COURSE

Dr. Gretchen Gibson Course Fr236 9:30 a.m. – 12:30 p.m. All Attendees

Fee: Dentists \$80, All others \$50

Reducing the Stress in Treatment Planning for Seniors

Treatment planning for seniors often requires assessment and accounting for complex issues. These issues encompass dental, medical, social and ethical components in varying combinations. Regardless of the issues, there is an evidence-based and structured way to approach them each time you encounter an older patient. Learn to use a case-based approach to walk through an algorithm for treatment planning that will take many scenarios into consideration.

Dr. Randy F. Huffines Course Fr237 1:30 – 4:30 p.m.

D H A ST

Fee: Dentists \$80, All others \$50

Prosthodontic Pearls

Removable prosthodontics is both an art and a science. Many useful techniques are not found in textbooks, but are passed down by colleagues, laboratory technicians or residency programs. Discover practical pearls accumulated over the years that make removables faster, better and simpler. Learn techniques in the areas of repairs, impressions, implant-retained overdentures and interocclusal records. The focus will include patient management, healing long-abused tissues, relines, esthetic dilemmas, post-insertion troubleshooting, overlay partials, preprosthetic surgery and more that you can immediately use in your practice.

Note: Be sure to attend the panel discussion on Saturday (see page 60).

Mini-Residency: Cone Beam Technology and Anatomy



TWO-DAY COURSE

Dr. Dale Miles Course Fr289 8:30 – 11:30 a.m.

D

Fee: Dentists \$80, All others \$50

Basic Principles of Cone Beam CT: "It's NOT Brain Surgery!"

What is Cone Beam CT or Cone Beam Imaging? How does it work? How would I use it? We use x-ray imaging every day in our office to help our clinical treatment decisions. Now the most amazing, cost effective method – Cone Beam Imaging – the principles are simply explained by Dr. Miles as well as advantages, dose considerations and some applications? Come see these incredible images and learn how to treat your patients more efficiently, expertly and confidently using this technology. This part of the course covers principles, x-ray dose considerations, uses of CBCT and some liability concerns.

Dr. Dale Miles Course Fr 290 1 – 4 p.m.

D

Fee: Dentists \$80, All others \$50

Cone Beam CT: "More than 50 Shades of Gray!"

Why all the "buzz" about Cone Beam Imaging? Is this imaging modality better than what I'm using now? Why would I need it for my practice? What are my liabilities? We use imaging every day in our office to help our clinical treatment decisions. Now there are amazing, cost effective "CT" devices for dentistry to help you in your practice. Dr. Miles will present principles and applications of dentistry's newest and most advanced imaging technology – Cone Beam VT (volumetric tomography). He has interpreted over 17,000 cases using cone beam data volumes from almost every cone beam machine. Come learn how to treat your patients more efficiently, expertly and confidently by employing this technology. Learn how to reduce your diagnostic liability. See how cost effective this technology can be. This part of the course covers applications of CBCT, how to review your scans and reporting.

Dermal Filler Training for Every Practice OnDemand Training Module

ONE-DAY COURSE

Dr. Louis Malcmacher

Course Fr125 8 a.m. – 5 p.m. (one hour lunch break)

D H A

Fees:
Dentists: \$1,797
Staff/Team: \$390

Additional Charges Paid during the course

Juvederm Ultra XC: \$290 each (price subject to change)
Juvederm Ultra Plus XC: \$320 each (price subject to change)

COURSE OBJECTIVES:

- Patient assessment and consultation for dermal fillers
- Indications and contraindications for these techniques
- Anatomy of the head, neck and in depth instruction in the oral and maxillofacial structures including the neurophysiology, musculature and circulatory system
- Learn the physiology and pharmacology of oral and maxillo-facial injectable treatment
- Review of sterile technique as it relates to the use of injectable pharmacologic agents
- Safety and risk issues for dermal fillers injectable therapy
- Integrating dermal filler therapy into therapeutic and esthetic treatment plans
- Beautiful lip enhancement and how to avoid giving your patients "duck" lips
- Enhancing the cupids bow to create a beautiful lip
- Volumizing the nasolabial folds, marionette lines, mentalis region and lifting up the corners of the mouth using anatomical landmarks

- Smoothing lip lines and eliminating vertical "smokers" lines
- Learn the best treatment techniques including anatomical muscle sites, muscle depths, proper preparation and dilution for the best oral and maxillo-facial esthetic outcomes
- Knowledge of possible adverse reactions, how to avoid adverse reactions and management and treatment of possible complications
- Patient evaluation for best dento-facial esthetic and therapeutic outcomes
- Live patient hands-on training including diagnosis, treatment planning and proper dosing and delivery dermal fillers
- Proper fee structures for oral and maxillo-facial injectable treatment
- Observe many model patients during the day
- One on one comprehensive mentored instruction as you work hands-on your model patient
- Understanding and incorporating oral and maxillo-facial treatment into your daily practice

SUGGESTED AUDIENCE

OFFICE STAFF

D DENTISTS
H HYGIENISTS
A ASSISTANTS
ST STUDENTS

LT LABORATORY TECHNICIANS
SP SPOUSES

All Attendees

New Speaker at Hinman

Total Health Connection





Dr. Neil Warshawsky

Course Fr126 8 – 11 a.m.

Repeated from Thursday (Th119)

D A ST Fee: \$325

A Practical Approach to Building Clear Aligners for Tooth Movement

Design and build several real patient cases using the Minor Tooth Movement Technique. This hands-on technique is easy to master and implement in one's office after completing this course. All tools to be successful will be provided to perform these activities. Bring actual patient cases from your private practice.

Note: Course Th308 is a prerequisite for this course.

Ms. Nancy Dewhirst & Dr. John A. Molinari Course Fr127 8:30 – 11:30 a.m.

D H A ST Fee: \$145

Infection Control Workshop

Experience different infection control techniques and products in this lively, interactive, hands-on workshop! Go home with a bag of samples and many new ideas! Better understand infection control concepts and how to evaluate products and techniques for hand hygiene, surface cleaning and disinfection, equipment and instrument asepsis, dental waterlines and personal barriers to get maximum effectiveness from your infection control efforts.

Dr. Mark T. Murphy

Course Fr128 8:30 – 11:30 a.m.

D A LT ST Fee: \$145

Evidence-Based Shade Communication

This lecture will help transform your language and use of shade determinants into an evidence-based 3-D system. By combining the science of color and/or current spectrophotometric technology, you will save time, reduce remakes and communicate fluidly with your laboratory technician across all tooth replacement materials. The Vita EZ Shade Compact will be demonstrated as a 3-D color management tool in restorative dentistry.



D H **ST** Fee: \$145

Advanced Biofilm Management: The Power of Three

Discover a new state-of-the-art biofilm management protocol that includes a clinically advanced combination of three powerful components: hand scaling, power scaling and air polishing. This course will include a clinical data review on both supra- and subgingival air polishing and provide an overview of the technological and clinical differences between magnetorestrictive and piezoelectric scalers. An opportunity to use both types of power scaling devices will be provided.

Dr. Lee H. Silverstein

Course Fr130 8:30 – 11:30 a.m.

D A ST

Fee: \$350 (One dental assistant can register with dentist at no charge, any additional dental assistants can register for \$125)

Basic Dental Implant Fixture Placement in Pig Jaws

Experience how to place an immediate dental implant fixture following the atraumatic removal of a tooth. This user-friendly, hands-on course will help the dental team become comfortable using a dental implant motor and dental implant surgical placement kit. See how the dentist and assistant must work together to place dental implants in edentulous sites without adjacent teeth to help determine the proper angulation.

Dr. Richard Young Course Fr131 8:30 – 11:30 a.m. **Course Fr132** 1 – 4 p.m. (Repeat)

D H A ST Fee: \$245

Dental Digital Photography for the 2016 Dental Practice

This hands-on workshop will present a simplified yet artistic approach to digital dental photography. Attractive dental photographs, which are used to communicate with patients, laboratories and specialists and for social media marketing, are imperative. Intraoral and portrait techniques using available dental camera systems, accessories and software will be demonstrated.

Note: If you have a digital dental camera, please bring it to the class. If available, please bring cheek retractors and an occlusal or quadrant photographic mirror.

Dr. Edward P. Allen Course Fr133 8:30 a.m. - 4 p.m.

D H A ST Fee: \$425



How Do YOU Treat Cervical Lesions?

Treatment of cervical lesions is often a perplexing problem for the restorative dentist, especially when the lesion is associated with gingival recession. When is a restoration indicated and when should you graft? This hands-on workshop will present guidelines and surgical techniques for appropriate treatment for three types of cervical lesions: 1) carious, 2) non-carious and 3) previously restored lesions. A minimally invasive surgical technique for correction of gingival recession associated with cervical lesions will be shown and performed on models by participants.

Lunch is on your own from 11:30 a.m. – 1 p.m.

Dr. Henry A. Gremillion Course Fr134 8:30 a.m. - 4 p.m.

D ST Fee: \$895



Anatomy of the Masticatory System: Clinical Application and Dissection of a Cadaver

This unique hands-on program will be a limited-attendance detailed dissection of the superficial structures of the face, the masticatory musculature and the temporomandibular joint. Relationships to routine dental assessment and clinical procedures will be highlighted. Participants in the dissection workshop will work in pairs, each pair dissecting one half of a provided cadaver specimen.

Lunch is on your own from 11:30 a.m. – 1 p.m.

Note: Course Th391 is a prerequisite for this course.

Cardiopulmonary Resuscitation Re-Certification

Course Fr135 9 a.m. - 12 p.m.

Course Fr136 1:30 – 4:30 p.m. (Repeat)

All Attendees Fee: \$75

The American Heart Association (AHA) has issued revisions concerning the standards and techniques for CPR re-certification. Everyone previously trained in CPR now needs to know the new methods. This course is designed for those needing CPR re-certification; it is not for someone learning CPR for the first time. It will include a written exam and hands on practice. You must have had CPR training within the last three years. Successful completion of each testing station and the written exam is necessary to satisfy license requirements. An online study guide is made available to those attendees who pre-register. Participants should review this material prior to arrival.

Note: Certification is valid for two years.



Dr. David A. Beach Course Fr137 9 a.m. - 12 p.m. **Course Fr138** 1:30 – 4:30 p.m. (Repeat)

D A

Fee: \$345

Cutting-Edge Endodontics: Advances in Biomechanical Preparation

Gain hands-on experience while learning the latest concepts and advances in endodontic instrumentation and irrigation. Participants should bring six extracted teeth with access preparations already made and canal orifices located. Learn to remove the smear layer effectively and improve canal cleanliness. Personally compare the various advances in rotary file design, motion and metallurgy. This hands-on course is the best way for you to discover how to instrument canals more predictably and efficiently.

SUGGESTED AUDIENCE



DENTISTS HYGIENISTS ASSISTANTS STUDENTS

OS OFFICE STAFF

LABORATORY TECHNICIANS SPOUSES All Attendees





Dr. Raymond Choi

Course Fr139 9 a.m. – 12 p.m. (Repeat)

Course Fr140 1:30 – 4:30 p.m.

(Repeated from Thursday (Th117)

D LT ST Fee: \$345

Mini Dental Implants for Every General Dentist: Improving Quality of Life for Edentulous Patients

This course is a hands-on introduction to mini dental implants, including indications, contraindications, case selection strategy and clinical protocols. Gain experience in surgical placement of mini implants by placing them in a typodont model. Mini implants can improve general health and quality of life for our edentulous patients. Discover how mini implants can significantly improve the function of loose dentures in a minimally invasive fashion that is often more affordable than other implant treatment options.



Dr. David Clark Course Fr141 9 a.m. - 12 p.m. Course Fr142 1:30 - 4:30 p.m. (Repeat)

D A ST Fee: \$295

Better, Faster, Prettier Composites

Experience a unique hands-on approach to modern resin dentistry. Direct composites are underappreciated in today's world of implants and computer-assisted ceramics. Yet composite can be the least invasive, most natural and most wonderfully esthetic of all restorations. You will perform injection molding to create ideal margins, rounded emergence profiles and mirror-smooth restorations in critical challenging situations: deep anterior caries and black triangles. Participants will learn to use heated composite with special step-down tips.



Dr. Timothy Donley

Course Fr143 9 a.m. - 12 p.m.

Repeated from Thursday (Th122)

D H ST Fee: \$195

Ultrasonics and the Ultimate Periodontal Debridement

Based on evidence-based protocols to maximize the chance of resolving patients' periodontal disease, this hands-on training is intended to enable you to develop maximum confidence in your debridement skills. Learn the answers to the key clinical questions. Which device? Which inserts? What settings? Which sites? How to use properly? Leave with the knowledge and skills to achieve a vast improvement in periodontal outcomes for your patients.

Dr. Robert R. Edwab Course Fr144 9 a.m. - 12 p.m.

Repeated from Thursday (Th103 & Th104)

D

Fee: \$350

Hands-On Oral Surgery Workshop for the General Practitioner

This hands-on course will give participants the chance to broaden their scope of practice by making oral surgery more enjoyable and predictable. Fresh pig mandibles will be used for soft tissue surgery and suturing. Training will include the proper use of cowhorn and ash forceps and rongeurs for extractions, in addition to alveoplasty and root-removal techniques.

Dr. Mark Kleive Course Fr145 9 a.m. - 12 p.m.

Repeated from Thursday (Th118)

D H A ST Fee: \$195

Exquisite Temporaries Made Simple

Experience the advantages of using chemical cure composite resins (bis-acrylates) and the proper technique to fabricate temporaries that closely match the desired final restorations, including shape, surface texture and polish. The opportunity to improve patient function, practice efficiency, and communication with the laboratory technician exists if we pay attention to modern materials and techniques.

SUGGESTED AUDIENCE

DENTISTS HYGIENISTS

ASSISTANTS STUDENTS

OS OFFICE STAFF

LABORATORY TECHNICIANS SP SPOUSES

All Attendees

New Speaker at Hinman



Preventive Equipment Maintenance Course Fr146 9:30 a.m. – 12:30 p.m.

Course Fr147 1:30 – 4:30 p.m. (Repeat)

Repeated from Thursday (Th108 & Th109)

All Attendees
Fee: \$80

Service technicians from local dental supply companies will cover basic preventive maintenance and safety requirements for dental office equipment. Participants will learn how to properly maintain air compressors, vacuum systems, autoclaves, cavitrons, prophy jets, handpieces, X-ray processors and digital sensors. The presentation will also address how to change o-rings in a leaking air/water syringe and solve many other maintenance issues that crop up in every dental office.

Dental Assistant Product Showcase – Trends in Dentistry Course Fr148 9:30 a.m. – 12:30 p.m. Course Fr149 1:30 – 4:30 p.m. (Repeat)

Repeated on Saturday (Sa168)

Α

Fee: \$60

Join the Dental Assistants Foundation (DAF) in this interactive learning experience for dental assistants. Join representatives from leading dental companies as they introduce products and services available in the treatment of patients. You will leave energized and with product samples to share with your team as you strive for better treatment options. Come celebrate the dental assistant with awesome door prizes just for you.

Dr. Lee Ann Brady Course Fr150 9:30 a.m. – 12:30 p.m.

Repeated from Thursday (Th111)

D A LT ST Fee: \$325

Anterior Preparation Design

Highly skilled professionals like musicians and athletes spend the majority of their life practicing. Most of what we call "practice" is actually performance. When was the last time you picked up a typodont and a handpiece and practiced? The preps you learned in dental school may not be letting you get the best from today's materials. Use this hands-on workshop to practice the latest in anterior preparation design.

Dr. Laura D. Braswell
Course Fr151 9:30 a.m. – 12:30 p.m.

Repeated on Saturday (Sa169)

D H A ST Fee: \$295

Try Before You Buy! How to Choose the Right Laser for Your Dental Practice

You know you need a laser, but there are so many choices on the Hinman exhibit floor! This hands-on course will help you determine what type of laser will best suit your needs and will provide the opportunity to try different makes and models in a controlled environment. After a brief lecture on laser basics and safety guidelines, several laser users will provide individual instruction as you move to ten different stations. After procedures are shown from clinical cases, you can try the same procedures on a pig jaw. This unique hands-on course is a must for dentists who want an overall introduction to what lasers can do for their practices.

Ms. Renee C. Graham Course Fr152 9:30 a.m. – 12:30 p.m.

Repeated from Thursday (Th110)

D H A ST Fee: \$175

Aiming for Success: Radiographic Techniques

Advances in technology have had a significant impact in the field of dental radiography. This workshop will help you understand the basic principles of intraoral radiography and the modifications to these principles required by new technology. Use these techniques with your current technology, whether that is film or digital, to produce quality diagnostic images on the first exposure.

Dr. Parag Kachalia Course Fr153 9:30 a.m. – 12:30 p.m.

Repeated on Saturday (Sa170)

D A LT ST Fee: \$295

Unleash Your Inner Child-Come Play with the CAD/CAM Technology You Have Been Wondering About

What's the best way to see firsthand whether CAD/CAM dentistry is appropriate for your office? Use this unique hands-on course to rotate through multiple stations and be exposed to various digital scanning systems as well as multiple milling systems. Apply your clinical experience with this introductory overview and summary to develop strategies for implementing these technologies into your practice.

FRIDAY MARCH 18

Dr. Gregory J. Folse Course Fr154 12 – 3 p.m.

Repeated from Thursday (Th112)

D A LT ST Fee: \$345

Difficult Denture Patients: Real-World Solutions Hands-On Workshop

This participatory course provides hands-on experience with modified impression and border-molding techniques, highly efficient and precise occlusal rim procedures (5-10 minutes chair time) and formulation of patient-specific occlusal schemes. Once applied, these unique treatment techniques will decrease treatment and chair time, decrease adjustment rates and increase denture success in your practice.

Note: Course Fr333 is a prerequisite for this course.

Ms. Nancy Dewhirst Course Fr155 1 – 4 p.m.

D H A ST Fee: \$130

Instrument Sharpening: Never a Dull Moment

This course is guaranteed to keep you on edge. With a keen eye and precise control, learn how to create exquisitely sharp edges while preserving original instrument design and shape by using a variety of hand and mechanical techniques and devices, loupes and lights. You will leave with new instruments, as well as an understanding of the key geometrical relationships between instrument surfaces and edges, which is important for all sharpening techniques.

Dr. Nader Sharifi
Course Fr156 1 – 4 p.m.

D LT ST Fee: \$350

Something Old, Something New: Partial Dentures with Implants or Attachments

Partial dentures can be a challenge sometimes. This hands-on workshop will help you deliver esthetic, comfortable RPDs. You will develop a clear understanding of how attachments and implants interact. Participants will review state-of-the-art procedures for impression-making to ensure simple, easy results in a clinical setting. You will practice picking up attachments on a model that you can take home to be used as a patient demonstration model.

Dr. Frank L. Higginbottom Course Fr157 1:30 – 4:30 p.m.

Repeated on Saturday (Sa167)

D A LT ST Fee: \$340

Implant Esthetics Workshop

This hands-on course will give you a unique opportunity to improve your clinician skills. Using a maxillary model with tissue-level and bone-level implants, participants will select and place abutments, attach impression copings and make an impression. You will fabricate cemented and screw-retained provisional restorations. In addition, you will make a custom impression coping to construct an anatomic soft-tissue model for laboratory communication.

Dr. Jamison R. Spencer Course Fr158 1:30 – 4:30 p.m.

Repeated from Thursday (Th116)

D A LT ST Fee: \$345

Hands-On Dental Sleep Medicine

Dental sleep medicine is an exciting and growing field. This hands-on course is for those who already have a basic understanding of dental sleep medicine principles, or who attend Dr. Spencer's didactic lecture on dental sleep medicine. The pros and cons of various popular FDA-approved appliances will be discussed, along with guidance for selecting the right appliance for the right patient. Bite registration techniques and non-custom oral appliances will be discussed and demonstrated, as well as fabrication of a "morning repositioner."

Note: Course Fr341 is recommended prior to attending this course.



D DENTISTS
H HYGIENISTS
A ASSISTANTS

ST STUDENTS
OS OFFICE STAFF

LT LABORATORY TECHNICIANS
SP SPOUSES

All Attendees



Total Health Connection



Dr. Jonathan A. Bregman Course Fr159 2 - 3:30 p.m. **All Attendees**


Fee: \$95



Enhanced Oral Cancer Detection: a Hands-On Experience

Use this unique hands-on opportunity to see, touch, feel and experience the new technologies that are available to enhance detection of oral cancer beyond the basic white light examination. Working with these six new technologies for improving early detection of oral cancer will improve your understanding of their possibilities and utilization and help you decide which to adapt to your practice. See how these new tools work in your hands.

Note: Course Fr262 is recommended prior to attending this course.



Dr. Anthony R. Cardoza Course Fr160 2 - 5 p.m.

Repeated from Thursday (Th121)

D H ST

Fee: \$325

21st-Century Laser-Assisted Dentistry: A Participatory Workshop

Take your practice to a higher level by integrating new laser technology. This hands-on workshop is for the dentist/dental hygienist and covers several laser applications. Taught by both a certified laser dentist and a laser dental hygienist, this program covers laser applications, safety and physics. You will have the special opportunity to experience hands-on laser use using pig jaws and teeth for both soft-tissue and hard-tissue applications. You will use lasers for cavity preparation, soft-tissue ablation and bone ablation, as well as various hygiene procedures.

Note: Course Fr250 is recommended for this course.

Dr. Robert R. Edwab **Course Fr161** 2 – 5 p.m. **All Attendees**

Fee: \$265

Treating Medical Emergencies in the Dental Office: Hands-On Workshop for the Entire Team

Life threatening medical emergencies in the dental office can occur anytime. This course will cover common office emergencies seen in the dental office and how to evaluate a patient and determine who to treat and who to refer for a medical evaluation. You will be able to recognize patients who have a tendency to cause medical emergencies and how to modify their treatment plan. Learn how to make your own emergency kit, identify an emergency and perform the appropriate treatment. Discover the most appropriate drugs for a dentist to have, determine proper dosages and see how to administer them.



Dr. James Wood Course Fr162 2 - 5 p.m

All Attendees Fee: \$260

Forensic Dentistry—Computer Identification Workshop

Experience some of the challenges that dentists face in identifying disaster victims in this fast-paced interactive workshop. Become acquainted with forensic dental mass disaster protocols. The hands-on computer exercise allows you to participate in dental identification of victims of a mock airplane disaster by developing, entering and comparing dental information.



37

Ms. Laci L. Phillips Course Fr238 9 a.m. - 12 p.m.

Repeated from Thursday (Th201)

All Attendees Fee: \$120

Microsoft in Your Office; Turning Data into Practice Profits

Anyone can generate reports, let's generate profits! This interactive class will help you harness the power of your data. Using the Microsoft Office suite of products and data points from your practice management software, discover how to create and use data to make better business decisions for your team and your practice. You will learn key tips for working with Microsoft Excel, Word and Outlook and walk away with sample worksheets for business analytics that you can start using immediately.



Ms. Lillian J. Caperila

Course Fr239 1:30 - 4:30 p.m.

All Attendees

Fee: \$125

Effective Whitening Strategies for the Next Decade

Learn a comprehensive approach to offering cosmetic whitening efficiently and cost-effectively in your practice. Cosmetic whitening can complement high-quality, minimally invasive dentistry as a practice builder and patient satisfaction tool. You may incorrectly assume that elective procedures such as "teeth bleaching" are not a valued or affordable service sought by our patients. On the contrary, they believe that esthetic services are equally important in their overall health-care maintenance, especially when provided by a highly educated staff.









DENTISTS

HYGIENISTS

ASSISTANTS

STUDENTS OFFICE STAFF

LABORATORY TECHNICIANS

SP SPOUSES **All Attendees**





Course Fr240 8 - 11 a.m. All Attendees

Fee: Dentists \$80, All others \$50

The Changing Face of Dental Hygiene: "Expert Clinician, Skilled Motivator and Preventive Specialist"

Hygienists are practicing at a time of rapidly accelerating expectations. Explore the changing trends in health-care delivery in the United States and the integral role the dental hygienist plays in your patient's overall health. To prepare for this evolving model, it is of key importance for all hygienists to increase their skills in patient motivation and advanced instrumentation and effectively implement these skills into the dynamics of any practice setting.

Dr. Gordon J. Christensen Course Fr241 8 – 11 a.m.

All Attendees

Fee: Dentists \$80, All others \$50

Controversies in Dentistry Influencing Health - 2016

Analyze the most frequently encountered controversies and clinical frustrations and their solutions. Among many questions to be considered are: When to choose perio surgery or conservative procedures? When to extract an asymptomatic endo tooth? Are bonding materials equally effective? Which are the most adequate tooth-colored crowns? Which are the smoothest composites? When to extract a perio-involved tooth? How about bonding old composite to new composite? Which is better: stainless steel vs. zirconia crowns for pedo? Hear the latest about these and many other questions that you face every day in your practice.

Dr. John C. Cranham Course Fr242 8 – 11 a.m. All Attendees

Fee: Dentists \$80, All others \$50

Building, Managing and Marketing the Cosmetic/ Restorative Practice

Changes in the marketplace require us to improve communication with our patients and with the dental laboratory. We must learn new procedures and how to work with new materials. All members of the dental team need to be aware of these exciting new times and have the tools to build the practice of their dreams.

Dr. Thomas R. McDonald Course Fr243 8 – 11 a.m.

D H A ST

Fee: Dentists \$80, All others \$50

Staging Complex Restorative Cases: Putting Things in the Proper Order

Modern dentists have developed vast knowledge in esthetics, occlusion and restorative dentistry. However, when presented with a complex case, many clinicians have difficulty deciding where to start and what is the proper sequence for treatment. Learn to apply a time-tested system for diagnosis and treatment sequencing of complex esthetic-restorative cases, with an emphasis on segmental restoration. This approach is often more technically achievable for the clinician and an important step toward efficiency in today's economy.

Dr. George F. Priest Course Fr244 8 – 11 a.m.

D H A ST

Fee: Dentists \$80, All others \$50

Smile-Line Rejuvenation: Innovative Crown Protocols that Challenge Old Standards

Novel materials and procedures have altered long-standing techniques of crown restoration. Today's methods and materials enable you to achieve the goals of esthetic and healthy smiles more effectively while preserving tooth structure. Understand the influence of esthetics on jaw relations and smile design, diagnostic waxing and scripted digital imaging for e-color communication. Use provisional restorations as the esthetic template, retraction and impression/intraoral scanning procedures and coherent steps to restoration that simplify the process of complete rehabilitation with crowns.

Dr. Nader Sharifi Course Fr245 8 – 11 a.m.

D LT ST

Fee: Dentists \$80, All others \$50

A Partial Course on Partial Dentures

Learn every nuance regarding the planning, fabrication and delivery of removable partial dentures. Review conventional RPDs, rotational-path designs, attachment RPDs and even implant-assisted RPDs. Improve every aspect of removable prosthodontics for your practice. Discover state-of-the-art procedures for impression-making to ensure simple, easy results in a clinical setting for conventional RPDs as well as the most complex attachment or implant-assisted RPD envisioned. Simplify partial denture framework designs with basic rules that you can always apply–always.



Dr. Thomas Viola



Course Fr246 8 – 11 a.m.

All Attendees

Fee: Dentists \$80, All others \$50

Just Breathe: Dental Considerations in the Treatment of Chronic Obstructive Pulmonary Disease

Chronic obstructive pulmonary disease (COPD) is a leading cause of death in the United States. This program will provide you with an overview of COPD, the medications used in its management, and the impact of the disease and its treatment on dental therapy. Update your understanding of the pathophysiology of COPD (emphysema and chronic bronchitis) and the treatment options available.

Dr. Charles Blair Course Fr247 8:30 – 11:30 a.m. All Attendees

Fee: Dentists \$80, All others \$50

Top How-To Tips for Structuring the "Ideal" Practice

What is the "ideal" practice? Is it 10 staff members? Is it minimal staff members? What balance of practice monitors yields the most efficient and productive mix? Find out the "secrets" to an efficient, high-grossing practice with a true 40% net. Discover how to optimize practice production and staffing and work "banker's hours." Several thousand practices were analyzed and a "common thread" was identified to maximize your productivity and decrease your stress. Attend this information-packed presentation to change your life!

Dr. Patricia Blanton Course Fr248 8:30 – 11:30 a.m.

D H A ST

Fee: Dentists \$80, All others \$50

Your Patient's Face

Take a new look at the structures that make up the face. Clinical situations such as retrograde venous flow, hematoma formation, sensory and motor nerve deficits, facial paralysis and spread of infection will be discussed relative to facial structure. Gain an updated understanding of the trigeminal nerves and the facial nerves, which are the major sensory and motor nerves of the face. Improve your visual concept of the highly vascular nature of the human face and explore the anatomical relationships of the "face" to the depths of the head as well as the rest of the body.



D II A JI

Fee: Dentists \$80, All others \$50

The New Era of All-Ceramic Crowns

Discover the most current applicable information on all-ceramic crowns. Although PFM crowns have been around for a long time and have served the profession well, the desire for beautiful, metal-free crowns has been overwhelming the marketplace. There have never been such amazing options to place exquisite all-ceramic crowns. You must be savvy about the ceramic crown systems available from the dental lab, which is a key link. This comprehensive course deals with the very latest dental materials, equipment and lab products available to help ensure success.

Dr. Anthony R. Cardoza Course Fr250 8:30 - 11:30 a.m.

Repeated from Thursday (Th214)

D H A ST

Fee: Dentists \$80, All others \$50

21st-Century Laser-Assisted Dentistry

Contrasting the daily challenges faced in conventional delivery of a variety of dental procedures with the solutions offered through laser-assisted dentistry, this course is designed for the dentist/dental hygienist and covers various laser applications. These general applications include cavity preparation, several soft-tissue procedures, endodontic preparation and bony procedures, including crown lengthening and tori reduction. In addition, laser dental hygiene applications will be discussed in detail. See examples of these procedures using both the diode laser and the hard-tissue laser.

Note: This course is recommended prior to attending course Fr160.

Dr. Randy F. Huffines Course Fr251 8:30 – 11:30 a.m. All Attendees

Fee: Dentists \$80, All others \$50

Simplifying the Medically Complex Patient

Millions of dental patients have significant medical conditions that impact their treatment. Unfortunately, the dental literature is full of myths and unnecessarily complicated regimens for managing these patients. Discover practical clinical strategies to make this part of your practice rewarding, efficient, predictable and less stressful. Learn how to simplify the treatment of patients with cardiovascular disease, diabetes, Alzheimer's, organ transplantation, bleeding disorders, cancer, respiratory problems and hypertension. Know what medication interactions you need to avoid. You will be given free access to online resources you can use in your practice.

Ms. Laney Kay

Course Fr252 8:30 - 11:30 a.m.

Repeated from Thursday (Th223) & on Saturday (Sa287)

All Attendees

Fee: Dentists \$80, All others \$50

Blood, Spit and Fears: a Painless OSHA Update

Let's face it, most OSHA training courses are anything but fun. But this class is! It's fun, it's fast, it's informative and it satisfies annual OSHA requirements. We'll cover the newest infection-control guidelines, new disease information, HIPAA highlights and other relevant regulations.

Dr. Jeffrey P. Okeson Course Fr253 8:30 - 11:30 a.m.

Repeated from Thursday (Th229)

D H A LT ST

Fee: Dentists \$80, All Others \$50

The Clinical Management of TMD

The management of TMD can be quite challenging. You must use the latest scientific findings to best select the correct treatment options for your patient. The management of both muscle and intracapsular disorders and the use of occlusal appliances will be discussed. This presentation will place special emphasis on the critical issue of knowing when occlusal changes are indicated and when they are not. Update your concepts on this challenging clinical issue.

Ms. Pamela Smith Course Fr254 8:30 - 11:30 a.m.

All Attendees

Fee: Dentists \$80. All others \$50

Seven Secrets to Living Well

Discover the Seven Secrets to soar past fatigue, boost energy, shed the stress response and reclaim enthusiasm and energy for life. Don't let weight gain, stress, low libido, mood swings, fuzzy thinking, irritability, sleep disorders and increased susceptibility to illness and inflammation become your "new normal." Be equipped with the most current research that uses S.M.A.R.T. Nutrition, Spice and Sauvignon, Sweat, Sex, Sleep, Sunshine and Soul Food-the power for peak performance living for life.

SUGGESTED AUDIENCE

DENTISTS D **HYGIENISTS ASSISTANTS STUDENTS OS OFFICE STAFF** **LABORATORY TECHNICIANS SPOUSES**

All Attendees

New Speaker at Hinman

Total Health Connection





Course Fr255 8:30 - 11:30 a.m.

All Attendees

Fee: Dentists \$80, All others \$50

Stats, Facts, Myths and Downright Lies!

Ever wonder if what you are reading in the literature or hearing at scientific conferences is correct? Review health information and decipher it to determine what statements are true and which ones might be stretching the facts! See how to apply current information in your practice setting to make oral health education and treatment relevant to your patients.

Note: Part 2 of this course will be offered on Friday afternoon (Fr268).

Dr. John A. Svirsky

Course Fr256 8:30 - 11:30 a.m.

D H A ST

Fee: Dentists \$80. All others \$50

Tumors are Things That Grow Bump in the Night

This new course developed for the 2016 Hinman Dental Meeting will cover bumps in their entire splendor from pyogenic granulomas to soft tissue sarcomas. It will review everything that you have forgotten since school. Areas covered will include common benign tumors, gingival growths, syndromes that grow tumors, hemangiomas and metastatic lesions to the oral cavity. Be prepared for a memorable oral pathology experience.

Ms. Karen Davis

Course Fr257 9 a.m. - 12 p.m.

D H ST

Fee: Dentists \$80, All others \$50

Upsetting the Underworld of Biofilms with Subgingival Air Polishing & Salivary Diagnostics

What if you could gain an additional 10 minutes of time during hygiene visits? What if you could individualize treatment for your patients based upon information you learn from their saliva? Learn how to alter your protocols to include biofilm management with subgingival air polishing devices and low-abrasive powders to provide more comfortable biofilm removal that is significantly more efficient. Discover how integration of salivary diagnostics can personalize care, improve risk assessments and help manage disease.



Dr. Bart Johnson



Course Fr258 9 a.m. – 12 p.m.

All Attendees

Fee: Dentists \$80, All others \$50

Hematology: How to Control the Red Stuff

Some dentists and hygienists actually make their patients bleed! And many of those patients are anticoagulated! What's with that? Review the normal clotting process, the various new and old anticoagulants, and several procoagulant surgical products. Medical histories show warfarin is sunsetting due to better anticoagulant drugs such as direct thrombin inhibitors, xabans, platelet inhibitors and more. In very practical terms, you will learn about these medications and how best to plan your procedures so that blood loss is minimal and predictable.

Dr. Linda C. Niessen Course Fr259 9 a.m. - 12 p.m. **All Attendees**

Fee: Dentists \$80. All others \$50

Caring for Medically Complex Older Adults

As today's adults reach 70, 80 and 90, many expect to maintain their natural dentition throughout life. Oral health doesn't have to decline in the face of chronic disease and medication usage, but sometimes it takes more time and care. The linkages between oral health and systemic disease become evident in these older adults. This program will discuss the oral health needs of a medically complex older population and identifies the linkages between chronic diseases, multiple medications and oral health.



Dr. Sam Shamardi

Course Fr260 9 a.m. – 12 p.m.

All Attendees

Fee: Dentists \$80. All others \$50

A Team-Based Approach to Understanding Periodontal **Diagnosis and Treatment Planning**

Look in depth at clinical and radiographic methods to diagnose periodontal disease along with literature showing the significance that this disease has for overall systemic health. Periodontitis today affects over 50% of the population, yet proper diagnosis and treatment planning remains a significant challenge.

SUGGESTED AUDIENCE



LABORATORY TECHNICIANS LT **SP SPOUSES**

All Attendees





Dr. Walter F. Turbyfill Course Fr261 9 a.m. - 12 p.m.

D A LT ST

Fee: Dentists \$80, All others \$50

Maxillary Complete Denture that Functions with Mandibular Natural Teeth

The proper function of a maxillary complete denture opposing mandibular natural teeth is generally misunderstood. When the occlusion is not stable, lower anterior teeth will destroy the maxillary bone. If there are implants in the lower arch, destruction of the maxillary bone will be more extensive. Bone loss can be prevented. See why the widespread use of plastic teeth in removable prosthetics is one of the worst things that has happened in recent years. Plastic teeth do not maintain a stable occlusion. Discover the best way to handle this challenge.



💫 Dr. Jonathan A Bregman

Course Fr262 9:30 a.m. - 12:30 p.m.

All Attendees

Fee: Dentists \$80. All others \$50

Enhanced Oral Cancer Detection: Guide Your Practice to Thrive while Saving Lives®

Learn how to create a "wow" patient experience through the effectively performed and communicated oral cancer screening examination. Explore the why and how of new tools available to enhance oral cancer screening. Oral cancer kills one person in the United States every hour. It's about time for these statistics to change. Leave with a written oral cancer detection protocol that you can use immediately.

Note: This course is recommended prior to attending course Fr159.

Dr. Charles Blair Course Fr263 1 - 4 p.m.

Repeated from Thursday (Th220)

All Attendees

Fee: Dentists \$80, All others \$50

Stay out of Jail: The Top Coding Errors

Coding and fee positioning errors are predictable in today's dental practice. Learn the top coding errors – and how not to make them! You will also receive new, valuable information on some of the "hot" sections of the CDT code, which you can use to identify and "fix" coding problems that lurk in your practice. Most practices can expect legitimate net increases in cash flow immediately by learning how to do it right.

Dr. Patricia Blanton

Course Fr264 1 – 4 p.m.

D H A ST

Fee: Dentists \$80, All others \$50

The Key to Profound Anesthesia: Anatomy

To be sure that your anesthesia is profound, you must thoroughly master the complexities of the relevant anatomy. Enhance your safe and effective use of maxillary and mandibular local anesthesia. Block injections, "inadequate anesthesia", "supplemental innervation" and "alternative routes" such as the Gow-Gates, Akinosi, intraosseous and intraligamentary routes will be detailed. Become thoroughly familiar with the anatomical complications of local anesthetic injections and how to avoid and manage them.

Dr. John C. Cranham Course Fr265 1 – 4 p.m. All Attendees

Fee: Dentists \$80, All others \$50

Timeless Principles in Restorative Dentistry

Dentistry is evolving at an incredibly rapid rate. Technological advances can mill crowns in 10 minutes, guide implants into a precise position, virtually analyze an occlusion and "print" a variety of devices that can help our patients. But with all these "methods" at our fingertips, the lines that define our treatment goals are beginning to get blurred. This course will nail down the necessary biologic, functional and esthetic goals that are at the cornerstone of every successful case. Strategies to visualize these goals will be illustrated, and why this is always the first step in treatment planning. Then and only then can a treatment method be selected. Special emphasis will be placed on how chairside cadcam, conebeam, lasers and other technologies fit in The Dawson Philosophy.

Dr. John C. Flucke Course Fr266 1 – 4 p.m.

D H A ST

Fee: Dentists \$80, All others \$50

Digital Caries Diagnosis & Devices

Are you seeing the "total picture" of your patients' caries status? New high-tech devices are on the market that will give you information about your patients that can change the way you practice. This course will give you practical information about the science behind caries as well as the science behind these new cutting-edge devices that can make finding, monitoring and treating dental decay more predictable and less stressful for both you and your patients.

Dr. Mark T. Murphy
Course Fr267 1 – 4 p.m.
All Attendees

Fee: Dentists \$80, All others \$50

Measuring the Right Stuff: The Three Drivers of Sustained Practice Growth and Success

Understand and apply sound business principles, strategies and metrics to help you and your team retain more patients, increase case acceptance and maximize new patient referrals. Improving your practice means doing more of the dentistry you know your patients need, having less stress and being in absolute balance clinically, financially and behaviorally. This workshop will use lectures, group exercises, easy spreadsheets to evaluate gaps, a survey of behavioral choices to close those gaps and various take-home training constructs to use.

Dr. Ann E. Spolarich & Pr. JoAnn Gurenlian Course Fr268 1 – 4 p.m.



All Attendees

Fee: Dentists \$80, All others \$50

More Stats, Myths, Facts and Downright Lies

Explore the science behind common beliefs and misperceptions that frame oral health care. Are e-cigarettes safer than cigarettes? Are all fluorides the same? Do patients with prosthetic joint implants require antibiotic pre-medication? Review evidence that supports or refutes current practices and evaluate what constitutes quality evidence.

Note: Part 1 of this course will be offered on Friday morning (Fr255).

Dr. Timothy Donley (Course Fr269 1:30 – 4:30 p.m.

All Attendees

Fee: Dentists \$80, All others \$50

How to Use the Oral Systemic Link to Help Your Patients and Your Practice

There has been an ever-increasing focus on the oral-systemic link in dentistry. Learn what we can now say about links between perio disease and heart disease, diabetes, pre-term low birth weight, arthritis, obesity, etc. You will see how to incorporate these findings into a risk-based approach to periodontal diagnosis and treatment that will work in your practice. You will leave with the knowledge and materials necessary to maximize the potential of your perio department.

FRIDAY MARCH 18

Dr. Harald O. Heymann Course Fr270 1:30 – 4:30 p.m.

Repeated from Thursday (Th228)

D A ST

Fee: Dentists \$80, All others \$50

Applied Principles and Treatments for Esthetic Success

Patients present with esthetic dilemmas involving tooth sizes, shapes, spacing and missing anterior teeth. What proven principles guide treatment planning for esthetic success? How do you best close interdental spaces and gingival triangles or determine the amounts of restorative additions? What about ortho and other perio considerations? What is the role of crown lengthening in esthetic success? Learn vital applied principles and treatments for esthetic dilemmas.

Dr. Thomas R. McDonald Course Fr271 1:30 – 4:30 p.m

D A LT ST

Fee: Dentists \$80, All others \$50

Anterior Tooth Positioning for Occlusion and Esthetics

The anterior teeth provide 98% of our esthetic requirements and 90% of our occlusal requirements. Proper shaping and positioning of the upper and lower anterior teeth are critical for the success and longevity of the restorative case. With modern ceramic materials, the chance for catastrophic failure due to incorrect shape and function is increased. Learn a protocol for the functional and esthetic positioning of the anterior segment of dentition as well as techniques for diagnosis, provisionalization and trial restoration.

Dr. George F. Priest Course Fr272 1:30 – 4:30 p.m.

Repeated from Thursday (Th215)

All Attendees

Fee: Dentists \$80, All others \$50

Progressive Veneer Techniques: New Materials and New Practices

Ceramic veneers are conservative options for oral enhancement that can transform a patient's appearance, self-esteem and overall well-being. Examine indications, progressive tooth preparation, retraction, impressions/intraoral scanning, retentive provisional restorations, tooth arrangements for accurate design of smile and facial esthetics and luting materials and techniques. Explore close collaboration with the orthodontist and periodontist. Materials that have evolved and proven to be effective over long-term use will be recommended, while emphasizing the close association between preparation and prosthetic excellence.

Dr. Lee H. Silverstein Course Fr273 1:30 – 4:30 p.m

All Attendees

Fee: Dentists \$80, All others \$50

Creating a Healthy Gingival Smile for Cosmetic Dentistry: Pearls for Success

Use this course to help the team update their understanding of the importance of a healthy gingival smile. The dentist, the dental assistant, the treatment coordinator and the dental hygienist will learn to recognize when a patient could have a much more appealing and healthy soft-tissue smile. The eyes can only see what the brain knows. Reteach the brain so that your eyes can visualize a healthy and happy smile and what great effect it can have for your patient. This course will especially assist hygienists to learn and diagnose gummy smiles.



Dr. Marc J. Geissberger Course Fr274 2 – 5 p.m.

All Attendees

Fee: Dentists \$80, All others \$50

Quarterbacking Difficult Restorative Cases in Tumultuous Financial Times

Most practices have experienced a decrease in revenue of between 10% and 25% over the last two years. Now more than ever, excellent communication, dazzling case presentations and a complete understanding of patients are essential for survival. Sharpen these necessary skills in patient communication, treatment plan development, and delivery that will propel you and your team to new levels of productivity and ultimately to improved patient care. Apply these skills to improve your management of complex restorative cases.

SUGGESTED AUDIENCE

D DENTISTS
H HYGIENISTS
A ASSISTANTS

A ASSISTANTS
ST STUDENTS

OS OFFICE STAFF

LT LABORATORY TECHNICIANS
SP SPOUSES

All Attendees

New Speaker at Hinman



Dr. John C. Flucke

Course Fr332 8 - 11 a.m.

All Attendees

No Fee

Day-to-Day Technology to Improve Your Practice

Learn about many technologies that can improve your efficiency and patient care. Discover how you can use digital operatories and high-tech devices to improve patient outcomes. There are many pieces in the "technology puzzle," but not all require a huge investment in financial resources or staff training. This course will also cover digital drug databases, advances in restoratives and insights into different products to decrease your stress level while raising your quality of care.

Dr. Gregory J. Folse Course Fr333 8 – 11 a.m.

Repeated from Thursday (Course Th300)

D A LT ST

No Fee

Difficult Denture Patients: Real-World Solutions

Dentures don't have to be so HARD! Performing basic, common procedures uncommonly well will not only make your patients happy, but can cut your clinical time and effort dramatically. Some tough denture patients do require special attention, understanding, and unique treatment approaches for successful patient outcomes. See these clinically based, detailed, modified techniques. Successful? Try 546 patients, 1,037 prostheses and only 123 adjustments.

Note: This course is a prerequisite for course Fr154.

Dr. Frank L. Higginbottom Course Fr334 8 – 11 a.m. D H A LT ST No Fee

Implants in Your Practice

Learn the latest about implant therapy today to provide your patients with predictable and esthetic results. Today, both tissue-level and bone-level implants are appropriate. The tissue-level implant has been very successful, making implant restorative dentistry simple using a cemented approach. Active implant surfaces and stable abutment connections impart very high predictability. Loading protocols have drastically changed through the years due to advances in surface technology. Time to restorations is definitely shorter today. Digital planning and placement, impressions and CAD/CAM restorations are a reality.

Dr. Pat Little

Course Fr335 8 – 11 a.m.

All Attendees

No Fee

Who's Spying on You and Your Patients?

You and your patients are increasingly being targeted by identity thieves, cyber-hackers, and scam artists of various types. Worse yet, medical identity theft is now the fastest growing and most lucrative form of identity theft. It is important to be aware of the dangers you face in a world where privacy is becoming harder to maintain. Learn how to protect yourself and your patients in the following areas: computer and Internet threats, types and modalities of identity theft, tablet and mobile phone security, social media privacy concerns and why low-tech identity theft is still alive and well.



Repeated from Thursday (Th304)

All Attendees
No Fee



HPV and Cancer: An Overview of Risk and Prevention

Learn the latest scientific overview of human papillomavirus (HPV) and its related health outcomes, including oropharyngeal cancer. Explore the epidemiology, risk factors and strategies for the primary and secondary prevention of HPV, and its potential outcomes. Furthermore, discover the potential roles for dental professionals to engage and educate our patients on the HPV and oropharyngeal cancer connection.

Dr. Harald O. Heymann Course Fr337 8:30 – 11:30 a.m. All Attendees No Fee

Conservative Concepts for Non-Extreme Makeovers!

Success is defined by patient satisfaction. How do you achieve optimal esthetics with minimal intervention? What treatment planning considerations are most important? Are no-prep veneers preferred? What tooth-whitening procedures really are best? How do you conservatively treat white spots? Learn sensible answers to many questions regarding the rapidly changing area of conservative esthetic dentistry. Hear the latest on whitening materials and techniques and learn step-by-step clinical procedures for preparation, temporization and delivery of successful ceramic veneers to apply to your practice.

FRIDAY MARCH 18

Dental and Hygiene New Product Forum Course Fr338 9 a.m. - 12 p.m. **All Attendees** No Fee

What is one of the best reasons to attend a dental meeting? To learn about the newest products! Stay on top of the wave and take a deep dive on the latest products the industry has to offer. Eighteen companies will present a new product or service and related research in an informative, obligation-free way. All presenting companies are on the exhibit floor for further information.

Dr. Harold L. Crossley Course Fr339 9 a.m. - 12 p.m. **All Attendees** No Fee

Clues to Your Patients' Health: The Most Common Physician-Prescribed Medications

Generic medications represent 75% of all prescriptions. Are they equivalent to brand-name medications? What is a biologic? Why are they so expensive? Do any of these medications impact my patients' dental treatment? Learn the indications, contraindications and side effects of the most commonly prescribed medications. Familiarity with these drugs will provide you with a better appreciation for the health profile of today's dental patient and help you to avoid liability.

Dr. Brian Novy Course Fr340 9 a.m. – 12 p.m. **All Attendees** No Fee

Can You Hear the Odontoblasts?

It's difficult to stick a patient's head in a scanning electron microscope. But if you could, what might you see and what would you learn about your clinical technique and dental materials? A whole other world exists at the end of our mirrors, explorers and handpieces... and it has the ability to impact overall health. Discover the hidden world that is the basis of our clinical practice.

Dr. Jamison R. Spencer Course Fr341 9 a.m. - 12 p.m.

Repeated from Thursday (Th302)

D H A LT ST No Fee

The Dentist's Role in the Evaluation, Diagnosis and **Management of Sleep Apnea**

The diagnosis and treatment of obstructive sleep apnea and snoring has exploded! Dentists are uniquely positioned to be instrumental in the screening, referral and management of patients with sleep apnea and snoring problems as part of a medical/dental team. Oral appliance therapy has become a first-line therapy for many patients and is often the only viable hope for patients who have given up on CPAP. Acquire the background and tools you need literally to save the lives of your patients with obstructive sleep apnea.

Note: This course is recommended prior to attending course Fr158.

Dr. James Wood Course Fr342 9 a.m. - 12 p.m. **All Attendees** No Fee

Forensic Case Files - Not Exactly What You See on CSI

The popularity of shows like CSI, NCIS and others has influenced how the public looks at forensic sciences. They also affect how criminal juries look at forensic evidence. Separate fact from fiction and refocus the glamour to reality. Bite mark analysis (human and animal), dental identification, documentation of injuries and age determinations are just some of the cases that a forensic dentist must address. This fast-paced course illustrates the scientific principles behind the work and uses actual cases to illustrate them.



Dr. Marc J. Geissberger Course Fr343 9:30 a.m. - 12:30 p.m.

Repeated on Saturday (Sa381)

All Attendees No Fee

Wellness-Better Health, Better Care: Promoting Physical Health for the Dental Practitioner, their Team and Patients

Learn ways to promote wellness and physical health for yourself, your families and patients. Examine the health and wellness trends of Americans and explore possible corrective strategies designed to enhance the well-being of all. Establishing a wellness program for yourself and your practice can have lasting, profound results. A healthy, fit and engaged dental team brimming with energy and enthusiasm can provide great care for our patients and act as role models for healthy behavior.





LABORATORY TECHNICIANS SPOUSES

All Attendees





1.5 HOURS

Mr. Steve Kraus Course Fr344 9:30 a.m. – 12:30 p.m.

Repeated on Saturday (Sa384)

All Attendees
No Fee

The Physical Therapist's Role in Managing Headache and Facial Pain

The source of headache and facial pain is multifactorial and requires a collaborative effort among health-care professionals to manage such complex symptoms. This presentation will focus on the musculoskeletal system as a source of headache and facial pain. Musculoskeletal disorders consist of temporomandibular disorder (TMD) and cervical spine disorder (CSD). Physical therapy management of TMD and CSD will be highlighted.

Ms. Debra L. Engelhardt-Nash Course Fr345 12 – 3 p.m. All Attendees No Fee

The New Patient Experience: From Phone Call to Recall

Many patients' decision to choose a particular office for their care has begun before they pick up the phone to make an appointment. The responsibility of the dental team is to validate their decision. The 80/20 rule applies here: 80% of the reason that patients choose an office and a dentist is based on establishing rapport and building a relationship. See how impactful the team can be creating the right practice image. Learn how to differentiate between "usual and customary" and extraordinary – from initial contact through treatment planning and continued renewal of the relationship in repeat care. Communication tools that are authentic and viable for every office will be provided.



Putting the Art in the State of the Art

Discuss some of the leading and more popular designs in orthodontics today. This course will show how results that were not achievable in the past are now achievable. Mechanical design, comfort and speed will be discussed at length. Several different techniques will be discussed, and case examples will be shown for each technique. This lecture is very enjoyable and fast-paced, showcasing the state of the art in orthodontics.

Mr. Terry Fohey

Course Fr347 1 – 2:30 p.m.

All Attendees

No Fee

Overcoming Technical Challenges with Implant Restorations

In more than 40 years of dental laboratory experience, Mr. Fohey has encountered almost every possible challenge while fabricating implant-supported restorations. Explore a more modern approach that joins the implant surgeon, the restoring dentist and the laboratory technician together in a sophisticated planning process that can be done independently and electronically. Layering software, high-tech instrumentation and new restorative materials can then produce a precise surgical result and a very predictable restorative outcome.

Dr. Pat Little Course Fr348 1 – 4 p.m.

Repeated from Thursday (Th313)

Dentists, Dental Students, Dental Spouses only No Fee

The Walletectomy: Embezzlement in the Dental Office

Although the vast majority of dental teams are hardworking, loyal and honest, it only takes one desperate individual to ruin a dental practice financially. Many doctors fail to discover fraud and embezzlement until significant damage has occurred. Although internal controls are important and useful, they have limitations and may not be as effective as the doctor thinks. Discover how to detect fraud and embezzlement by recognizing important warning signs and characteristics of an embezzler. Actual dental embezzlement cases will be used as teaching tools.

Note: Because specific fraud and embezzlement methodologies are openly discussed and demonstrated, attendance is strictly limited to dentists, their spouses and dental students.

Dr. Jeffrey P. Okeson Course Fr349 1 – 4 p.m. All Attendees No Fee

The Non-Odontogenic Toothache

Some toothaches do not respond to endodontic procedures and even extraction of the painful tooth. Analyze how this problem can happen and how to manage the pain. Seven different types of nonodontogenic toothaches will be presented and how each can best be diagnosed and managed. Understanding these concepts is essential for your dental practice.

FRIDAY MARCH 18

Ms. Pamela Smith Course Fr350 1 – 4 p.m. All Attendees
No Fee

Forever Young: Eat Well, Live Well, Age Well

Discover the secret to great health: the function of food and spices beyond nutritive value alone, but for their distinct pharmacological properties that have been shown to alleviate and prevent disease and promote whole-body wellness. Analyze the healthiest diets in the world with fresh, close-to-the-source food systems, MUFAs, omega 3s – and the wellness impact on the body through the life cycle. Learn how to be energized for life, achieve overall wellness and prevent specific illnesses associated with inflammation and aging—and enjoy delicious wellness: great food that is great for you!

Dr. John A. Svirsky

Course Fr351 1 – 4 p.m.

All Attendees

No Fee

Bugs That Will Eat You

This new course developed especially for the 2016 Thomas P. Hinman Dental Meeting will delve into unusual systemic diseases with oral manifestations. Areas covered will include sexually transmitted diseases, tuberculosis and a potpourri of bacterial, viral and mycotic infections. Surprises will appear. Get ready for a memorable oral pathology experience.

Dr. Thomas Viola Course Fr352 1 – 4 p.m. All Attendees No Fee

"Top of the Heap": The Most Frequently Prescribed Brand-Name Medications and their Clinical Dental Implications

With the recent approval of so many new drugs, you may not be current with the latest trends in disease state management. Review the mechanism of action, indications, adverse reactions and drug interactions of the most frequently prescribed brand-name medications. Equally important, understand the clinical dental considerations with regard to these medications in the patients in your daily practice.







Ms. Karen Davis

Course Fr353 1:30 – 3 p.m.

All Attendees

No Fee



Save Lives! Organ Transplantation & Subsequent Dental Considerations

The miracle of organ donation saves lives, yet daily people die while waiting on a list due to a significant shortage of organs. Discover who can be a donor and how organ transplantation is allocated in the U.S. It is likely that you will encounter organ donation recipients in your practice. Identify dental implications for these patients, including side effects of immune-suppressant drugs and methods to manage oral complications. Hear life-altering stories of organ transplantation and discover your role in saving lives.

Mr. Steven J. Anderson Course Fr354 1:30 – 4:30 p.m. All Attendees No Fee

Why Patients Really Say NO!

Wouldn't it be nice if all your patients walked into your practice knowing exactly what they wanted, were ready to get started and could afford it all? Just as there is a system for predictable clinical results, there is a formula for successful patient acceptance. Discover why "money" and "insurance" aren't the biggest reasons patients say "No." Learn secrets to producing MORE than scheduled daily, and how to become the "Yes" practice where patients find it easy to say "Yes." Did you know that the key to better case acceptance can be found in your sock drawer? Take your production to new levels with proven secrets for team case acceptance success.

Dr. John A. Molinari Course Fr355 1:30 – 4:30 p.m. All Attendees
No Fee

Allergic Patients and Dental Care Providers: Practice Implications

Learn about the many chemicals, drugs, dental materials and other products used in the dental office that have been known to induce allergic reactions in both clinical personnel and patients. Be prepared for the potential hazards that allergic patients and reactions may present during dental treatment by knowing the classes of hypersensitive reactions, their clinical manifestations and the principles associated with development and treatment of allergies. Discuss immunological mechanisms and manifestations of allergic reactions associated with latex components and products, along with evolving prevention strategies.

Dr. Brian Novy
Course Fr356 1:30 – 4:30 p.m.
All Attendees
No Fee

Dr. James Braun Course Fr359 2 – 3:30 p.m.

D A ST No Fee



The Potty Mouth Predicament

Learn everything you didn't know about plaque and the amazing organisms that make the mouth a wonderful place to work. Sometimes it seems that our patients don't grasp the basic concept of home care. Other times, our patients with impeccable hygiene develop rampant decay and we feel helpless because we can't figure out what's going on. The mouth is a remarkable environment that cariologists are finally beginning to understand, and so can you.

Ms. Laci L. Phillips

Course Fr357 1:30 – 4:30 p.m.

All Attendees

No Fee

Make Your First Impression Your Best One

Impressions are now the key to your best restorative results. As dentists, we strive to offer our patients beautiful all-ceramic crowns to enhance and compliment their smiles. These extremely well-fitting ceramic crowns have tremendous marginal adaptation, but are dependent on accurate detailed impressions. Whether or not you take a digital impression or a traditional VPS impression, soft-tissue management is paramount. In addition, selection of premiere impression materials that can flow, capture great detail and quickly polymerize is of key importance. This technique is enhanced by specific delivery systems.

Dr. Harold L. Crossley Course Fr360 2 – 3:30 p.m. All Attendees



Beyond Vision and Mission: Strategic Planning That Works!

You can't change the past; you can only lead into the future. We all know that we need to plan and set goals. The trick is how to make it happen. Develop the best strategic planning tools to support your office goals. Go beyond simple vision and mission statements and learn how to achieve success from the goals you set. Combine proven-by-practice methods with new insights and ideas from a wide range of current strategic thinking methods. Bring your dilemmas and get direction on analytical and organizational approaches.

Dr. Walter F. Turbyfill

Course Fr358 1:30 – 4:30 p.m.

D LT ST

No Fee

Legalization/Medicalization and Its Impact on Dentistry

At this time, 23 states and the District of Columbia have legalized marijuana in some form. Several states have decriminalized the possession of marijuana in small amounts. Inevitably, some of these marijuana users will be treated by the dentist and staff. Once the "high" wears off, are there lingering effects? Are there any drug interactions between marijuana and drugs administered in the office? This brief presentation will discuss some of the concerns about marijuana use and its bearing on dental treatment.

Note: NO ONE UNDER 18 YEARS OF AGE IS PERMITTED TO ATTEND.

Reflections and Lessons Learned after Practicing Dentistry for the Past Half-Century

All dentists should be fanatical about saving teeth. It has to do with quality of life. We must explain to our patients that prevention of dental disease is not controlled by the dentist but by what the patient does every day. The NAP principle will be explained. Principles used to prevent a lifetime of bone loss will be discussed. It is possible for a patient to wear a removable prosthesis for many years with no bone loss.



D ST SP No Fee



Entrepreneurship, Your Practice and Retirement

Explore the benefits of entrepreneurship vs. working for a large corporation. Discuss "soup to nuts" entrepreneurship–from launching your own practice, business valuations, selling your practice and finally, retirement. This course will outline how entrepreneurs can retire not only earlier, but also, happier.





Dr. Laura D. Braswell

Course Fr362 2 - 5 p.m.

D H A ST

No Fee

Laser Periodontics to Enhance Optimal Patient Care

Lasers have been used in dentistry for over 25 years and are now becoming common in general practices. Applications in oral medicine, oral surgery and periodontics are numerous and affordable. Recent research will be presented to help you understand how lasers work against inflammation and disease. The role of the staff in safety, education, and equipment maintenance is crucial. Demystify the quest to buy a laser by understanding that different lasers are appropriate for different practice needs. Our goal of treating the whole person as opposed to "the teeth" will be greatly enhanced by the use of lasers in dentistry.

Ms. Renee C. Graham Course Fr363 2 – 5 p.m. All Attendees No Fee

Dentin Hypersensitivity

Dentin hypersensitivity is an episodic condition that is increasing in prevalence as a consequence of the 21st-Century lifestyle. Surprisingly, most patients do not actively seek treatment to desensitize their teeth, instead adopting coping behaviors such as avoiding cold foods and drinking through straws. Effective prevention and management of dentin hypersensitivity requires a continuum of care. Learn a continuous-care strategy for identifying and meeting the treatment needs of the many patients suffering from hypersensitive dentin.

Dr. Linda C. Niessen

Course Fr364 2 – 5 p.m.

Repeated from Thursday (Th319)

All Attendees

No Fee

Women's Oral Health

If you have a mother, sister, daughter or wife, this course is for you, examining oral health throughout a women's life. From puberty to adolescence through adulthood, hear the latest about oral diseases and systemic conditions and medications affecting girls and women, from the common (pregnancy, heart disease, diabetes, arthritis, osteoporosis) to the uncommon (eating disorders, Sjogren's syndrome, TMD, domestic violence). Discover risk factors, diagnosis, treatment and management of women's oral health issues to apply to your practice.



The Hinman Shop

Take Hinman home with you.

Be sure to stop by the Hinman Shop, located on the A-400 level near the registration booth. Proceeds from the store will be used by the Hinman Trustees for dental auxiliary scholarships. A variety of items will be offered, including t-shirts, water bottles and golf shirts, just to name a few.



104th Hinman Limited Edition Merchandise



104th Hard Rock Café pins will be available for purchase at the meeting.

Pins can be purchased for \$15 at the Hinman Shop located at the main entrance of the Georgia World Congress Center.

A portion of the sale will fund a scholarship for dental education.







Technical Exhibits:

• Hall Open _ _ _ _ _ 9 a.m. – 3 p.m.

• Free WiFi & Attendee Lounges to Charge Your Device

• Messages to the Military

• Table Clinics _ _ _ _ _ _ _ _ 11 a.m. – 2:30 p.m.

SATURDAY MARCH 19

SATURDAY COURSES AND SPEAKER BY SUBJECT

SUBJECT	SPEAKER	PAGE	SUBJECT	SPEAKER	PAGE
Anesthesia	Johnson am	59	Pain Management	Beach am	58
Case Acceptance	Murphy am	63		Gremillion am	58
	Caperila am	64	Pediatric Dentistry	Psaltis am/pm	54
Cone Beam Technology	Miles am	54		CHOA am	57
Cosmetic/Esthetic Dentistry	Priest am	59	Periodontics	Silverstein pm	55
	Higginbottom am	54		Allen am	58
	Kleive pm	55		Shamardi pm	62
CRDTS Dental Exam	Holcomb am	65	Pharmacology	Crossley am	59
CRDTS Hygiene Exam	Laudenslager am	63		Viola am	64
Dental Assisting	Product showcase am	54	Planning for Success	Beach am	58
Dentures	Turbyfill am	58	Practice Management	Englehardt-Nash am	58
Digital Dentistry/CAD-CAM	Kachalia am	55		Anderson am	62
Ergonomics	Dewhirst am	56		Bregman am	62
Forensics	Wood am	64		Blair am	63
Geriatrics	Panel discussion	60	Practice Transitions	Jordan pm	65
Health and Wellness	Davis am	60	Restorative Dentistry	Brady am	58
	Geissberger am	64		Clark am	59
Hygiene	Gurenlian am	62		Braun am/pm	65
Implant Dentistry	Higginbottom am	54	S.I.L.V.E.R.	Jordan am	61
	Priest am	59		Kerr am	61
Infection Control	Molinari am	62		Moss am	61
Lab Tech Day	am/pm	61	Students	Pre-Dental Society am	63
Laser Dentistry	Braswell am	55		Edwab am	54
Marketing/Social Media	Anderson am	62		Silverstein am	55
	Caperila am	64	Technology	Flucke am	64
	Phillips am	65		Phillips am	65
Nutrition and Health	Spolarich pm	65	TMD/TMJ	Gremillion am	58
Oral Medicine	Spolarich am	62		Kraus am	64
Oral Surgery	Edwab am (students only)	54	Total Health Connection TOTAL HEALTH	Molinari am	62
	Shamardi pm	55		Shamardi am	62
	Silverstein am (students only)	55		Spolarich am	62
	Silverstein pm	55		Geissberger am	64
Oral Pathology	Svirsky am	65		Viola am	64
OSHA	Kay am	60	Women's Health	Gurenlian am	62
			Women's Networking Reception	am	63

SATURDAY MARCH 19

MINI-RESIDENCY: CONE BEAM TECHNOLOGY AND ANATOMY

TWO-DAY COURSE

Dr. Dale A. Miles

Course Sa175 8:30 – 11:30 a.m.

Course Sa176 12:30 p.m. – 3:30 p.m. (Repeat)

Day Two

D Fee: 340

Cone Beam Anatomy: Let's Review What You May be Missing

As dentists, we use imaging every day to refine our clinical treatment decisions. Now there's an amazing, low-cost, effective "CT" modality for dentistry. Use this three-hour hands-on anatomy review session to I help you rediscover anatomy—the anatomy you see in Cone Beam "CT." Participants will create an "anatomy manual" for their office as a reference. Dr. Miles will also show his anatomy application for Apple devices. Come see what you may have been missing. Re-learn your anatomy for better patient treatment.

Dr. Gregory L. Psaltis
 Course Sa163 8:30 - 11:30 a.m.
 Course Sa164 1 - 4 p.m. (Repeat)

D A ST Fee: \$345

Stainless-Steel Crowns are a Snap

Do primary tooth crowns mystify you? In this hands-on workshop, you will learn posterior stainless-steel and anterior composite crown techniques and then perform them on a typodont. Clinical and radiographic diagnosis is also included. After this course, you will be ready to place these crowns with ease on the children in your practice.

Dr. James Braun Course Sa165 9 a.m. – 12 p.m.

D A ST Fee: \$295

Posterior Composites: Fewer Steps, Better Results

Learn to incorporate the latest tips into your posterior composite technique. With the overwhelming desire to place direct posterior composites comes the need to be knowledgeable about specific products for optimum results. The introduction of one-step adhesives and bulk nanocomposites has given us fewer steps and more predictability. Class II composites can be more challenging, but with the use of sectional matrices, interproximal design and contour issues are remedied. Discover new products with fewer steps to simplify the tedious task of finishing and polishing.

Dr. Robert R. Edwab Course Sa166 9:30 a.m. – 12 p.m. Dental Students Only No Fee



Hands-On Oral Surgery Workshop for DENTAL STUDENTS ONLY

This hands-on course will give you the chance to broaden your future scope of practice by making oral surgery more enjoyable and more predictable. Following step-by-step techniques, you will use fresh pig mandibles for soft tissue surgery and suturing. Learn the proper use of cowhorn and ash forceps and rongeurs for extractions, alveoplasties and root removals.

Dr. Frank L. Higginbottom Course Sa167 9:30 a.m. – 12:30 p.m.

Repeated from Friday (Fr157)

D A LT ST Fee: \$340

Implant Esthetics Workshop

This hands-on course will give you a unique opportunity to improve your clinician skills. Using a maxillary model with tissue-level and bone-level implants, participants will select and place abutments, attach impression copings and make an impression. You will fabricate cemented and screw-retained provisional restorations. In addition, you will make a custom impression coping to construct an anatomic soft-tissue model for laboratory communication.

Dental Assistant Product Showcase – Trends in Dentistry Course Sa168 9:30 a.m. – 12:30 p.m.

Repeated from Friday (Fr148 & Fr149)

A

Fee: \$60

Join the Dental Assistants Foundation (DAF) in this interactive learning experience for dental assistants. Join representatives from leading dental companies as they introduce products and services available in the treatment of patients. You will leave energized and with product samples to share with your team as you strive for better treatment options. Come celebrate the dental assistant with awesome door prizes just for you.

Dr. Laura D. Braswell Course Sa169 9:30 a.m. - 12:30 p.m.

Repeated from Friday (Fr151)

D H A ST Fee: \$295

Try Before You Buy! How to Choose the Right Laser for **Your Dental Practice**

You know you need a laser, but there are so many choices on the Hinman exhibit floor! This hands-on course will help you determine what type of laser will best suit your needs and will provide the opportunity to try different makes and models in a controlled environment. After a brief lecture on laser basics and safety guidelines. several laser users will provide individual instruction as you move to ten different stations. After procedures are shown from clinical cases, you can try the same procedures on a pig jaw. This unique hands-on course is a must for dentists who want an overall introduction to what lasers can do for their practices.



Repeated from Friday (Fr153)

D A LT ST Fee: \$295

Unleash Your Inner Child - Come Play with the CAD/CAM **Technology You Have Been Wondering About**

What's the best way to see firsthand whether CAD/CAM dentistry is appropriate for your office? Use this unique hands-on course. Rotate through multiple stations and be exposed to various digital scanning systems as well as multiple milling systems. Apply your clinical experience with this introductory overview and summary to develop strategies for implementing these technologies in your practice.

Dr. Mark Kleive Course Sa171 12 - 3 p.m.

D A ST Fee: \$295

Artistry and Efficiency with Composite Restorations

This course will use clinical videos, hands-on demonstrations, and product samples to improve the predictability and esthetics of composite restorations. Emphasis will be placed on the newest materials and on tips and tricks to improve efficiency. Learn the best ways to avoid the dreaded "white line", when to add a bevel, how to match surface and texture and about materials that mimic the natural appearance of teeth.



Dr. Sam Shamardi Course Sa172 12 - 3 p.m.

D A ST Fee: \$345

Surgical Extractions with Simultaneous Bone Grafts: Indications, Techniques and Benefits

Extractions are unavoidable in a dental practice, but atraumatic removal of teeth and preservation of supporting bone are critical to future function and restorative treatments. Use this hands-on course to explore in-depth surgical techniques and instrumentation for atraumatic extractions, the healing process of the extraction socket and differences between different bone graft and membrane materials for bone regeneration and socket preservation. Clinical cases will be evaluated, and this hands-on workshop will provide you an opportunity to use the techniques reviewed and handle regenerative materials.

Dr. Lee H. Silverstein Course Sa173 9 - 11 a.m. **Dental Students Only** No Fee

Suturing for Dental Students

This hands-on course makes suturing easy. Discussion will cover the specifics of materials, needles, techniques, and types of surgical knots. Learn the how, when and why of suturing for particular clinical procedures. This clinically-oriented course is for dental students and will teach you everything you need to master all types of suturing.

Dr. Lee H. Silverstein Course Sa174 12 - 3 p.m. D H A ST

Fee: \$295

Suturing for the General Practitioner

This hands-on course makes suturing easy. Discussion will cover the specifics of materials, needles, techniques, and types of surgical knots. Learn the how, when and why of suturing for particular clinical procedures. This course is a must for all members of the surgical team. This clinically oriented course will teach you everything you will need to master all types of suturing in your general practice.



Ms. Nancy Dewhirst Course Sa275 8:30 - 11:30 a.m.

All Attendees Fee: \$90

Ergonomics: The Art of Protective Positioning

Understand which repetitive motions, awkward positions and forceful traumatic movements may add up to lost careers. The causes, anatomy and prevention of cumulative trauma disorders are linked with helpful hints. Magnification, illumination and positioning are discussed, as well as health issues that impact susceptibility to ergonomic stresses. Participate in stretching and strengthening exercises that can be performed at work. Wear comfortable clothes for stretching.









A Pediatric Oral Health Conference – The Importance of Early Intervention and Interdisciplinary Collaboration





Course Fr501 All Attendees Fee: \$130









SATURDAY, MARCH 19

8 a.m. Welcome/Introduction

8:15 – 9:45 a.m. Improving Oral Health for Children Early Intervention, Risk Assessment and
the Role of the Pediatrician in Improving

Oral Health

9:45 - 10 a.m. BREAK

10 – 11:30 a.m. Providing Oral Healthcare fo Children with Special

Healthcare Needs Using the Physician/Dentist Team

Cases – A Panel Discussion

11:30 – 12:30 p.m. Wrap-up and Panel Discussion



See page 29 for full course details.

SATURDAY MARCH 19

Dr. David A. Beach Course Sa276 8 – 11 a.m.

D H A ST

Fee: Dentists \$80, All others \$50

Diagnosis-Based Pain and Infection Management

The treatment of dental-related pain is dependent on its etiology. Learn to differentiate the possible etiologies of dental pain. See how to identify the differences in treating inflamed vs. necrotic teeth to help you manage pain and infection before and after endodontic therapy. Discover the appropriate situations to prescribe specific analgesics and antibiotics based on pulpal diagnosis, also considering complications and contraindications.

Dr. Walter F. Turbyfill Course Sa277 8 – 11 a.m.

Repeated from Thursday (Th219)

D A LT ST

Fee: Dentists \$80, All others \$50

Predictable Complete Dentures

Complete denture treatment is probably the most unpredictable treatment a dentist can provide for a patient. Dentists are taught to go from try-in to completion—this is insane. The interim provisional denture is delivered with a series of progressive refinements to show the patient how the new denture will perform. While the patient is still wearing the treatment denture, any compromises can be discussed, and implant planning can be done if the patient has an interest. Only 2 out of 5 need a post-delivered adjustment. Learn to use the interim provisional denture to make your complete denture practice highly predictable.

Dr. Edward P. Allen Course Sa278 8:30 - 11:30 a.m.

Repeated from Thursday (Th224)

D H A ST

Fee: Dentists \$80, All others \$50

Current Trends in Soft Tissue Grafting

Examine the development of current, minimally invasive surgical techniques for root coverage grafting and review the advantages of the tunnel technique. Current data related to both clinical and patient-based outcome parameters will be shared, using clinical cases to illustrate the application of a patient-friendly, minimally invasive grafting technique for treatment of soft tissue problems around both teeth and implants. Discover the most recent advances in soft tissue grafting and compare the long-term outcome of root coverage grafting with allografts and palatal connective tissue.

Dr. Lee Ann Brady Course Sa279 8:30 – 11:30 a.m. All Attendees

Fee: Dentists \$80, All others \$50

Today's Top Clinical Tips

Dentistry is changing at a rapid pace. Being successful and efficient requires staying on top of the newest trends and clinical tips. Use this program to focus on the top clinical tips and techniques. Some are old tried and true approaches that remain successful, while others introduce brand new materials and approaches. Tips will span the areas of prevention, posterior composites and all indirect ceramics.

Ms. Debra L. Engelhardt-Nash Course Sa280 8:30 – 11:30 a.m. All Attendees

Fee: Dentists \$80, All others \$50

Your Practice Health: Numbers Matter

Monitoring vital statistics in your practice will direct your efforts to improve your performance more effectively. But what numbers really count? It's one thing to know the numbers – but how do they direct your efforts on a daily basis? Discover how to bring your statistics to life and how they affect your daily activities. Learn what practice trends to watch in your office and how to apply these solutions to boost practice productivity and profitability.

Dr. Henry A. Gremillion Course Sa281 8:30 – 11:30 a.m. D H A ST

Fee: Dentists \$80. All others \$50

Orofacial Pain in Children and Adolescents

Orofacial pain symptoms are reported in adults, but young adolescents and children can also present with these diagnostic challenges. To manage or refer these disorders effectively, you must first be able to differentiate among these multifaceted disorders. A proper diagnosis will lead you to select the appropriate therapy for the best resolution of each patient's problems based on sound scientific principles. Learn the appropriate use of occlusal appliances in this patient population, the differential diagnosis of headaches in children, the relationship between orthodontic therapy and TMD and potential causes of sleep-related bruxism.



Dr. Bart Johnson

Course Sa282 8:30 - 11:30 a.m.

All Attendees

Fee: Dentists \$80, All others \$50

Numbskull! A Review of Local Anesthesia for Those of us who use it Every Day

Come join this fun lecture to discuss the various "caines," their personalities, and when best to use each one. Discover delivery systems (Wand, Oraqix, intraosseous, intranasal), reversal methods, maximum doses and considerations for medically fragile/pregnant/ allergic patients. Learn about handling complications such as missed blocks, too-rapid recovery, adverse drug responses, the "difficult-to-numb" patient, and true emergencies. Finally, hear the latest advanced techniques such as Gow-Gates, myelohyoid, V2 and "Bartkinosi."

Dr. George F. Priest Course Sa283 8:30 - 11:30 a.m.

D H A ST

Fee: Dentists \$80, All others \$50

A Collaborative Approach to Implant Esthetics in Young Adults

Adolescents and young adults represent a large and growing segment of implant patients. With effective team collaboration, these patients can attain long-term functional and esthetic success, as well as a healthy self-image. Discover guidelines for treating young patients with implants, including appropriate age and maturity, interim treatment prior to dental maturation, implant timing and spacing and treatment revision for young patients who require corrective measures as adults. Long-term clinical examples will highlight the treatment approaches that have proven to be most successful.

Ms. Laci L. Phillips Course Sa284 9 - 10:30 a.m. All Attendees

Fee: Dentists \$40, All others \$25



Top Ten Technology Tips and Myths

Technology has changed how we experience our daily lives and has dramatically changed how we communicate as a society. The business of dentistry is no different. Use of technology can help streamline processes and increase productivity if managed properly. Join us to learn the top technology tips and the myths attached to them. Let's explore the tips and debunk the myths so that you and your team can move forward in a fast and efficient manner.

Dr. David Clark Course Sa285 9 a.m. – 12 p.m.

D H A ST

Fee: Dentists \$80, All others \$50

The Epidemic of Cracked Teeth: Diagnosis, Treatment & Prevention

Currently the diagnosis and treatment of cracked and fractured teeth is largely symptom-based and is therefore often a sad, end-stage diagnosis. Learn to understand and diagnose pathological cracks using magnification and other modalities and treat them long before symptoms arise or the tooth becomes unsalvageable. Receive a blueprint for diagnosis and treatment of complete and incomplete fractures. Routinely identify early cracks and use new cavity preparations that are a significant departure from the G.V. Black preparations that are a leading cause of cracked teeth. Use this published approach to diagnosis based on 16X magnification, a step-by-step predictable treatment, consideration of endodontic and periodontal implications and when to extract.

Dr. Harold L. Crossley Course Sa286 9 a.m. – 12 p.m.

All Attendees

Fee: Dentists \$80, All others \$50

Pharmaceutical and Street Drug Abuse: Its Impact on You and Your Family

What are some warning signs of substance abuse and what are reliable resources to learn more about it? How is hand sanitizer abused? What are synthetic cannabinoids, and how are they obtained? Do I put "bath salts" in my bath water? What is the significance of the following: PIR, NIFOC, MOS? How do you question your patients to avoid drug interactions with street drugs? This graphic presentation includes the types, signs and symptoms, of commonly abused prescription and illicit drugs and their impact on you.

SUGGESTED AUDIENCE

D DENTISTS
H HYGIENISTS
A ASSISTANTS
ST STUDENTS
OS OFFICE STAFF

LT LABORATORY TECHNICIANS
SP SPOUSES

All Attendees









Ms. Laney Kay Course Sa287 9 a.m. – 12 p.m.

Repeated from Thursday (Th223) & Friday (Fr252)

All Attendees

Fee: Dentists \$80, All others \$50

Blood, Spit and Fears: a Painless OSHA Update

Let's face it, most OSHA training courses are anything but fun. But this class is! It's fun, it's fast, it's informative and it satisfies annual OSHA requirements. We'll cover the newest infection-control guidelines, new disease information, HIPAA highlights and other relevant regulations.

Ms. Karen Davis Course Sa288 9:30 a.m. – 12:30 p.m. All Attendees

Fee: Dentists \$80, All others \$50

Pathways to Health through Risk Reduction & Antioxidant Arsenals

The opportunity for dental professionals to move beyond treating disease and into promoting health is here. Pro-inflammatory diets, inadequate antioxidants, lack of exercise, and over-stressed lives increase the risks for many diseases. Chronic inflammation and elevated levels of oxidative stress negatively impact the oral cavity and overall health. Understand the roles of C-reactive proteins, prostaglandins, Omega fatty acids and pathogens on our health. Explore methods to reduce risks for disease and teach your patients how to be deliberate in choosing health trigger points in the neck and shoulder.

GENERAL ATTENDANCE LECTURES



MINI-RESIDENCY: GERIATRICS

A PANEL DISCUSSION

CourseSa365 9 a.m. – 12 p.m.

All Attendees

No Fee

Drs. Gretchen Gibson, Randy Huffines & Linda Niessen

Come hear our panel of experts in the field of geriatric dentistry discuss caring for the aging population. Drs. Huffines, Gibson and Niessen will discuss all facets of geriatric dentistry. Learn how to start a dialogue with and successfully treat this population. The panel will also take the opportunity to emphasize any pertinent points and answer any questions from their previous geriatric lectures. This discussion will bring together everything that you have learned in the other geriatric courses in the "mini-residency." The panelists will provide three different viewpoints on treating the geriatric dental patient. You will be able to apply what you've learned in your practice.





Mr. Thomas Sing | 8:30 - 10 a.m. **Layers of Creation – The Art Behind the Smile**

Producing esthetic and functional ceramic solutions requires inspiration, motivation, emotion and passion. In this presentation, Mr. Sing will share his unique perspective on mastering the essential facets of both ceramic art and technology. Attendees will learn how to handle single anterior restoration and a systematic approach to complex cases. A rational approach to ceramic layering will also be covered. Discover why some cases succeed and why some fail.



Mr. Arian Deutsch | 10 - 11:30 a.m. **Secrets of Solving Modern Implant Dilemmas -**With an Old School Concept

At times modern implant dentistry presents challenges in terms of implant angulation and the maintenance and cleansability of implant prosthetics. There is also a large need for an implant attachment which is rigid, offers splinting protection and requires less restorative space. Join Mr. Deutsch for a glimpse into a unique implant solution which is the result of a handmade and CAD/CAM collaboration, and see how an old school European concept is meeting the challenges and needs of modern implant dentistry today.

Lunch is on your own from 11:30 a.m. - 1 p.m.



Mr. Jungo Endo | 2:30 – 4 p.m.

Implant Restorations with Gingival Porcelain Designed with Nature in Balance

Traditionally an unaesthetic outcome for partially and edentulous patients with implant rehabilitations was created due to the excessive use of tooth colored ceramics and a limited utilization of soft-tissue colors. Using both tooth and soft tissue colored ceramics allows for a more desirable esthetic outcome by creating a mirror of preexisting soft and hard tissue that was previously there. This type of treatment takes into account lip support and loss of biological tissues as well. Hear about possible problems that may present in highly esthetic demanding cases and how to solve them.



Mr. Mike Dominguez | 1 – 2:30 p.m. The New Normal for Accuracy-Guided Surgery and **Restorative Challenges**

A large portion of energy in any successful restorative treatment is spent in the preliminary planning stage. The effective models keep traditional analog concepts that can be integrated into the digital workflow to produce more reliable planning and better outcomes for patients. The innovation of digital fully-guided surgery can also be used to fabricate pre-surgical components such as custom healing abutments, screwretained temporaries, and even definitive abutments prior to surgery. Hear about the analog methods of guided surgery, restoring challenging placements, and the new normal for accuracy. Learn the possibilities that fully guided surgery offers us today and in the near future.

Strategies to Implement that Lead to a Valuable, Enjoyable Retirement

S.I.L.V.E.R.

Course Sa367 | 9 a.m. - 12 p.m. | D | No Fee

Dr. Wayne Kerr | 9 – 10 a.m.

For Sale...Five Missteps to Failure!

Allowing your practice to "coast" into retirement is one of the serious mistakes practitioners make as they near the end of their career. Recognize this, and other common missteps, and learn how to avoid them!



Transitions: A Primer on Selling a Practice

Your dental practice is a tremendous asset and great care must be taken when it is time to transition. Learn the step-by-step process of preparing for and undertaking a unique practice sale. Discussion will include current trends in dental practice transitions and what a seller can expect.



Mr. Wes Moss | 11 a.m. – 12 p.m. **Retire Sooner than You Think**

Learn the financial secrets of the happiest retirees from a financial expert and best-selling author. This course offers a five-step formula for creating a successful retirement.



Mr. Steven J. Anderson Course Sa368 8 – 11 a.m.

Repeated from Thursday (Th305)

All Attendees
No Fee

More New Patients for No More Money

You need to apply the latest developments in low-cost/no-cost marketing and team case acceptance in an age of increasing PPO involvement, consolidation and total health dentistry. See how the game is changing and what your entire team can do to compete, stay relevant and be the leading practice in your market. Discover how to double your new patient flow at no additional cost, two secret ingredients for repeat and referral patients and the truth about on-line reviews. Bring the entire team for an information-packed and entertaining afternoon of clinical, marketing and case acceptance secrets that will transform the future of your practice.



Dr. Jonathan A. Bregman Course Sa369 8 – 11 a.m. All Attendees No Fee

Make Your Practice P.O.P.: Improved Patient Care, Enhanced Organizational Effectiveness, Maximized Profitability®

Your practice has untapped potential; explore how to unlock it. Look "inside" the practice with a step-by-step approach to understand and enhance all aspects of Patient care, Organizational effectiveness, and Profitability (P.O.P.). Learn the key factors that make sure your practice will not only survive, but thrive. Significantly grow production per hour and production per appointment. Use best practices in treatment planning, financial options for patients, and team utilization that work to improve your practice.



Dr. JoAnn Gurenlian Course Sa370 8 – 11 a.m. All Attendees No Fee

Providing Care for Women with Cancer: An Update for the Dental Hygienist

More than 200,000 women in the United States are diagnosed with breast cancer, more than 25,000 women with ovarian cancer and more than 12,000 women with cervical cancer each year. These individuals face challenges as they proceed through the continuum of care and require support from all their health-care providers. As a dental hygienist, you need updated information about these cancer diagnoses, treatment considerations and the effects of treatment on the oral health of your patient.

Dr. John A. Molinari Course Sa371 8 – 11 a.m. All Attendees
No Fee

Occupational Respiratory Infectious Diseases: Aerosols, Splatter and Precautions

Evaluate the latest information concerning respiratory protection for dental professionals using emerging technologies and current infection control recommendations. The spread of microbial pathogens by droplets, aerosols and spatter during patient care presents occupational health care risks. These issues are discussed using infection characteristics, transmission, epidemiology, disease impact and health-care occupational hazards.



Repeated from Thursday (Th311)

All Attendees
No Fee

Noise-Induced Hearing Loss in Dentistry: Facts, Concerns and a Novel Solution

Research warns us of the possible severity of hearing loss in the dental environment. Chronic exposure to a high-frequency, high-decibel environment each day causes clinicians to move, often unnoticed, toward long-term permanent hearing issues. A revolutionary and novel technology will be presented to help you prevent permanent damage by protecting everyone in the dental environment from damaging sounds while still enabling natural communication with patients and staff.

Dr. Ann E. Spolarich Course Sa373 8 – 11 a.m. All Attendees
No Fee

Assessing Patients Who Take Blood-Altering Medications

Hear the most current information about the safe management of patients taking medications that alter bleeding. Specific course content will focus on indications and contraindications for the use of anticoagulant and anti-platelet medications. Analyze the tests used to assess bleeding risk. Drug/herb interactions of significance to dentistry, as well as risk assessment and risk reduction strategies, will be reviewed.

Dr. Mark T. Murphy Course Sa374 8:30 - 11:30 a.m. **All Attendees** No Fee

Improving Case Acceptance: Moving Past Insurance Entitlement

Learn how to do more of the dentistry that fulfills and stimulates you and be more successful in your practice. This program is entertaining and full of useful tips and ideas that you can use right away. By utilizing excellent communication skills, patients will say "yes" more often to you and then to your treatment plans. Discuss how to improve the educational value of the examination experience and overcome the insurance entitlement behavior that patients often exhibit.

Ms. Kim Laudenslager, RDH, MPA **Director of CRDTS Dental Hygiene Exams** Course Sa375 9 - 10:30 a.m. **Hygiene Students** No Fee



2016 CRDTS Dental Hygiene Exam

The Central Regional Dental Testing Service, Inc. is a regional testing agency currently administering the CRDTS Dental Hygiene Examination accepted by Georgia and approximately 40 other states. This presentation gives an introduction to CRDTS, the content and some of the important changes for the 2016 CRDTS Dental Hygiene Examination.

Note: AGD credit will not be issued for this course.

Networking and Panel Discussion with Women Dentists Course Sa376 9 - 10:30 a.m.



No Fee

D

Work/Life Balance: It Can Be Done

Join your fellow women dentists for a networking reception. A panel of women dentists active in the Hinman Dental Society from different ages and ranges of experience will gather to discuss how they have tried to achieve the work/life balance. Please encourage female colleagues to join us to share tips on building a dental practice, balancing dual careers, family life challenges, professional advancement and even finding time for yourself. Light refreshments will be served.

Dr. Evis Babo Course Sa377 9 - 11 a.m.

ST

No Fee

Pre-Dental Society

The Pre-Dental Society was created to support students at college and high school levels who are considering a professional dental career. The purpose of this event is for pre-dental students to learn from dental school admission teams located throughout the Southeast and beyond. Attendees will have the opportunity to ask guestions and learn about the admissions process. Current dental students will be available to provide insight and advice regarding life as a dental student as well as tips for scoring well on the Dental Admission Test (DAT). This session promises to be fun as well as informative. One lucky attendee will win a free Kaplan Dental Admission Test (DAT) study course valued at \$1,500.

Note: AGD credit will not be issued for this course.

Dr. Charles Blair Course Sa378 9 a.m. - 12 p.m. **All Attendees** No Fee

The Future of Dentistry

PPO dominance and lack of busyness are top concerns of dentists. New graduates are weighing options as corporations can offer cash, security, and relief from employee headaches – it is the new quick-start option. Even established dentists who are looking to transition their practice see a way to sell without the hassle of finding a buyer. The growth of corporate dental practices is a real risk to our cottage industry. PPOs are dominating the marketplace with an 80% share while out-of-network practices are less than 18% of the market.

So what is the answer? What is the best for the future of dentistry? Learn the best options for the traditional practice's survival: how to counter-punch, when to join PPOs, etc. This in-depth look at the demise of a cottage industry will be an eye opener for attendees!

SUGGESTED AUDIENCE

D **DENTISTS HYGIENISTS ASSISTANTS**

STUDENTS OFFICE STAFF



All Attendees

New Speaker at Hinman







Dr. Thomas Viola Course Sa379 9:30 – 11:30 a.m. All Attendees
No Fee



Dr. James Wood
Course Sa382 9:30 a.m. – 12:30 p.m.
All Attendees
No Fee

"Hey, Spit Happens!" An Overview of the Management of Disease-Induced and Medication-Induced Xerostomia

This program will provide an overview of xerostomia, its management, treatment, and overall effect on dental therapy. Many prescription and non-prescription products cause xerostomia. This problem is compounded when these products are combined, as in medically complex patients. Systemic disease may contribute to xerostomia, exacerbating complications. Develop strategies for the pharmacological and non-pharmacological management of xerostomia to use with these often challenging patients.

Dr. John C. Flucke Course Sa380 9:30 a.m. – 12:30 p.m. All Attendees No Fee

The Recipe for the Complete Paperless Office - Burn Electrons, Not Your Stomach Lining

Learn strategies for total integration of digital dentistry and digital records into your practice. Convert your paper-based office to high tech. Some of the topics covered include: backup strategies, conversion from paper to digital charts, digital radiography, digital operatory layout, digital patient registration, digital record-keeping and efficiency and organizational advantages.



Dr. Marc J. Geissberger 📳



Course Sa381 9:30 a.m. - 12:30 p.m.

Repeated from Friday (Fr343)

All Attendees
No Fee

Wellness-Better Health, Better Care: Promoting Physical Health for the Dental Practitioner, their Team and Patients

Learn ways to promote wellness and physical health for yourself, your families and patients. Examine the health and wellness trends of Americans and explore possible corrective strategies designed to enhance the well-being of all. Establishing a wellness program for yourself and your practice can have lasting, profound results. A healthy, fit, and engaged dental team brimming with energy and enthusiasm can provide great care for our patients and act as role models for healthy behavior.

Dental Response to Mass Disasters-Past and Future

This is a three-part presentation. Part 1 describes the evolution of mass disaster management as it relates to dentistry. Part 2 will discuss how dentists, hygienists and assistants could assist authorities in a public health emergency, natural mass disaster or bioterrorism incident. Part 3 describes how to be prepared if disaster strikes the dental office. Discussion on strategies to ensure that critical documents are protected, resources to turn to for assistance and a common-sense approach to ensuring that personal information is protected and accessible when you need it most.



Ms. Lillian J. Caperila Course Sa383 10 a.m. – 12 p.m. All Attendees No Fee



The Mystique in Changing Patient Behavior: Fifty Shades of Grey!

"Motivational Interviewing (MI)" is becoming recognized in oral health care as the best way to "guide" our patients toward making positive changes in their health and lifestyle behaviors. Learn how to implement these MI techniques in your day-to-day practice. As the dental patient struggles with ambivalence in making behavioral changes, the MI method enables the professional to "coach" while patients change behaviors at their own discretion. Video demonstrations and role-playing activities will show you the wrong and correct approaches in practice.

Mr. Steve Kraus

Course Sa384 10 a.m. – 1 p.m.

Repeated from Friday (Fr344)

All Attendees

No Fee

the Dhysical Therepist's Dele in Managing Head

The Physical Therapist's Role in Managing Headache and Facial Pain

The source of headache and facial pain is multifactorial and requires a collaborative effort among health-care professionals to manage such complex symptoms. This presentation will focus on the musculoskeletal system as a source of headache and facial pain. Musculoskeletal disorders consist of temporomandibular disorder (TMD) and cervical spine disorder (CSD). Physical therapy management of TMD and CSD will be highlighted.

vitamins, minerals and herbal supplements. Specific course content will focus on current knowledge of the risks and benefits of supplements. Potential applications for supplement use in dentistry will be reviewed.

Dr. John A. Svirsky Course Sa385 10 a.m. - 1 p.m. **All Attendees** No Fee

Come In and Catch It: the Review That Sticks

This is the perfect review course covering the recognition, diagnosis and treatment of the 25 soft-tissue lesions that every dentist and hygienist should know and treat appropriately. A number of the entities only require recognition. The classic lesions that have been forgotten since school will be brought back to life, and your diagnostic confidence will be re-energized. Some interesting cases will pop up throughout the course, so don't miss it.

Dr. Stephan Holcomb, Chairman **CRDTS Examination Review Committee** Course Sa386 11 a.m. - 1 p.m.

ST

No Fee



Dr. James Braun Course Sa389 1:30 - 3 p.m.

Repeated from Thursday (Th330)

Dr. Ann E. Spolarich

All Attendees

No Fee

Course Sa388 1 - 3 p.m.

D A ST No Fee



2016 CRDTS Dental Exam

The Central Regional Dental Testing Service, Inc. is a regional testing agency currently administering the CRDTS Dental Examination accepted by Georgia and approximately 40 other states. This presentation gives an introduction to CRDTS, the content and important changes for the 2016 CRDTS Dental Examination.

Note: AGD credit will not be issued for this course.

Ms. Laci L. Phillips Course Sa387 11:30 a.m. - 1 p.m. **All Attendees** No Fee



Would You Like to Dance? Social Media is Playing My Song!

You don't know how to dance?! Do you find it overwhelming with all the songs and steps? Or is it too many sites and too many posts? Social media does not require you to be classically trained; you just need to turn the music on to get started. Today you will learn the first step in every social media dance. Discover which sites you should be using and how to sort through the demographics. Realize that it's about quality, not quantity. In the world of social media, building relationships is the key to your dance routine. Ready, set... let's dance!

SUGGESTED AUDIENCE

DENTISTS D **HYGIENISTS ASSISTANTS STUDENTS OS OFFICE STAFF**

LABORATORY TECHNICIANS SPOUSES

All Attendees

New Speaker at Hinman

Total Health Connection

Keep the Tooth, Build it Up and Place a Crown

Risks and Benefits of Dietary Supplements

Today more of our patients than ever are taking dietary supplements.

What should you advise them to do and how do these supplements

assessment, treatment and management of patients taking selected

affect your treatment for them? Discuss current information about the

Are you condemning teeth that should be saved? Often teeth that have undergone endodontic therapy are left decimated and compromised. From the viewpoint of periodontal health and soft-tissue architecture, it is better to keep a good root. However, a foundation must be placed that can eventually support a crown. The preferred approach is to use fiber posts that bond into the canal and dissipate functional load. Not only is longevity improved, but a tooth-shaded foundation enhancing an all-ceramic crown can be established.

Mr. Joseph D. Jordan Course Sa390 1:30 - 3 p.m. D ST

No Fee



The Next Step: Associateships and the New Dentist

Associateship positions offer a wealth of experience for new dentists and are often seen as the "next step" after graduation. Discover how to evaluate associateship positions from the standpoint of the new dentist and the host doctor, including the economic benefits, the volume factor and the probability for long-term success. Understanding the perspectives that both parties bring to the position can help ensure a successful and fulfilling association.

SATURDAY MARCH



Atlanta Welcomes The Thomas P. Hinman Dental Meeting









Please visit **attend.atlanta.net/hinman** and use it as a resource to help you plan your visit to our city.

With so much to do, you might even want to come a day earlier or stay a few days later to experience all our city has to offer.

Nathan Deal, Governor of Georgia and Kasim Reed, Mayor of Atlanta welcome you to Atlanta.

AmericasMart Shopping Course Th400

9 a.m. – 4 p.m.

Also available on Friday (Fr403)

Fee: \$20



AmericasMart (Building 3), home to fashion, fine jewelry and accessories wholesale showrooms, is typically only open to trade professionals, but it will open its doors to registered Hinman attendees who show a name badge and ticket.

Note: Showrooms offer limited samples of clothing and accessories. Showroom days and times vary.

Showrooms accept cash, but may require minimum amounts for credit card purchases. No strollers or children under the age of 12 will be admitted.

Tickets for this event may be purchased prior to the Meeting or at the Ticket Sales desk in the Registration Hall.

Take the Hinman Shuttle from the main entrance of the GWCC to The Westin Peachtree Plaza. Walk one block north on Spring Street to the AmericasMart Building 3 main entrance located at 250 Spring Street.

Keynote Session with Captain Richard Phillips Course Th401 5:30 – 7:30 p.m. GWCC, Sidney Marcus Auditorium No Fee

Join us for the official opening ceremony of the Hinman Dental Meeting! Doors and cash

bar open at 5 p.m. with a musical prelude until 5:30 p.m. The Keynote Session introduces the Meeting's Featured Clinicians and Keynote Speaker, Captain Richard Phillips.

For five days in April 2009, the world was glued to their TV screens as Captain Richard Phillips became the center of an extraordinary international drama when he was captured by Somali pirates who hijacked his ship, the first hijacking of a U.S. ship in more than 200 years.

The hostage drama began on Wednesday, April 8th when a small band of pirates swung grappling hooks and climbed ropes from their skiff onto the Maersk Alabama, a container ship ferrying food aid to East Africa. To protect his crew, Captain Phillips made a conscious decision to put himself directly in harm's way, knowing full well that he might pay the ultimate price for his decision. Amid the standoff, he offered himself as a hostage.

Captain Richard Phillips is the author of *A Captain's Duty: Somali Pirates, Navy SEALs, and Dangerous Days at Sea*, about his experience and his remarkable rescue. This dramatic story was also transformed into an Academy-Award and Golden-Globe nominated film, Captain Phillips, which hit the big screens in fall of 2013.

Captain Phillips is a graduate of the Massachusetts Maritime Academy and a licensed American merchant mariner. He became Captain of the MV Maersk Alabama in 2009. Captain Phillips married Andrea Coggio in 1987. They have two children, Mariah and Danny and reside in Underhill, Vermont.

Marvin C. Goldstein Memorial Lecture

This session is sponsored by the Atlanta chapter of the Alpha Omega International Dental Fraternity in cooperation with the Thomas P. Hinman Dental Meeting. The Fraternity has dedicated this lectureship in memory of Dr. Marvin C. Goldstein.

KEYNOTE PRIZES

All paid registrants are eligible for, and must be present to win, two \$500 gift cards. One gift card will be awarded to a dentist and one gift card will be awarded to an auxiliary. Deposit the appropriate ticket (included in your registration packet) in the hopper when entering the auditorium beginning at 5 p.m. for a chance to win. The Keynote Session begins promptly at 5:30 p.m. Tickets must be deposited in the hopper prior to 5:25 p.m.





EVENTS SPECIAL

FRIDAY

Pilates at the Marriott Marquis Event Fr402 | 7 - 7:30 a.m. No Fee

Start your day off right! Register for complimentary Pilates on Friday morning. Check website for additional details.



Yoga - Location TBD Event Fr412 | 7 – 7:30 a.m. No Fee

Start your day off right! Register for complimentary yoga. Check website for additional details.

AmericasMart Shopping Event Fr403 | 9 a.m. – 4 p.m.

Also available on Thursday (Course Th400)

Fee: \$20

AmericasMart (Building 3), home to fashion, fine jewelry and accessories wholesale showrooms, is typically only open to trade professionals, but it will open its doors to registered Hinman attendees who show a name badge and ticket.

Note: Showrooms offer limited samples of clothing and accessories. Showroom days and times vary. Showrooms accept cash, but may require minimum amounts for credit card purchases. No strollers or children under the age of 12 will be admitted.

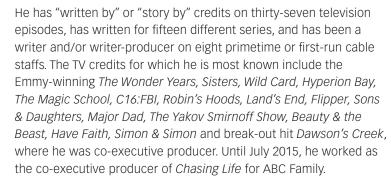
Tickets for this event may be purchased prior to the Meeting or at the Ticket Sales desk in the Registration Hall.

Take the Hinman Shuttle from the main entrance of the GWCC to The Westin Peachtree Plaza. Walk one block north on Spring Street to the AmericasMart Building 3 main entrance located at 250 Spring Street.

Hinman Luncheon with Jeffrey Stepakoff at the Omni Hotel Event Fr404 | 11:45 a.m. - 1:30 p.m. Fee: \$65

Hollywood producer, love story author and **Georgia Film Academy executive director** shares stories from his exciting career in entertainment!

Jeffrey Stepakoff was raised in Atlanta. He is an accomplished writer-producer and an experienced academic, with a 28-year entertainment industry career. After earning a BA from the University of North Carolina at Chapel Hill, School of Journalism and Mass Communication, and then completing his Master of Fine Arts in Playwriting at Carnegie Mellon University, School of Drama, Stepakoff moved to Hollywood and began writing and producing film, television and digital entertainment.



Since 2006, Stepakoff has held a professorship in Film and Television Writing at Kennesaw State University. He was recently named as the first executive director of the Georgia Film Academy. He is now tasked with heading the effort to coordinate programs, curriculum and special learning experiences for students enrolled in Georgia's university and technical college systems. The academy will be a virtual institution with the ability to operate where needs and opportunities exist across the state.

Atlanta Brews Cruise Event Fr405 | 12:30 - 5:30 p.m.

Board bus at main entrance of GWCC at 12:30 p.m. for 12:45 p.m. departure.

Return bus will board at 5 p.m. for 5:15 p.m. departure **Fee: \$68** (Attendees must be 21 to participate in this event)

There's no better, or safer, way to taste the beer made right here in Atlanta than on this tour. Visit one of the largest craft breweries in the country, SweetWater Brewing Company, brewer of several tasty beers. Tour the oldest brewery in Georgia, Red Brick Brewing. Finish the day in a local brewpub, 5 Seasons Brewing, where you will sample some of Atlanta's favorite beers and enjoy some delicious snacks. Best thing of all, Brews Cruise does all the driving!

Wine Tasting and Seminar with Mr. Michael Gallant **Event Fr406** | 3 – 5 p.m. **Omni Hotel, South Tower, Atrium Terrace** Fee: \$55

The wine tasting this year will feature a survey of multiple wine styles and wine regions. It will begin with some exciting sparkling wine and close with a port styled wine. In between, be prepared to try some exciting white wines that are crisp, clean and delicious. The tasting

will also feature several red wines including a bold California red, and a supple, balanced, French red. As always, commentary from our regular "wine guy," Michael Gallant, is a favorite part of the program.



Register Today!

Ugure invited



Friday, March 18 @ 7-10:30 p.m. | Georgia Dome | Event Fr407 \$10 per person (all registered meeting attendees eligible)

EVENT DETAILS

Hinman's Night Out is an all-new event experience that you don't want to miss! All registered attendees are invited to a night of Dancing in the Dome.

Dance the night away with Starstruck, a west coast-based band bringing us an unforgettable show that highlights the classic hits and today's favorites in an impressive venue.

The party will highlight music through the decades, complete with go-go dancers, decade-themed booths, photo opportunities, interactive games and a variety of food and beverage stations.

Attire: Dressy Casual.

HIGHLIGHTS

Make the most of the evening by dressing in attire from your favorite decade. For those who participate, there will be a **costume contest** with cash prizes at 8:15 p.m.

A parachute drop takes place at 9:15 p.m. with \$2,500 in prizes. Make sure to be present for a chance to win!

HOW TO GET THERE

The Hinman hotel shuttle routes will run until 11 p.m. (the Omni Hotel is an additional stop during this time only). The Dome is within walking distance of the GWCC. Parking is available in the Gold lot for \$10.

TICKETS

The \$10 entry ticket includes a variety of food stations and two drink tickets redeemable between 7 and 9 p.m. for beer or wine for attendees over 21 years of age. Other beverages will be available for purchase and cash bars will remain open until 10:30 p.m.

Everyone attending MUST register for the event; tickets are required for entry.

There are a LIMITED number of tickets available, so early purchase is highly encouraged.

SATURDAY

Pilates at the Westin Peachtree Plaza Event Sa413 | 7 – 7:30 a.m. No Fee

Start your day off right! Register for complimentary Pilates on Saturday morning. Check website for additional details.



Yoga at the Omni Hotel Event Sa414 | 7 - 7:30 a.m. No Fee

Start your day off right! Register for complimentary Yoga on Saturday morning. Check website for additional details.

Junior League of Atlanta Tour of Kitchens Event Sa409 Details and ticket price TBD



The 19th Annual Tour of Kitchens will showcase fourteen of Atlanta's finest residential kitchens created by the city's most celebrated kitchen designers.



The event will be held on Saturday, March 19, 2016 from 10:00 am to 4:00 pm and Sunday, March 20, 2016 from 11:00 am to 5:00 pm. Many of the elite chefs in Atlanta will perform culinary demonstrations in various homes on the self-guided

Tour. The JLA's Tour of Kitchens is a self-guided, self-directed tour, which may include uneven or steep terrain.

Transportation will be provided to a select few homes on Saturday from the GWCC main entrance. Check website in January for additional details.

Topgolf Atlanta Event Sa410 Details and ticket price TBD

Topgolf is the premier golf entertainment complex where the competition of sport meets your favorite local hangout. You can challenge your friends and family to addictive point-scoring golf games that anyone from the hopeful pro golfer to your neighbor's 7-year-old kid can play year-round. Just picture a 240-yard outfield with dartboard-



like targets in the ground. The closer to the center or "bull's-eye" you get and the farther out you hit your microchipped balls, the more points you receive. Score even bigger with Topgolf's extensive food and beverage menu that is sure to impress even the pickiest foodies. It's not golf – it's Topgolf. Give it a shot!

Check website for additional details.



Dental Student Networking Lunch
Course Sa411 | 11:30 a.m. – 12:30 p.m.
All Dental Students
GWCC
No Fee

Join other dental students and Hinman member dentists for a casual lunch. Take advantage of the opportunity to hear a panel share stories of topics not learned in school: how and where to find a practice, how to hire a staff, the benefits of organized dentistry and the chance to ask questions of successful practicing dentists. Register in advance to ensure a spot in this event.





Featured Clinician

Dr. Edward P. Allen Dallas, TX

- Founder of the Center for Advanced Dental Education
- Former President of the American Academy of Esthetic Dentistry
- Master Clinician Award from the American Academy of Periodontology

See pages 7, 17, 27, 33, 53, 58



- Founder and President of the Total Patient Service Institute
- Co-founder of the Smiles for Life® Foundation
- Named "Dental Businessman of the Year" by Excellence in Dentistry See pages 7, 21, 27, 28, 48, 53, 62



Special Lecturer

Dr. Patricia Blanton Charleston, SC

- Many years of combined experience in anatomy and clinical dentistry
- Library named in her honor at the Baylor College of Dentistry
- · Recipient of the Gold Medal for Distinguished Service Award from the Texas Dental Association

See pages 7, 24, 27, 40, 43



Featured Clinician

Dr. Lee Ann Brady Phoenix, AZ

- Director of Education for Clinical Masterv
- Developer of online instruction library at www.leeannbrady.com
- Clinical editor of SSC Journal

See pages 7, 10, 14, 27, 35, 53, 58



Special Lecturer

Ms. Lillian Caperila Shwenksville, PA

- Licensed dental hygienist and professional educator
- Past President of the Pennsylvania Dental Hygienists' Association
- Recipient of the ADHA Irene Newman Award in Professional Achievement

See pages 7, 15, 27, 38, 39, 53, 64



Special Lecturer

Dr. Anthony R. Cardoza Santee, CA

- Pioneer in laser applications in clinical dentistry
- Fellow of the World Clinical Laser Institute
- Lectures extensively on lasers and forensic dentistry

See pages 7, 12, 15, 27, 37, 40



Special

Lecturer

Special Lecturer

Dr. David A. Beach Wesley Chapel, FL

- Diplomate of the American Board of Endodontics
- Author of several articles on endodontic topics for national dental magazines

See pages 7, 21, 27, 33, 53, 58



Special Lecturer

Dr. Laura D. Braswell Atlanta, GA

- · Former research scientist and clinical instructor at Emory University
- Fellow of the American College of Dentists
- Owner of Buckhead Periodontics See pages 7, 18, 27, 35, 50, 53, 55



Special Lecturer

Dr. Ravmond Choi Tustin, CA

- Assistant Clinical Professor at the University of Southern California (USC) School of Dentistry
- Founder of the Global Mini Implant Institute (GMI)

See pages 7, 11, 27, 34



Featured Clinician

Dr. Charles Blair Belmont, NC

- Leading authority on strategic planning for dental practices
- Extensive publications on insurance coding and related issues
- Founder of practicerbooster.com

See pages 7, 16, 27, 40, 42, 53, 63



Special Lecturer

Dr. James Braun Saginaw, MI

- Full-time private prosthodontics practice for more than 25 years
- Numerous seminars, workshops and webinars for various dental associations
- Consulting work with dental manufacturers for new product development

See pages 7, 25, 27, 40, 49, 53, 54, 65



Featured Clinician

Dr. Gordon Christensen Provo, UT

- CEO of the Clinicians Report Foundation (formerly CRA), which has performed and published dental research since 1976
- Helped initiate the University of Kentucky and University of Colorado dental schools
- Founder and Director of Practical Clinical Courses (PCC)

See pages 7, 14, 17, 27, 28, 39



Seminar Series

Ms. Jen Blake Brownsburg, IN

See pages 7, 24

• Vice President of Corporate Relations for the Dental Assistants Foundation (DAF)



Special Lecturer

Dr. Jonathan A. Bregman Chapel Hill, NC

- Presenter of more than 150 programs on early oral cancer detection and practice management
- Holder of CAFL (Certified Action) Formula Leader) certification as a dental coach
- Long-time faculty member at University of North Carolina Hospital Dental Clinic

See pages 7, 16, 27, 37, 42, 53, 62



Featured Clinician

Dr. David Clark Tacoma, WA

- Founded the Academy of Microscope-Enhanced Dentistry in 2002
- Research into retention, wear and fracturing of composites and restored teeth
- Developer of new techniques. materials and burrs for restoration

See pages 7, 17, 27, 34, 53, 59





Seminar Series

Dr. Melinda B. Clark Albany, NY

- Associate Professor of Pediatrics at Albany Medical Center
- Editor and lead author for the AAP oral health education program, Protecting All Children's Teeth (PACT)
- Currently Treasurer, AAP NY Chapter 1 and Upstate NY Chapter 1 Oral Health Advocate

See pages 29, 57



Clinician

Dr. John C. Cranham Chesapeake, VA

- Internationally recognized speaker on cosmetic, restorative and implant dentistry
- Clinical Director of The Dawson Academy
- Associate Clinical Professor at the Medical College of Virginia



Series

See pages 7, 14, 17, 27, 39, 43

Seminar

Dr. Harold L. Crossley Cambridge, MD

- Professor Emeritus at the University of Maryland Dental School
- Recipient of the 2008 Gordon Christensen Lecturer Recognition award
- · Co-author of four books and numerous articles on pharmacology See pages 7, 16, 27, 46, 49, 53, 59



Featured

Clinician

Seminar Series

Dr. Ellen Daley Tampa, FL

- Professor at the University of South Florida College of Public Health
- Faculty member with the H. Lee Moffitt Cancer Center

See pages 7, 20, 27, 45



Featured Clinician

Ms. Karen Davis Richardson, TX

- Founder of Cutting Edge Concepts®
- Recognized as a "Top Clinician in Continuing Education" by Dentistry
- Serves on the Corporate Council for Dimensions of Dental Hygiene See pages 7, 22, 27, 41, 48, 53, 60



Seminar Series

Special

Lecturer

Mr. Arian Deutsch Surprise, AZ

- Owner of Deutsch Dental Arts, LLC
- Over 22 years' experience in implant-supported dental prosthetics
- Adjunct faculty member at the Arizona School of Dentistry and Oral Health

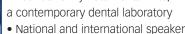
See pages 2, 61

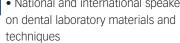


- Course director of Pathology and Infection Control at West Coast University, Department of Dental Hygiene
- Nationally recognized speaker, author and consultant on dental hygiene topics

See pages 7, 18, 27, 32, 36, 53, 56







• Member of the Editorial Advisory Board for Inside Dental Technology

See pages 2, 61



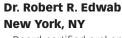
Special Lecturer

Featured

Clinician

Dr. Timothy Donley Bowling Green, KY

- Private practice in periodontics and implantology
- Former editor of the Journal of the Kentucky Dental Association
- Listed as a Leader in Continuing **Education by Dentistry Today** See pages 7, 12, 14, 27, 34, 43





 Lecturer on basic oral surgery for the general practitioner

• Executive Director of the Greater New York Dental Meeting See pages 7, 9, 27, 34, 37, 53, 54



Seminar Series

Mr. Jungo Endo Santa Monica, CA

- Advocate of high-fidelity, esthetically pleasing colored ceramics for implant rehabilitation
- Lecturer on problems and solutions in esthetic restorations

See pages 2, 61



Special Lecturer

Ms. Debra L. Engelhardt-Nash Huntersville, NC

- Prolific writer and presenter in the dental field
- Currently Vice President/President-Elect of the National Academy of **Dental Management Consultants**
- Recipient in 2008 of the Distinguished Service Award from the American Dental Assistants Association

See pages 7, 19, 21, 27, 47, 53,



Featured Clinician

Dr. John C. Flucke Lee's Summit, MO

- A tireless advocate of new technology in dentistry and in personal life
- Technology Editor for Dental Products Report magazine and author of its "Technology Evangelist" columns
- Lectures extensively on clinical dentistry and technology in dentistry

See pages 7, 21, 43, 45, 64



Special Lecturer

Mr. Terry Fohey Bogart, GA

- Creator of a dental laboratory that partners with dentists to create a shared knowledge base of "best practice" treatments
- Past president of the Georgia Dental Lab Association
- Founder of NuCraft Dental Arts and The Dental A.R.T.S. Center See pages 27, 47





Featured Clinician

Dr. Gregory J. Folse Lafayette, LA

- Provider of mobile dental care and denture fitting to geriatric parients in Louisiana
- Strong advocate in the political and media spheres for better dental care for vulnerable patient populations

See pages 7, 11, 20, 27, 36, 45



Special Lecturer

Dr. Marc J. Geissberger Greenbrae, CA

- Professor and Chair of the Department of Integrated Reconstructive Dental Sciences at University of the Pacific, School of Dentistry
- Published author in the areas of dental materials, contemporary fixed prosthodontics and esthetic dentistry
- Presenter of lectures and handson workshops on contemporary clinical practice worldwide See pages 7, 11, 27, 44, 46, 53, 64



Special Lecturer

Dr. Gretchen Gibson Fayetteville, AR

- Teacher and practitioner of geriatric dental care at the VA Medical Center in Fayetteville, AR
- Lectures, teaches and writes on geriatric dental care, salivary dysfunction, oral health of the homeless and fluoride strategies in high-risk patients

See pages 2, 7, 13, 27, 30, 60



Special Lecturer

Dr. Theresa S. Gonzales Charleston, SC

- Recently retired from a long career with the United States Army Dental Corps
- Recipient of the International College of Dentists Award for Excellence in Research
- Currently Professor of Oral
 Pathology and Director of Orofacial
 Pain Management at the Medical
 University of South Carolina,
 James B. Edwards College of
 Dental Medicine

See pages 7, 19, 20



Special Lecturer

Ms. Renee C. Graham Lake Park, GA

- Southeast Clinical Educator for DENTSPLY Professional
- Director of Dental Programs at Valdosta Technical College in Valdosta, Georgia
- Site Visitor for the Commission on Dental Accreditation since 2003 See pages 7, 10, 12, 27, 35, 50



Featured Clinician

Dr. Henry Gremillion New Orleans, LA

- Dean of the Louisiana State
 University Health Sciences Center
 School of Dentistry
- Director of the Parker E. Mahan Facial Pain Center, 1992 – 2008

See pages 7, 17, 27, 33, 53, 58



Special Lecturer

Dr. JoAnn Gurenlian Haddonfield, NJ

- Current President of the International Federation of Dental Hygienists
- Entrepreneur offering consulting and continuing education services to health care professionals
- Widely published author and presenter in the dental field; co-author of the textbook, Preventing Medical Emergencies: Use of the Medical History

 See pages 27, 41, 43, 53, 62



Featured Clinician

Dr. Harald O. Heymann Chapel Hill, NC

- Thomas P. Hinman Professor of Restorative Dentistry at the University of North Carolina School of Dentistry
- Past-President and Fellow of the American Academy of Esthetic Dentistry
- Co-Senior Editor of the textbook, Sturdevant's Art and Science of Operative Dentistry

See pages 7, 14, 18, 27, 44, 45



Featured Clinician

Dr. Frank O. Higginbottom Dallas, TX

- Private practice in esthetic, restorative and implant dentistry
- Professor, Department of Restorative Sciences and Graduate Prosthodontics, Baylor College of Dentistry
- Honorary member of the American College of Prosthodontics

See pages 7, 16, 27, 36, 45, 53, 54



Featured Clinician

Dr. Randy F. Huffines Johnson City, TN

- Director of Geriatric Dentistry at the Quillen Medical Center in Johnson City, TN
- Member since 2004 of the American Dental Association's Elder Care Task Force
- Past President and Fellow of the American Society for Geriatric Dentistry

See pages 2, 7, 13, 14, 27, 30, 40, 60



Special Lecturer

Dr. Bart Johnson Seattle, WA

- Co-owner of Seattle Special Care Dentistry, a private practice dedicated to patients with medical issues
- Co-founder and Director of the Swedish Medical Center GPR program
- International lecturer on how medicine and pharmacology intersect with dentistry

See pages 7, 20, 27, 42, 53, 59



Special Lecturer

Mr. Joseph D. Jordan Belmont, NC

- Dental exclusive attorney and President of JPA Dental Transitions
- Admitted to the North Carolina State Bar in 2004
- Represents new and established dentists in the areas of practice transitions and associateship placement

See pages 7, 22, 27, 28, 53, 61, 65





Special Lecturer

Dr. Parag Kachalia San Francisco, CA

- Vice Chair of Simulation, Technology and Research for the complex and esthetic rehabilitation program at the University of the Pacific
- Fellow of the American College of Dentists
- Consultant for many dental materials and dental technology companies See pages 7, 21, 27, 28, 35, 53, 55



Special Lecturer

Ms. Laney Kay Marietta, GA

- Nationally known speaker and writer on technical and regulatory topics
- Associated with Entertaining Training, LLC

See pages 7, 17, 27, 41, 53, 60



Featured Clinician

Dr. Wayne Kerr Conyers, GA

- Field Evaluator for CRFoundation for 24 years
- Recipient of the Life-Long Learning and Service Recognition Award from the Academy of General Dentistry in 2011
- Honored Fellow of the Georgia Dental Association

See pages 7, 13, 27, 28, 53, 61



Special Lecturer

Dr. Mark Kleive Black Mountain, NC

- Extensive dental practice experience in Minnesota and North Carolina
- Caring, comprehensive oral healthcare provider and inspiring educator

See pages 7, 12, 27, 34, 53, 55



Special Lecturer

Mr. Steve Kraus Atlanta, GA

- Clinical Assistant Professor in the Division of Physical Therapy, Department of Rehabilitation Medicine, Emory University School of Medicine
- Specialist in the evaluation and treatment of patients suffering from temporomandibular (TMD) and cervical spine disorders
- Board-certified clinical specialist in Orthopedic Physical Therapy (OCS) **See pages 27, 47, 53, 64**



Special Lecturer

Dr. Pat Little Calhoun, GA

- Nationally recognized dental fraud examiner, consultant, lecturer and author
- Senior Fraud Examiner with Prosperident, where he advises dentists on matters related to fraud and embezzlement
- Presenter of continuing education courses and consultant on dental financial systems

See pages 7, 22, 27, 45, 47



Special Lecturer

Dr. Louis Malcmacher Cleveland, OH

- President of the American
 Academy of Facial Esthetics (AAFE)
- Author and lecturer on smile design esthetics and facial injectable therapy
- Master, Academy of General Dentistry

See pages 7, 8, 9, 27, 31



Featured Clinician

Dr. Thomas R. McDonald Athens, GA

- Clinical Instructor in Oral Rehabilitation, Medical College of Georgia School of Dentistry since 1983
- Frequent lecturer in the area of occlusion, restorative dentistry, esthetics and provisional restorations
- Fellow of the American College of Dentists

See pages 7, 11, 15, 27, 39, 44



Featured Clinician

Dr. Dale A. Miles Fountain Hills, AZ

- Professor of Oral and Maxillofacial Radiology, University of Texas Dental School
- Named one of the "Top 100 Clinicians in CE" for the last 13 years by Dentistry Today
- Full-time practice in Oral and Maxillofacial Radiology reading CBCT scans for dentists

See pages 2, 7, 23, 27, 30, 53, 54



Special Lecturer

Dr. Ben Miraglia Mt. Kisco, NY

- Private practice
- Invisalign faculty member
- Board member, American

Academy of Cosmetic Orthodontics

See pages 9, 12



Special Lecturer

Dr. John A. Molinari Ann Arbor, MI

- Director of Infection Control for the Dental Advisor
- Lectures nationally and internationally on infectious diseases and infection control
- Consultant for the CDC, ADA Council on Scientific Affairs, Council on Dental Practice and regional hospitals

See pages 7, 18, 27, 32, 48, 53,



Special Lecturer

Mr. Wes Moss Atlanta, GA

- Host of Money Matters, the longest-running live call-in, investment and personal finance radio show in the United States
- Chief Investment Strategist at Capital Investment Advisors (CIA)
- Named one of the top 40 investment advisors under 40 in the country by *Investment News* in 2014 **See pages 27, 28, 49, 53, 61**



Special Lecturer

63

Dr. Mark T. Murphy Rochester Hills, MI

- Principal of Funktional Tracker and Lead Faculty for Clinical Education at Microdental
- Adjunct Faculty at the University of Detroit Mercy Hospital and the Pankey Institute
- Lectures internationally on leadership, practice management, communication, case acceptance, planning, occlusion and TMD **See pages 7, 19, 27, 32, 43, 53,**





Featured Clinician

Dr. Linda C. Niessen Davie, FL

- Dean and Professor, Nova Southeastern University College of Dental Medicine, Fort Lauderdale, FL
- Author of more than 80 publications, numerous book chapters and a textbook, Geriatric Dentistry: Aging and Oral Health See pages 2, 7, 15, 23, 27, 42,



Special Lecturer

Dr. Brian Novy Westborough, MA

- International lecturer on dental caries and dental materials
- Extensive publications in numerous journals, including JADA and the Journal of Evidence-Based Dental Practice
- Served on the ADA Council of Scientific Affairs

See pages 7, 24, 27, 46, 49





Clinician

- Orofacial Pain Center, University of Kentucky College of Dentistry
- "The International Dentist of the Year Award" from the Academy of **Dentistry International**
- Numerous publications dealing with occlusion, TM disorders and orofacial pain

See pages 7, 15, 18, 27, 41, 47



Featured Clinician

Ms. Laci L. Phillips Chesterfield, NM

- Speaker and team technology coach for dental practices through her company, Practice Dynamics
- Has written columns for Dental Office, Hygienetown, Docs of Dentistry & American Dental Assistants Association and DentistryiQ.com

See pages 7, 13, 27, 38, 49, 53, 59, 65



Featured Clinician

Dr. George F. Priest Hilton Head Island, SC

- Long-time practice in esthetic, advanced restorative and implant dentistry
- Regular contributor to many acclaimed dental journals
- Former professor in graduate prosthodontics at Emory University See pages 7, 15, 27, 39, 44, 53,



Featured Clinician

Dr. Gregory L. Psaltis Olympia, WA

- Pediatric dentist for 40 years
- Speaks at many national and international dental meetings and has been published in several professional journals
- Recent recipient of the Gordon Christensen Lecturer Recognition Award

See pages 3, 7, 23, 29, 53, 54, 57



Special Lecturer

Ms. Karen A. Raposa Ravnham, MA

- Clinical Education Manager with Hu-Friedy Manufacturing Company
- Former assistant professor in Boston University's Department of General Dentistry
- First recipient of the Dimensions of Dental Hygiene's Professional Achievement Award in 2010 See pages 7, 10, 25, 27, 32



Special Lecturer

Dr. David L. Rothman San Francisco, CA

- Former Chair of the Department of Pediatric Dentistry, University of the Pacific School of Dentistry (1989-1998)
- Fellow of the American Academy of Pediatric Dentistry
- Clinical Associate Professor. Department of Pediatric Dentistry, CWRU School of Dental Medicine See pages 3, 7, 11, 29, 57



Special Lecturer

Dr. Sam Shamardi Cambridge, MA

- Clinical Instructor at the Harvard Dental Division of Periodontics
- Founder of Dental Innovations LLC, a start-up company introducing novel technologies to the dental field
- Lectures both nationally and internationally on various periodontal topics

See pages 7, 22, 27, 42, 53, 55, 62



Featured Clinician

Dr. Nader Sharifi Chicago, IL

- Has presented more than 400 lectures covering numerous topics in restorative dentistry
- Gordon Christenson Distinguished Lecturer Award (Chicago Dental Society, 2007)
- Former Assistant Professor at Northwestern University

See pages 7, 10, 27, 36, 39



Seminar Series

Dr. J. C. Shirlev Atlanta, GA

- Currently in command of a 150-bed U.S. Navy field hospital consisting of 650 personnel, including 80 physicians and 220 nurses
- Pediatric dentist with the Center for Craniofacial Disorders at Children's Healthcare of Atlanta
- Immediate Past President of the American Board of Pediatric Dentistry

See pages 3, 29, 57



Featured Clinician

Dr. Lee H. Silverstein Marietta, GA

- Associate Clinical Professor of Periodontics, Georgia Health Sciences University
- Lectures both nationally and internationally on periodontal plastic surgery, dental implantology, hard and soft tissue regenerative surgical techniques and oral medicine
- Author of four highly acclaimed textbooks

See pages 7, 10, 24, 27, 32, 44, 53, 55





Seminar Series

Mr. Thomas Sing Medford, MA

- Master dental technician working at Boston Prosthodontics Dental Group
- · Opened Oral Design New England laboratory in 2012
- Visiting lecturer at Tufts and Harvard University School for **Dental Medicine**

See pages 2, 61



Special Lecturer

Ms. Pamela Smith Orlando, FL

- Nutritionist, culinary consultant, author and radio host who coaches professional, corporate and life athletes in winning plans
- Founding principal of Shaping America's Plate, working to increase communities' offerings of fresh, innovative and tasty menu items
- Author of 15 books, including her best-selling Eat Well-Live Well, The Energy Edge, Diet Trap and When your Hormones Go Haywire

See pages 7, 16, 25, 27, 41, 48



Special Lecturer

Dr. Jamison R. Spencer Boise, ID

- Director of the Center for Sleep Apnea and TMJ in Boise, ID
- Director of Dental Sleep Medicine for Lane and Associates Family Dentistry in Raleigh, NC
- Co-director of Dental Sleep Medicine Mini Residencies at Tufts University and University of the Pacific

See pages 7, 11, 20, 27, 36, 46



Special Lecturer

Dr. Ann E. Spolarich Cave Creek, AZ

- Internationally recognized author and speaker on pharmacology and the care of medically complex patients
- · Professor, Course Director of Clinical Medicine and Pharmacology. and Director of Research at the Arizona School of Dentistry and Oral Health
- Associate Director of the National Center for Dental Hygiene Research and Practice

See pages 7, 25, 27, 41, 43, 53, 62, 65



Featured Clinician

Dr. John A. Svirsky Richmond, VA

- Board-certified oral and maxillofacial pathologist at Virginia Commonwealth University (VCU) in Richmond, VA
- Honorary member of the Hinman **Dental Society**

See pages 7, 22, 27, 41, 48, 53,



Featured Clinician

Dr. Walter F. Turbyfill West Columbia, SC

- Private practice
- Member of numerous dental organizations

See pages 7, 16, 27, 42, 49, 53,



Special Lecturer

Dr. Thomas Viola Columbus, NJ

- Director of Student Experiential and Professional Preparation for the Doctor of Pharmacy Degree Program at the Philadelphia College of Pharmacy
- Clinical educator, published writer and professional speaker, in the areas of dental pharmacology and local anesthesia
- Writes the pharmacology column for General Dentistry magazine and serves as a member of that publication's Advisory Board See pages 7, 15, 19, 27, 40, 48, 53, 64



Special Lecturer

Dr. Neil Warshawsky Chicago, IL

- Founder and owner of Get It Straight Orthodontics, a leadingedge orthodontic network in the Chicago area
- Over 20 years of experience with cleft palate and craniofacial cases
- Associate Professor of Orthodontics at the University of Illinois Craniofacial Center

See pages 7, 12, 21, 27, 32, 47



Special . Lecturer

Dr. James Wood Healdsburg, CA

- Forensic Dental Consultant to six Northern California counties and the California Department of Justice Missing/Unidentified Persons Unit
- Member of the Federal Disaster Mortuary Operational Response
- Numerous volunteer roles with the California Dental Association, including the Board of Trustees and the Government Affairs Council See pages 7, 23, 27, 37, 46, 53,

64, 68



Special Lecturer

Dr. Richard Young San Bernardino, CA

- Assistant Professor of Restorative Dentistry at Loma Linda University School of Dentistry, co-directing the undergraduate dental aesthetics program and lecturing in the practice management program
- Recognized worldwide for his expertise in digital dental photography

See pages 7, 24, 27, 32, 48, 58, 59



SATURDAY, MARCH 19





Are you planning to hire an associate or a new staff member? Are you looking for a job?

Don't miss out on your chance to post your open positions or learn about job openings. **Career Connections by Hinman** is a great way to network and connect with top dental practices.

Here are some quick tips to make the most out of your experience:

- Step One:
 Update your CV or resume and social media profiles. Consistency is important.
- 2 Step Two:
 Login prior to the event, review the openings, prioritize the employers that you want to visit, and prepare a quick introduction.
- **Step Three:**Bring a positive attitude and dress appropriately for a professional interview.
- **Step Four:**Prepare questions in advance. Keep conversations focused. Creating sticky notes can be a great way to remind yourself of your top selling points.
- **Step Five:**Follow up. Send a thank you note or e-mail for information and guidance received.



SATURDAY 1-3 p.m.

Please visit *hinman.org/careerconnections.aspx* for more information.





Visit the 2016 Exhibit Hall to source the most cutting-edge technology, services, products and education the dental industry has to offer. With more than 430 companies, the dynamic Hinman exhibit floor provides a unique experience. Search the exhibit floor for your favorite and new "must-see" exhibitors on *hinman.org* or search for the Hinman app in the App Store or Google Play Store.

Free WiFi in the Exhibit Hall

Hinman is providing free WiFi on the exhibit hall floor for the entire meeting.

TECHNICAL EXHIBITS SCHEDULE OF EVENTS

Thursday, Marc	ch 17	Friday, March 1	18	Saturday, Marc	h 19
9 a.m.	Hall Opens	9 a.m.	Hall Opens	9 a.m.	Hall Opens
10 a.m. – 1 p.m.	Table Clinics	11 a.m. – 3 p.m.	Hinman Eatery Hours	10 a.m. – 2 p.m.	Hinman Eatery Hours
11 a.m. – 3 p.m.	Hinman Eatery Hours	11 a.m. – 2 p.m.	Table Clinics	11 a.m. – 2:30 p.r	n.Table Clinics
2 – 5 p.m.	Table Clinics	3 – 6 p.m.	Table Clinics	3 p.m.	Hall Closes
5 p.m.	Hall Closes	6 p.m.	Hall Closes		

TECHNICAL EXHIBITS HALL FEATURES

TOTAL HEALTH PAVILION

Stop by and visit our new Total Health Pavilion. Learn about healthy living, sample nourishing snacks and talk to lifestyle experts. Earn complimentary CE. Times for CE courses TBD. Located in the back of the 1600 aisle next to Table Clinics.

TABLE CLINICS

Earn free continuing education credits in the Hinman Table Clinics. Table Clinics are scientific table-top presentations approximately 10 minutes each in length, and are presented by volunteers from the dental community. Receive a code for one hour of continuing education credit for each hour spent in the table clinics area. Enter at the back of the 1900 aisle.

ATTENDEE LOUNGES

Back by popular demand, we will have an attendee lounge. Located just outside of course rooms three and four, the attendee lounge is a great place on the exhibit floor to meet up with friends and colleagues.

DAILY E-NEWSLETTER

The daily e-newsletter is the attendee e-resource. This news resource will contain activities and events on the exhibit floor, available courses, and up-to-date information on speakers and courses from the previous day. Opt-in to receive e-mail alerts when you register and you'll receive the daily e-newsletter.

MESSAGES TO OUR MILITARY

Hinman and Bennett Graphics have joined forces again to give you the opportunity to thank the women and men who defend our freedom. Visit the Messages to our Military booth #236 and complete a postcard of thanks. *OR*... bring a stack of already written notes from your office, staff and patients with you to the Meeting.

HINMAN DINING DOLLARS

Save a dollar a day and use the Dining Dollar coupons in the Eateries on the exhibit Floor. Dining Dollars can be found in the on-site exhibitor guide, *The Hinman Exhibitor*.



Did you know Muscular-Skeletal Disorders (MSDs) affect more than 50 percent of Dental Professionals?

MSD is the leading cause for premature retirement in clinicians under the age of 50.

The New Ergonomics Evaluation Clinic is one of several initiatives launched by Pelton & Crane to help bring awareness to the health implications of muscular-skeletal disorders (MSDs) effecting the majority of dental professionals. Launched in 2014, Pelton & Crane invites you to their Ergonomics Evaluation Clinic and have a complimentary evaluation on the Hinman Exhibit Floor, booth #201.

oral cavity, the clinician has to bend at the lower back, and elevate and rotate their shoulders. If repeated continually, these Class 4 and 5 movements can create long-term or permanent MSDs." - Dr. Mark Tholen, DDS, MBA and Expert in Ergonomic Office Design.

To learn more about Pelton & Crane's Ergonomics Evaluation Clinic and MSDs, go to *ergonomics.pelton.net*.



Practicing Physical Therapist and American Dental Association Ergonomics & Disability Support Advisory Committee Member, Timothy J. Caruso, leads the team of experienced Ergonomic Professionals in identifying some common risk factors of MSDs.

The Clinic is free to attend. Participating dental professionals can expect expert advice on proper posture and dental ergonomics.

"Dentistry is one of the few professions that actually accepts pain as part of the daily routine" - Timothy J. Caruso.

Pain and discomfort are often the result of improper patient positioning caused by physical impairments and obstructions that limit access to the patient's oral cavity. "When a patient is positioned incorrectly, preventing proper ergonomic access to the



Pelton & Crane



complimentary evaluation on the Hinman Exhibit Floor, booth #201

3Shape

A & K Dental Equipment

A. Titan Instruments

Accutron, Inc.

ACTEON North America

A-dec

ADS South

Advantage Technologies, Inc.

Affinity Bank

Affordable Dentures

AFTCO Transition Consultants

Air Techniques

Airway Management

AMD Lasers

American Eagle Instruments

American Express OPEN

Ameritas Group Dental

anaxdent North America

Anutra Medical

Applied Lighting Solutions Inc.

Aseptico

Aspen Dental

Atlanta Dental Supply

Bank of America Practice Solutions

Bausch Articulating Papers, Inc.

Beaverstate Dental Systems

Belmont Equipment

Benco Dental

Benevis Practice Services

Best Instruments

beWell by FTL Finance

Bien-Air Dental

Bioclear Matrix Systems by Dr. David Clark

BioHorizons

BIOLASE

Bisco Dental Products

Black Diamond Radio

Blair & Associates, Dr. Charles and

Practice Booster

BQ Ergonomics LLC

Blue Cross Blue Shield of Georgia BonaDent Dental Laboratories

BrandMax

Brasseler USA

Brewer Company / Vector R&D

Cain, Watters & Associates

CareCredit

CareCredit- Synchrony

Carestream Dental

Cefla Dental (Anthos, MyRay, NewTom,

Stern Weber)

Centrix, Inc.

Certol International

Classic Craft Dental Lab

Clinician's Choice Dental Products, Inc.

Coast Dental

Coltene/Whaledent, Inc.

Columbia Dentoform Teaching Solutions

Common Sense Dental Products

Convergent Dental

Cool Jaw/Medico International, Inc.

Cosmedent

Crest + Oral-B

Crown Tenant Advisors

Cutco Cutlerv

Dansereau Health Products

Danville Materials, LLC

Darby Dental Supply, LLC

Dear Doctor, Inc.

Delta Dental

Delta Dental of Tennessee and Delta

Dental of South Carolina

Delta Gloves

Demandforce

DenMat

Denovo Dental, Inc.

Dental Access Mobile Clinics

Dental Arts Laboratories, Inc.

Dental Care Alliance

Dental Equipment Liquidators, Inc.

Dental Power International, Inc.

Dental Trax LLC

Dental Tribune America

Dental USA, Inc.

DentalEZ Equipment

DentalEZ Integrated Solutions

DentalVibe

Dentegra Insurance Co.

Dentistry Today

DENTSPLY Caulk

DENTSPLY International

DENTSPLY Maillefer

DENTSPLY Professional

DENTSPLY Raintree Essix

DENTSPLY Tulsa Dental Specialties

Designs for Vision, Inc.

DEXIS

Diatech

Digital Doc, LLC

DMG America

DOCS Education

Doctor.com

Doctors Disability Specialists

DoctorsInternet.com

Doral Refining Corp.

DoWell Dental Products

Doxa Dental

Drake Precision Dental Laboratory

DrQuickLook, Inc.

E eDentallmage

Elevate Oral Care

Ellman, A Cynosure Company

Emory Medical Laboratory-Autocheck

Encompass-Integrated Healthcare

Engle Dental Systems

Enovative Technologies

Essential Dental Systems

EXACTA Dental Direct

First Pacific Corporation

Forest Dental Products, Inc.

Fotona/Lasers4Dentistry

G Garfield Refining Company

Garrison Dental Solutions

GC America Inc.

Gendex Dental Systems

Gendex, NOMAD, SOREDEX, Instrumentarium

Genoray America, Inc.

George Taub Products

GlaxoSmithKline Consumer Healthcare

Glidewell Laboratories

Global Surgical Corp.

Golden Dental Solutions - Physics Forceps

Gordon J. Christensen - PCC

Great Expressions Dental Centers

Great Lakes Orthodontics, Ltd.

Greater New York Dental Meeting

GumChucks

Hager Worldwide, Inc.

Halyard Health

Handpiece Solutions, Inc.

Hartzell Instruments, by DenMat

Hawaiian Moon Aloe

Healthcare Professional Funding Corporation

HealthFirst

Heartland Dental

Henry Schein Dental

EXHIBITORS

EXHIBITORS

Henry Schein Merchandise & Exclusives

Henry Schein Office Design

Henry Schein Practice Management Solutions

Heraeus Kulzer

Hu-Friedy Mfg. Co., LLC

ICW International Implant Direct

Infinite Therapeutics

Infinite Trading Inc

Integrated Dental Systems

Isolite Systems

Ivoclar Vivadent, Inc.

J. Morita USA, Inc.
Jane Group, LLC

Karl Schumacher Dental

KaVo

Keating Dental Arts

Kerr Corporation

Kettenbach

Kilgore International, Inc.

Komet USA

Kuraray America, Inc.

Lares Research

LED Dental

Lending Club Patient Solutions

Leonard Cabinet Co., Inc.

Lester Dine, Inc.

Lips Inc.

Live Oak Bank

LumaDent

MacPractice

McGill & Hill Group

Medicom

Medidenta

Meisinger USA

Meta Biomed Inc.

Microcopy Dental

Midmark Corporation

Millennium Dental Technologies, Inc.

MIS Implants Technologies, Inc.

Modular & Custom Cabinets, Ltd. (MCC)

Nadia International, Inc.

Nanova Biomaterials, Inc.

Nashville Dental, Inc.

National Practice Transitions, LLC

NevinLabs Workstations

New Image Dental Lab

Nobel Biocare

Nordent Manufacturing, Inc.

NSK Dental

NuCraft Dental Arts

OCO Biomedical, Inc.

Officite

Orascoptic

Ossotanium

Otto Trading, Inc.

Pacific Dental Services

Palisades Dental

Panadent

Panoramic Corporation

Parkell, Inc.

Patient Focus

Patterson Dental Supply, Inc.

PDT, Inc. / Paradise Dental Technologies

Pelton & Crane / Marus

PeriOptix, by DenMat

Philips Sonicare and Zoom Whitening

PhotoMed International

Pittman Dental Laboratory

PLANMECA, CAD CAM DIV

PLANMECA, Inc.

PMC Insurance Solutions

PracticeCompass

Premier Dental Products Company

Preventech

Productive Practices

Professional Sales Associates, Inc.

Prophy Magic

ProSites

Prosper Healthcare Lending

Pulpdent Corporation

PureLife Dental

Q-Optics & Quality Aspirators Inc.

Qwikstrips

R & D Services Amalgam Separators

RAMVAC Utility

RGP ERGO

Rhinogram

Rose Micro Solutions

Royal Dental Group & Porter Instrument Co., Inc.

Rx Honing (Sharpening) Machine

S Salvin Dental Specialties

Sapient Dental

SciCan, Inc.

SDI (North America), Inc.

Second Story Promotions

Septodont

Shader Productions

Shofu Dental Corporation

Sikka Software Corporation

Sirona Dental Systems

Smile Reminder

Snap On Optics

Social Dental

Solutionreach

Southeast Medical Books

Southeast Transitions

Splintek Ink / SleepRight

SS White

StarDental Instruments

Sterisil, Inc.

Straumann USA

Sultan Healthcare, Inc.

Sunrise Dental Equipment, Inc.

Sunstar Americas, Inc.

Superior Upholstery Company

Supermax Healthcare / Aurelia Gloves

SurgiTel / General Scientific Corp.

Tess Corporation

The Dental Advisor TPC

Tuttnauer USA Co., Ltd.

U. S. JACLEAN, Inc.

Ultradent Products, Inc.

Ultralight Optics

Valumax International

Vatech America

Video Dental Concepts

Viroxyn / Quadex Labs

Vistar Technologies LLC

VOCO America, Inc.

Water Pik, Inc.

Weave

Wells Fargo Practice Finance

WePayAnywhere

West Corporation

Whip Mix Corporation

White Towel Services

www.gadental.org

Y Yodle

Z Zimmer Dental

Zoll Medical Corporation

Zoll-Dental

*Exhibitor list as of the printing of this brochure.

PRE-REGISTRATION

- Pre-register to avoid waiting in line and to guarantee a seat in General Attendance courses.
- There are two ways to register:
 - 1) Register online at hinman.org.
- 2) Mail a registration form to:

The Thomas P. Hinman Dental Meeting

6840 Meadowridge Court

Alpharetta, Georgia 30005

• Registrations cannot be accepted by fax or phone.

Only one registration form is necessary for each office, including dentists, auxiliaries and family members. The registration form can be copied to accommodate additional registrants. Hinman accepts Visa, MasterCard, American Express or a check for either pre-registration or on-site registration.

Attendees whose pre-registration forms are postmarked or received online by **Thursday**, **February 18**, **2016** will receive their registration badges in the mail. Registrants should bring all of these materials to the meeting. Those individuals who register after February 18 must pick up their materials on-site.

- <u>General Attendance</u> tickets will be in pre-registration packets for those who have pre-registered. A limited number of tickets should also be available at the door of the lecture room until approximately 10 minutes after the class begins.
- <u>Registered Attendance</u> tickets will be in registration packets for those who have pre-registered or can be purchased from Ticket Sales in the Registration area.

ON-SITE REGISTRATION HOURS

(Location: GWCC Main Entrance)

 Wednesday, March 16
 1 - 5 p.m.

 Thursday, March 17
 7:30 a.m. - 5 p.m.

 Friday, March 18
 7:30 a.m. - 5 p.m.

 Saturday, March 19
 7:30 a.m. - 2 p.m.

Programs and *The Hinman Exhibitor* will be available at these locations:

- Georgia World Congress Center (GWCC)
- 1) Main entrance
- 2) Building A, Level 4 entrance
- 3) Building B, Level 4
- Omni Hotel at CNN Center
- 1) North Tower, M2 Level
- 2) North Tower, M4 Level

CHILDREN

Children (under the age of 12) and Youth (ages 12 – 20):

- •Must register to attend the meeting
- € an visit the exhibit hall
- ♠r e not permitted in lectures

Strollers are not allowed in the exhibit hall.

REGISTRATION FEES	On or before 2/18	After 2/18
Dentists* (includes ADA life)	\$170	\$225
Military Dentists	\$170	\$170
Retired Dentists**	\$0	\$0
Retired Dentists*** (earn CE)	\$50	\$50
Residents & Dental Students (no CE)	\$0	\$0
Dental Assistants	\$65	\$75
Dental Hygienists	\$65	\$75
Dental Office Staff	\$65	\$75
Laboratory Technicians	\$65	\$75
Auxiliary Students (no CE)	\$0	\$0
Spouses/Children/Youth (no CE)	\$0	\$0
Non-Dental Healthcare Professional***	* \$100	\$100
Guests (on-site only, no CE)	_	\$75

^{**}Dentists requesting the retired dentist category with a complimentary (\$0) registration fee should contact QMS to request a retired dentist form. QMS can be contacted by phone (866) 248-2883 or email hd@qmsreg.com. No CE credit is earned in this category.

DISCOUNT FEES for FIRST & SECOND YEAR DENTISTS

*Dentists who are in their first year of practice may attend the meeting for a fee of \$85 (\$115 after 2/18). Dentists in their second year of practice pay \$130 (\$170 after 2/18). A copy of an ADA membership card or other credentials with the year of dental school graduation must be submitted with the registration form for a reduced fee.

Disability-Related Accommodations

In compliance with the Americans with
Disabilities Act, The Thomas P. Hinman Dental Meeting
will make all reasonable efforts to accommodate
persons with disabilities at the Meeting.
Please submit your request no later than
February 18, 2016, to Jackie Sarvis at
jsarvis@hinman.org or 404-231-1663.

^{***}Retired dentists who need to earn CE hours should register in the retired dentist with CE category and pay the \$50 registration fee.
Individuals requesting the retired dentist with CE category should contact QMS to request a retired dentist form. QMS can be contacted by phone (866) 248-2883 or email hd@qmsreg.com.

^{****}Individuals registering in this category should contact QMS to request the appropriate non-dental healthcare professional form. QMS can be contacted by phone (866) 248-2883 or email hd@qmsreg.com.

CANCELLATION POLICY

Cancellation requests must be postmarked by Wednesday, March 16, 2016. No refunds will be made for cancellations requested after registration opens on the first day of the meeting, which is Thursday, March 17, 2016.

In order for the refund request to be considered, the information must be in writing and include the attendee's name and address, the original registration badge and any course tickets. All requests must be postmarked by Wednesday, March 16, 2016 and mailed to:

The Thomas P. Hinman Dental Meeting 6840 Meadowridge Court Alpharetta, Georgia 30005

TICKET RETURN

For attendees unable to attend registered courses or special events, tickets may be resold to the Ticket Sales counter located in the registration area prior to the event and only if the course or special event is sold out.

GUEST POLICY

All guests must pay a \$75 registration fee, complete a guest registration form and may register on-site only. Guests do not have to be accompanied by a registered attendee. Registering enables guests to visit the exhibit hall and to buy tickets for courses or special events. Guests do not receive continuing education credits.

The Thomas P. Hinman Dental Meeting has carefully selected all lecturers, exhibits and exhibitors to present at the 2016 Hinman Dental Meeting. The contents of any particular program, lecture, exhibit or handout are the responsibility of the respective lecturer or exhibitor presenting such material. The Hinman Dental Society does not endorse or approve any materials so presented.

ACCREDITATION & CONTINUING EDUCATION CREDIT

The Hinman Dental Meeting utilizes a computerized accreditation process. Attendees who register for courses will receive a ticket listing the course and speaker for each class. Hinman provides one hour of credit for each hour of lecture, unless otherwise indicated under the course description.

Computerized continuing education certificates can be printed at one of two locations during the meeting:

- 1) Exhibit Hall, Cyber Café: THU 11 5, FRI 9 6, SAT 9 3
- 2) Registration Hall: SAT 1 5:30 only

Download the Hinman App to record CE and e-mail certificates to print at home.



Academy of General Dentistry

Approval does not imply acceptance by a state or provincial board of dentistry or AGD endorsement.

In order to meet the AGD deadline for CE submission, AGD members should process their CE no later than **April 22**, **2016**.

HANDOUTS & REGISTRATION CONFIRMATIONS

In an effort to be more environmentally friendly, we will not print handouts for the meeting. In advance of the meeting, we will provide course materials to access online which can be downloaded and printed. We will make all handout information available for all courses for which we receive materials from the speaker.

Registration confirmations will be sent in advance. Included with the information will be a user name and password for accessing specific handout materials and final course room locations. Please review this handout information in advance of the meeting and print, if needed. Handouts will be available **March 7 through May 6**. Plan ahead, print the handouts and get the most out of the courses!

ACCOMMODATIONS & TRAVEL INFORMATION

The designated hotel service for the 2016 Thomas P. Hinman Dental Meeting is **Eventsphere**. No other housing organization has been authorized to represent Hinman for the 2016 Meeting. Specially discounted room rates have been secured in numerous hotels. Representatives from **Eventsphere** are ready to assist you with special requests relating to hotel rooms, multiple room blocks, suites, meeting space and food and beverage requirements.

Patronage of the Hinman hotel program is appreciated. Booking your reservations through the Hinman hotel service benefits all Hinman participants and provides the lowest hotel rates possible.

Select one of the following methods to make your hotel room reservations:

- 1) Call Eventsphere at (800) 243-1581.
- eventsphere everters
- 2) Book room requests online at *hinman.org*.
- Confirmations of hotel room selections are given instantaneously.
- 3) Email hinman@eventsphere.com.

To avoid duplications in the booking process, please select only one of the above-recommended methods.

HOTEL RATES

HOTELS	SINGLE/DOUBLE V	/ALU	E +
Aloft Atlanta Downtown	\$169		_
Atlanta Marriott Marquis	\$199		=
Courtyard Atlanta Downtown	\$184	S	=
Doubletree by Hilton Downtown	\$185	SES	= 7
Embassy Suites Atlanta at Centennial I	Park \$234	AC	ÿ
Glenn Hotel	\$244	h	
Hampton Inn & Suites Atlanta Downton	wn \$174		=
Hilton Atlanta	\$170	빝	=
Hilton Garden Inn Atlanta Downtown	\$203	\leq	ÿ
Holiday Inn Downtown Atlanta Centenn	ial Park \$167	FARY	=
Holiday Inn Express & Suites Atlanta Dov	vntown \$156	F	=
Hotel Indigo	\$199		=
Hyatt Regency Atlanta	\$196		=
Omni Hotel at CNN Center	\$215	Ĭ Ĭ	ÿ
The Ritz-Carlton Atlanta	\$223	2	=
The Ritz-Carlton Buckhead (not on map)	\$220	_	
Sheraton Atlanta Hotel	\$178		=
Westin Peachtree Plaza	\$189		= 7

- + Complimentary Internet access is offered only to Hinman attendees and exhibitors who book in the Hinman block.
- Hinman shuttle system provided.

Within walking distance of the GWCC and Omni Hotel (3 blocks or less)

In addition, **Eventsphere** can also assist with making car rental reservations. Discounted car rental rates are available for Hinman attendees. When speaking to an Eventsphere agent, please reference the **AVIS Discount #D256914** or **Enterprise, Alamo and National Discount #XZL0302** to receive lower rates.

For airline reservations, Delta Air Lines is pleased to offer special discounted airfares for Hinman attendees. To take advantage of the special rates, call Delta Meeting Network® Reservations at (800) 328-1111, Monday – Friday, 7:30 a.m. – 7:30 p.m. (Central Standard Time) and refer to **File Meeting Code NMLXH.** Travel agents also may use this code when booking your reservation.

READY TO HEAD TO THE AIRPORT? NEED A PLACE TO STORE YOUR BAGS?

Save time on your last day and enjoy the meeting to its fullest. Store your luggage at the GWCC, Building A, Level 300, across from A314.

TRANSPORTATION & PARKING

Hinman Shuttle

A complimentary shuttle bus system is available for Hinman attendees between select downtown hotels and the GWCC. See the list of participating hotels to the left. The shuttle schedule will be available online approximately two weeks prior to the meeting and will be posted in each participating hotel lobby and available to view on the Hinman App.

MARTA (Rapid Rail System)



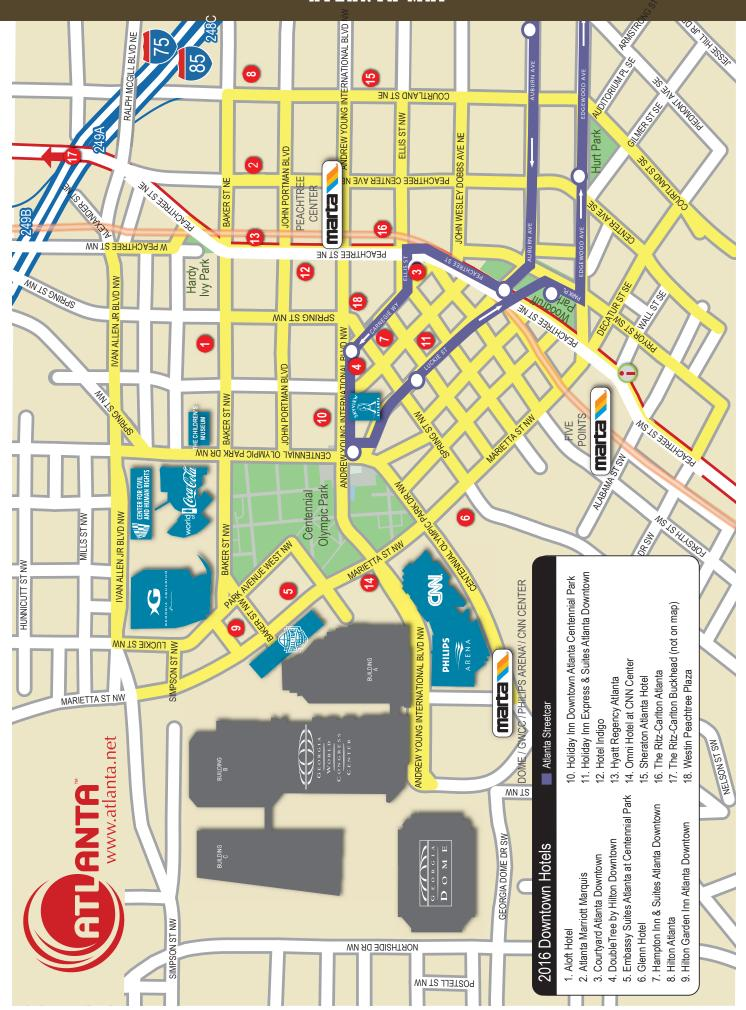
Call (404) 848-4711 or visit www.itsmarta.com for details on schedules and route information for MARTA, the Metropolitan Atlanta Rapid Transit Authority. Ride MARTA directly into the Omni/Georgia Dome/GWCC Station on the East/West line from numerous locations in the city, including the airport. Daily parking is available at most MARTA stations. See next page for MARTA stops to plan your trip.

GWCC Parking Lots

\$10 per day for parking (Blue, Red, Yellow and Magnum Lots) \$3 per hour for parking (Gold Lot and Marietta Deck)

These parking lots, located around the GWCC, are indicated on the map below. Order your parking in advance online and ensure you have the space you need. Please visit www.gwcc.com/directions to reserve a parking space.





Note: If you are planning to attend one or more Concurrent Meetings or Alumni Receptions, please indicate the event on the enclosed registration form or as part of the online registration process. This information will be forwarded to the appropriate contact to assist in planning for the event. Final times and locations will be posted at hinman.org/SpecialEvents and printed in the on-site program.

Case Western Reserve University – School of Dental Medicine Event Fr450

Alumni Reception
Friday, March 18, 5 – 7 p.m. | Omni Hotel
Sara Fields | dentalalumni@case.edu | 216-368-3924

Emory Dental Alumni Association Event Fr451

Reception and Awards Presentation
Friday, March 18, 5:30 – 7:30 p.m. | Ruth's Chris Ballroom
Ruthy Cunningham | rrcunni@emory.edu | 404-727-5913
There is a fee to attend this event. Please contact 404-727-0462 for payment details.

Dental College of Georgia at Augusta University Event Fr452

Alumni Association Reception

Friday, March 18, 5 – 7 p.m. | Taco Mac, 100 Techwood Drive

Callie Cosper | ccosper@gru.edu | 706-667-4894

Louisiana State University Health Sciences Center – School of Dentistry Event Fr453

Alumni Reception
Friday, March 18, 5 – 7 p.m. | Omni Hotel
JoAnne Courville | icourv@lsuhsc.edu | 504-941-8120

University of Alabama Birmingham – School of Dentistry Event Fr454

Dean's Reception
Friday, March 18, 5 – 7 p.m. | Omni Hotel
Abby Vinson | abbyv@uab.edu | 205-934-3575

University of Florida – College of Dentistry Event Fr455

Gator Dentist Reception

Friday, March 18, 5 – 7 p.m. | Omni Hotel

Beth Thornton | mthornton@dental.ufl.edu | 352-273-5780

University of Kentucky – College of Dentistry Event Fr456

Alumni Reception
Friday, March 18, 5:30 – 7 p.m. | Omni Hotel
Sue McConnell | smmcco2@email.uky.edu | 859-323-6676

University of Louisville – School of Dentistry Event Fr457

Alumni and Friends Reception
Friday, March 18, 5:30 – 7 p.m. | Omni Hotel
Laura Brock | laura.clinton@louisville.edu | 502-852-1017

University of North Carolina – School of Dentistry Event Fr458

Alumni Reception
Friday, March 18, 6 – 7:30 p.m. | Omni Hotel
Nicole Quallen | quallen@unc.edu | 919-537-3257

University of Tennessee Health Science Center – College of Dentistry Event Fr459

Alumni and Friends Reception
Friday, March 18, 5:30 – 6:45 p.m. | Omni Hotel
Chandra Tuggle | ctuggle@uthsc.org | 901-448-5042

CONCURRENT MEETINGS

American College of Dentists / International College of Dentists / Pierre Fauchard Academy Event Sa470

Joint breakfast hosted by the International College of Dentists Saturday, March 19, 7 – 8:30 a.m. | Omni Hotel Dr. Roy McDonald | info@drroymcdonald.com | 770-667-6453 By Invitation Only

Georgia Academy of Dental Practice Event Sa471

Executive Board and Officers
Saturday, March 19, 8:30 – 10:30 a.m. | Omni Hotel
Dr. Jay Harrington | jfhdds@windstream.net | 478-456-5900

Georgia Society of Periodontists Event Fr472

Luncheon Meeting

Friday, March 18, 12 – 1:30 p.m. | McCormick & Schmick's Seafood & Steaks

Rachel Mountain | rachel@jlh-consulting.com | 404-299-7700

Register online at hinman.org

le 2016 Thomas P. Hinman Dental Meeting

REGISTRATION FORM FOR ALL REGISTRANTS

Only one form is necessary for each office and it can be photocopied to accommodate additional registrants in your office. Be sure to fill out the front and back of this form. Please use a ballpoint pen.

REGISTRATION CATEGORIES

After 2/18

\$75 \$75 \$75 \$75

\$0

\$0 \$0

\$0

\$0

CT	
ONTA	
CEC	
OFF	

Name	Category	On or Before 2/18	After 2/18	Category	On or Before 2/18
	(A) Dentist	\$170	\$225	(E) Dentist Spouse	80
Practice Name	(1) Dentist in 1st	\$85	\$115	(F) Assistant	\$65
Mailian Addrass	year of practice			(G) Hygienist	\$65
Main & Addicas	(2) Dentist in 2nd	\$130	\$170	(H) Office Staff	\$65
City State Zip Code	year of practice			(I) Lab Technician	\$65
	(3) Hinman Dental	\$0	\$0	(J) Student Assistant 🕲	0\$
Business Phone ()	Society Member			(K) Student Hygienist 🖎	0\$
	(4) Hinman Spouse	\$0	\$0	(L) Student Lab Tech	0\$
E-mail	(A4) Military Dentist	\$170	\$170	(M) Auxiliary Spouse	\$0
Chook hore if volumill aive achibitore accord to volume mail address	(B) Retired Dentist	0\$	\$0	(N) Youth (ages 12–20)	\$0
Lech iere II you wiii give eaiibitois access to your e-iiaii addiess	(B1) Retired Dentist needing CE	ng CE \$50	\$20	(R) Non-Dental Healthcare	are \$100
Card Holder's Billing Address 🔲 Same as Above	(C) Resident	\$0	\$0	Professional	
	(D) Dental Student	\$0	\$0	(T) Children (ages 0–11)	0\$ (
□ Other				(W) Non-ADA Dentist	\$170
City State Zip Code	Please se	e page 82 for all	registration c	Please see page 82 for all registration category restrictions and requirements.	I requirements.
Students-please indicate School & Program	PRACTICE SPECIALTY (for dentists only)	ECIALTY (for	r dentists only	(
	1. General Practitioner		5. Oral Surgery	9. Prosthodontic	9. Prosthodontics
	3. Oral Medicine	7. Ped	7. Pediatric Dentistry		graphy
Expected Graduation Date	4. Oral Pathology	8. Peri	8. Periodontics		

2 METHOD OF PAYMENT

Checks: Checks must be made payable to the Thomas P. Hinman Dental Meeting.

Exp. Date	ed Name
Exp. Da	Printed Name
Credit Card #	Signature

American Express

■ MasterCard

□ Visa

Check Enclosed

Mail registration forms to The Thomas P. Hinman Dental Meeting, 6840 Meadowridge Court, Alpharetta, GA 30005.

Faxed forms will not be accepted. Guests can register on-site only. The guest registration fee is \$75. No CE is earned in the guest category.

REGISTRATION FORM, CONTINUED

6 TOTAL FEES

4 REGISTRATION 5 COURSES & SPECIAL EVENTS

3 NAME FOR BADGE

A.						
Last Name	First Name	Category Fee \$	Course # Fee \$	\$ Course #	# Fee \$	
Practice Specialty (dentists only) # Code (1-11)	# \	AGD #	Course # Fee \$	\$ Course #	# Fee \$	
Please indicate your gender to help us evaluate our marketing initiatives.	eting initiatives. 🗖 Male	☐ Female	Course # Fee \$	\$ Course #	# Fee \$	Sub Total Fee \$
First-Time Attendee 🔲 Yes 🔲 No Last Hinmal	Last Hinman Attended	Are you planning to attend the keynote session (Event Th401) TYes	eynote session (E	event Th401)	□Yes □No	
œi						
Last Name	First Name	Category Fee \$	Course # Fee	\$ Course #	; # Fee \$	
Practice Specialty (dentists only) # Code (1-11)		AGD #	Course # Fee	\$ Course #	# Fee \$	
Please indicate your gender to help us evaluate our marketing initiatives.	eting initiatives. 🗖 Male	☐ Female	Course # Fee \$	\$ Course #	.# Fee \$	Sub Total Fee \$
First-Time Attendee 🔲 Yes 🔲 No Last Hinmal	Last Hinman Attended	Are you planning to attend the keynote session (Event Th401) TYes	eynote session (E	event Th401)	□Yes □No	
ú						
Last Name	First Name	Category Fee \$	Course # Fee	\$ Course #	# Fee \$	
Practice Specialty (dentists only) # Code (1-11)	#1	AGD #	Course # Fee 9	\$ Course #	# Fee \$	
Please indicate your gender to help us evaluate our marketing initiatives.	eting initiatives. 🗖 Male	☐ Female	Course # Fee \$	\$ Course #	# Fee \$	Sub Total Fee \$
First-Time Attendee 🔲 Yes 🔲 No Last Hinmal	Last Hinman Attended	Are you planning to attend the keynote session (Event Th401)	eynote session (E	event Th401)	□Yes □No	
	7	Total Fees (Including all registration courses and special event fees)	gistration cour	ses and spe	cial event fees)	49

Add \$

📗 Register by 2/18/2016 and save \$200 off one of the complete recordings packages from Playback Hinman. See ad on page 3 for more information.

New Total \$

Can I register over the Internet?

Yes, visit hinman.org to register online.

May I fax my registration form?

No, registration forms will not be accepted via fax.

Registration forms must be mailed to: The Thomas P. Hinman Dental Meeting 6840 Meadowridge Court Alpharetta, Georgia 30005

or register online at hinman.org.

How do I make a change on my registration form after mailing it in?

Call QMS, the Hinman registration service, at 866-248-2883.

What if I have not received my registration packet, my badge was not included or my name was misspelled?

Call QMS, the Hinman registration service, at 866-248-2883.

What is the guest policy?

Anyone who is not included in the registration categories listed on page 82 is considered a guest. Each guest must pay a \$75 registration fee, complete a guest registration form and can register on site only. The guest does not have to be accompanied by a registered attendee.

Registering enables guests to visit the exhibit hall and buy tickets for courses or special events. Guests do not receive continuing education credits.

What is the cancellation policy?

Cancellations must be postmarked by Wednesday, March 16, 2016, and must be submitted in writing. In order for your refund request to be considered, you must include the attendee's name and address in writing, the original registration badge and any course tickets. No refunds will be made for cancellations requested after registration opens on the first day of the meeting, Thursday, March 17, 2016. Please see page 83 for more information.

Does Hinman provide a Mother's Room?

Yes, please visit room A306 of the Georgia World Congress Center to access a private room for nursing mothers.

What is the difference between Registered and General courses?

A fee is charged for Registered Attendance courses. General Attendance courses are free of charge with ticketed, priority seating offered to those who pre-register. It is strongly recommended that you register in advance for General Attendance courses.

Where is the Hinman Dental Meeting held?

Georgia World Congress Center 285 Andrew Young International Blvd., N.W. Atlanta, Georgia 30313-1591

Which are the closest hotels?

See the map on page 85 to find the location of various hotels. Remember to look for participating downtown hotels that are on the Hinman shuttle route.

Where can I find Hinman shuttle information?

To find out which hotels are located on the shuttle route, see page 84 of this book and look for the symbol. Specific shuttle schedules will be printed in the on-site Hinman Program and will be posted in each participating hotel lobby. The routes will also be available online at *hinman.org* two weeks prior to the meeting.

How do I make hotel, airline and rental car reservations?

Visit hinman.org for rates and travel discounts.

Which MARTA stop do I use to get to the GWCC?

Dome/GWCC on the East/West line. Call MARTA at 404-848-5000 or visit *itsmarta.com* for detailed schedules. See page 84 for details.

How can I obtain CE certificates?

See page 83.

What are the future dates of the Hinman Meeting?

March 23 - 25, 2017

March 22 – 24, 2018

March 21 - 23, 2019

2016 PRE-REGISTRATION INFORMATION



The Thomas P. Hinman Dental Meeting 33 Lenox Pointe NE Atlanta, Georgia 30324-3172

